

# OFFICIAL GAME INFORMATION

Lincoln Saltdogs (30-29, 4th South) vs T-Bones (39-21, 2nd South)

LHP Joe Bircher (0-0, 1.42) at LHP Jayson Aguino (0-0, 20.25) 7/24/18 — T-Bones Stadium, Kansas City, Kansas 7:05 pm

Series: Games 1 of 3

On air at T-&Bones MixLR Channel

AA SOUTH STANDINGS											
Team	W	L	GB	Last Game							
Sioux City	44	15	-	W 1-6 CLE							
T-Bones	39	21	5	W 4-0 TEX							
Wichita	38	23	6.5	W 0-2 CLE							
Lincoln	30	29	13.5	W 2-3 SC							
Cleburne	20	40	24	L 1-6 @ SC							
Texas	17	43	27	L 4-0 @KC							
		Sizzle	facts								
Streak: W2		Last 5: 4	l-1	Last 10: 6-4							
Home: 15-10		Away: 2	4-11	LIN: 6-0							
South: 28-15		North: 1	1-6	Month: 13-7							
Runs/Rank		HR/ Rar	<u>ık</u>	OBP/ Rank							
349/ 2 <sup>nd</sup>		46/6th		.371/ 2nd							
AVG/ Rank		ERROR	<u>S/</u>	OPS/Rank							
.297 / 2nd		53/T 9th		.806/ 1st							
WHIP/Rank		ERA/Ra	nk	Strike Outs/Rank							
1.28/ 1st		3.90/4tl	ı	460 / 5th							

	TBONES LEAGUE LOERS
AVG	Todd Cunningham (.388) 1st
	Dylan Tice (.345) 5th
R	Dylan Tice (47) 5th
	Keith Curcio (38) T 11th
HR	Keith Curcio (7) T 8th
	Adrien Nieto (4) T 11th
2B	Dylan Tice (16) T 4th
	Todd Cunningham (15) T 5th
H	Dylan Tice (80) T 5th
	Nick Perio Jr. (70) T 12th
RBI	Keith Curcio (32) T 17th
	Todd Cunningham (30) T 19th
ERA	Hunter Adkins (3.24) T 8th
SO	Tommy Collier (79) 1st
	Last Five

Day	Opp	Result/Notes
7/22	TEX	W 4-0 Hunter Adkins goes 7 in KC win
7/21	TEX	W 1-0 KC wins longest home game
7/20	TEX	L 11-9 Texas outduels KC in a shootout
7/18	@CLE	W 8-3 T-Bones win 4 straight
7/17	@CLE	W 11-7 KC defeats Cleburne on the road

By the Numbers										
Day7-2	Night31-19									
Series13-4-1	Sweeps5-0									
Series Open10-9	Series Middle14-8									
Series Finale13-6	Rubber Match2-0									
Last At-Bat 7-10	Walk-Off2-3									
Comeback8-2	Extra Innings3-3									
Doubleheader 2-0	Score First23-6									
Allow First Run13-15	1-Run Game9-9									
2-Run Game6-5	3-Run Game6-3									
4+Run Game18-6	More hits32-9									
Fewer hits5-10	Same hits2-2									
Scoring 0-310-10	Scoring 4-613-8									
Scoring 7+16-3	Allow 0-326-5									
Allow 4-611-6	Allow 7+2-10									

#### Last Night

The T-Bones shut out the Airhogs 4-0 on Sunday to take two of three games from Texas. Hunter Adkins was outstanding for KC getting the win working seven scoreless frames while Adrian Nieto drove in a pair of runs in the win.

#### **Today**

The T-Bones will host division bunk mates the Lincoln Saltdogs in the first of a three-game series. Veteran lefty Joe Bircher (0-0, 1.42) will make his second start for the "salties" after coming over from Sioux Falls, while new lefty Jayson Aquino will make his second start of the season for the local nine.

#### Vs. Lincoln

The two clubs have played six times already and KC holds the 6-0 advantage. All time in the American Association the T-Bones hold a 41-36 record in the series.

Tale of the Tape

	Taic of the Tape	
Offense	<u>T-Bones</u>	<u>Saltdogs</u>
Avg	.297 (2 <sup>nd</sup> )	.273 (6th)
Runs	349 (2nd )	309 (5th )
HR	46 ( 6th )	65 ( 1st )
SB	68 ( 4th )	21 (12 <sup>th</sup> )
BB	225 (3rd)	235 (2nd)
Pitching		
ERA	3.90 (T 4th)	5.20 (10th)
SO	460 (5 <sup>th</sup> )	431(7th)
BB	201 (6th)	220 (4th)
S	21 (2nd t)	13( 6th )
Defense		
E	53 (10th)	54 ( 9th)

#### Up next

The T-Bones will close out the home stand with the Chicago Dogs making their maiden voyage to T-Bones Stadium this Friday, Saturday and Sunday.

#### Extra Bases

The T-Bones club leads the circuit with 122 doubles. The T-Bones have 16 triples and 46 homers. The American Association record for doubles is 250 set by Amarillo in 2011. The T-Bones franchise record for two baggers is 212 set in back to back seasons in 2007 and 2008. The current pace of 122 would set a new record for the franchise. The series features the two clubs with the two highest totals of extra bae hits. KC has 184 while Lincoln has 176.

#### **Roster Moves**

IF Taylor Featherston has had his contract purchased by the Cincinnati Reds and becomes the seventh T-Bone to have his contract purchased. The team has inked IF Alay Rafael Lago to a contract. Lago is a native of Cuba and comes to KC out of the Atlanta Braves organization. Both press releases are in todays notes.

#### Follow us on Social Media!











	NEXT FIVE										
7/25	LIN	RHP Michael Tamburino (4-4, 3.72) at RHP Barrett Astin (6-3, 6.54)	7:05 pm								
7/26	LIN	RHP Kyle Kinman (4-2, 4.18) at TBA	7:05 pm								
7/28	CHI	TBA at TBA	7:05 pm								
7/29	СНІ	TBA at TBA	7:05 pm								
7/30	СНІ	TBA at TBA	1:05 pm								



Dave above 500

# **Steak Bites**

#### Let's Play 18

With the current record of 39-21 are a season high 18 games above .500 and also is the highest number of games above .500 the club has been as members of the American Association. The T-Bones are ahead of last year's pace by five games. In 2017 after 60 games KC sat at 34-26. Joe Calfapietra arrived on the scene last season and during his tenure the T-Bones have been above .500 for 145 days including the last 83 days of the 2017 season. Last season the team was 15 games above .500 August 13<sup>th</sup> the highest of the season.

1 eai	Days above .500	
2018	61	From May 25 <sup>th</sup> on.
2017	83	From June 14 <sup>th</sup> the rest of the way in 17
2016	3	The T-Bones were 7-7 on June 1st on 2016 the latest the club was at .500 in 2016.
2015	2	In 2015, the club reached the .500 mark on the second to the last day of the season on September 6th
2014	1	In 2014 the club was 30-30 on July 18th and never reached .500 again
2013	1	1-1 to start 2013 the last point the team was at. 500 that season
2012	66	The team was at or above .500 for 66 games from June 22nd until the end of the season.

#### On the air

Dan Vaughan returns for his second season as the "voice of the T-Bones". Vaughan spent the previous four years with the Gary SouthShore RailCats and is the Australian summer voice of the Perth Heat of the Australian Baseball League during the USA winters. The game audio can be heard on <a href="mailto:tbonesbaseball.com">tbonesbaseball.com</a> and on the <a href="mailto:tbonesbaseball.com">T-Bones MixLR Channel</a> and the MixLR app. The pregame begins at 6:40 with "The Top Step with Manager Joe Calfapietra." <a href="mailto:AmericanAssociationBaseballTV.com">AmericanAssociationBaseballTV.com</a> carries the video stream of all home games. The full pregame show can be heard online on the radio side with Lilly Stewart providing the news and scores around the American Association and Jackson Mealman brings fans the Dugout Report and the post-game segments from the field and clubhouse. On the road Vaughan is a one man band with the audio stream heard on <a href="mailto:AmericanAssociationBaseballTV.com">AmericanAssociationBaseballTV.com</a> in addition to flagship home on <a href="mailto:T-Bones MixLR Channel">T-Bones MixLR Channel</a>.

#### **HOT T-BONES**

#### At the plate

- -Todd Cunningham is 13-for-his last 34.
- -Colin Walsh has scored 9 run his last seven games
- -Noah Perio has 10 RBI in his first 12 games for KC.
- -Mason Davis has scored 12 runs in 14 games and became the second T-Bones to hit two home runs in a game Tuesday night.

#### On the hill

- -Tommy Collier had 18 K's in his last 15 innings
- -Marcus Crescentini has 8 K's in his first 6.2 IP
- -Hunter Adkins has won his last three starts.
- KC has 19 out of 60 starts out in the rotation falling into the quality category of six innings of three earned runs or less.

#### The Last Time...for the T-Bones

The T-Bones scored 10 runs in a game

The T-Bones recorded 15 hits in a game

The T-Bones shut out their opponent

The T-Bones won with a walk-off The T-Bones swept a series

The T-Bones won five games in a row

A T-Bones player had four hits in a game

A T-Bones player had five hits in a game

A T-Bones player had five plus RBIs in a game

A T-Bones player hit at least two HRs in a game

A T-Bones player hit a grand slam

A T-Bones pitcher threw a complete game (9 IP)

A T-Bones pitcher struck out at least 10 batters

A T-Bones pitcher threw a no-hitter

June 29, 2018 July 9, 2018 June 26, 2018

August 12, 2017

July 16-18, 2018

June 18- June 29, 2018

July 7, 2018 at Texas

August 1, 2017 @ Cleburne

June 26, 2018 Lincoln

**July 18, 2018** @ Cleburne

June 27, 2017 at Lincoln

August 12, 2016

July 16, 2018

July 5, 2018

@CLE (L 14-13)

@LIN (16 H,913-2 W)

Lincoln (7-0 W)

vs. Salina (5-4) in 11

at Cleburne 3-0

9 games

Mason Davis 4-for-5

Cedric Hunter (5)

Nick Torres (5)

Mason Davis (2)

Kyle Petty

Jared Messer

**Tommy Collier (10 strikeouts)** 

Combined in 7 innings (1-0 @TEX)

# On This Date...

July 25, 2012

### T-Bones run out of run support in loss to Saints

The T-Bones kept pace with St. Paul early, scoring four runs over the first two innings, but could not muster any offense past that point as the Saints won 5-4 on Wednesday night at CommunityAmerica Ballpark.

Neither team had trouble stringing hits together early in the game. Both Kansas City and St. Paul scored two runs in the first inning. The Saints surged to a 2-0 advantage with an RBI double by Ole Sheldon and an RBI ground out by Jose Hernandez, but the T-Bones tied the game in the bottom of the first when singles by Lee Cruz and Trevor Coleman each scored a runner.

After the Saints scored a run in the top of the second, Kansas City took its lone lead in the bottom of the inning, 4-3, when Cruz hit a two-run single. The lead did not last. The Saints tied it up in the third when Adam Frost walked, stole second, advanced to third on a wild pitch and scored on a ground out.

T-Bones starter Shaun Garceau (6-2) gave up five runs on six hits, walking three and striking out four. After allowing four runs in the first three innings, he held St. Paul scoreless for the next three innings, but then gave up the eventual winning run in the seventh on a single by Sheldon.

"These guys are a pretty good fastball hitting team, so if you can't get strikes on the outer third of the plate, they're going to beat you," T-Bones manager Kenny Hook said. "We didn't attack when we needed to attack, and maybe threw too many breaking balls to some of the guys who can't really hurt you. Then, we got beat by some of their better hitters."



# Kansas City T-Bones Release

Media Relations Department T-Bones Stadium 1800 Village West Parkway Kansas City, KS 66111

Phone: 817.739.3693

Website: www.tbonesbaseball.com

Direct: 817.739.3693

July 24, 2018

#### FOR IMMEDIATE RELEASE

## **Reds Purchase Contract of T-Bones Taylor Featherston**

**KANSAS CITY, Kan.** – The Kansas City T-Bones announced today the Cincinnati Reds have purchased the contract of infielder **Taylor Featherston**. He is the fifth T-Bone player in July and the seventh this season to be sold to an MLB organization.

**Taylor Featherston** hit .202 in 25 games with five home runs and 15 RBIs while holding down the short stop position for KC. Featherston is currently on a six-game hitting streak and has driven in at least one run in five of his last six games. Featherston came to Kansas City after playing in 55 games this season for AAA Rochester in the Minnesota Twins organization in the International League. Featherston hit four home runs and knocked in 21 RBIs with the Redwings, hitting .167 before his release on June 18. He signed a minor league contract with the Twins in December of 2017.

Featherston graduated from James E. Taylor High School in Katy, Texas. He attended Texas Christian University (TCU) where he played college baseball for the Horned Frogs baseball team. The Colorado Rockies selected Featherston in the fifth round of the 2011 MLB Draft; he spent four years in their organization, reaching AA. In 2014, he played for the Tulsa Drillers of the Class AA Texas League where he hit .260 with 16 home runs, and 57 RBIs for the Drillers.

The Chicago Cubs selected Featherston from the Rockies in the 2014 Rule 5 Draft and then traded him to the Angels for cash considerations. Featherston competed for a role with the Angels as a utility infielder in spring training and made the club out of spring training, earning a spot on the opening day roster for the "halos". He made his major league debut on April 12 and would go on to hit .162 during the 2015 season, receiving 154 at bats in 101 games played.

During the 2015-16 offseason, the Angels designated Featherston for assignment. The Philadelphia Phillies acquired Featherston from the Angels for a player to be named later or cash considerations. He began the 2016 season with the Lehigh Valley IronPigs of the Class AAA International League. The Phillies promoted Featherston to the major leagues on July 25 where he would play in 19 games going 3-for-26 with an RBI with the big club. Philadelphia designated Featherston for assignment on September 10.

Featherston began the 2017 season with AAA Lehigh Valley in the International League, but on June 9 the Phillies traded Featherston to the Tampa Bay Rays for cash considerations. He would split time with the Rays and at AAA Durham. With Tampa Featherston hit .179 in 17 games with two homers and six RBIs, and while at Durham, he would hit .200 in 31 games with four home runs and 15 RBIs. Overall in his MLB career, Featherston played 137 games with four home runs and a .160 batting average.

Featherston is the 37th Kansas City player and the seventh this season to have his contract purchased while with the T-Bones. In May, the Washington Nationals purchased the contract of outfielder **Adam Brett Walker**, and the New York Mets purchased the contract of right-handed pitcher **Cody Martin.** On July 3, the Cubs purchased the contract of left-handed T-Bones pitcher **James Buckelew**. On July 7, the Cincinnati Reds purchased the contract of left-handed pitcher **Carlos Diaz**. On July 13, the Seattle Mariners purchased the contract of left-handed pitcher **Joe Filomeno**, and on July 17 the Texas Rangers picked up OF/IF **Nick Torres**.

The T-Bones have consistently held the second-place spot in the American Association and currently have a 39-21 record and a .650 winning percentage. The T-Bones continue their nine-game home stand Tuesday night at 7:05pm at T-Bones Stadium, beginning a three-game series with the Lincoln Saltdogs. Catch all the action on <u>T-Bones MixLR Channel</u>, 107.9 inside the park and via video stream on <u>AmericanAssociationBaseballTV.com.</u>

Season, group, mini-plans and nightly party suites are on sale now and can be purchased by visiting the Box Office at T-Bones Stadium. Call the Box Office at 913-328-5618 or purchase and print at <a href="https://www.tbonesbaseball.com">www.tbonesbaseball.com</a>. Box office hours are 10:00 am to 4:00 pm Monday – Friday and 10:00 am to 2:00 pm Saturday. For additional information or interview requests, members of the media may contact the T-Bones Media Relations Department at (817) 739-3693. Stay tuned to <a href="https://www.tbonesbaseball.com">www.tbonesbaseball.com</a>, and the T-Bones Facebook and Twitter pages for updates throughout the season.

--T-Bones--



# Kansas City T-Bones Release

Media Relations Department T-Bones Stadium 1800 Village West Parkway Kansas City, KS 66111

Phone: 817.739.3693

Website: www.tbonesbaseball.com

July 24, 2018

# **T-Bones Add Cuba Native Lago**

**KANSAS CITY, Kan.** – The Kansas City T-Bones announced today that the club has signed 27-year-old Alay Lago for the 2018 season.

The Cuba native began his baseball career in 2010 playing in the Cuban National Series League for the Metropolitanos. In his first year with the club, he hit .146 with seven RBIs and one homerun in 48 games. In his 2nd year with the club, he improved on his rookie year numbers posting a .158 batting average in 37 games.

In 2012, Lago moved on to Industriales of the Cuban National Series League. While with the Industriales, his batting average improved to .220. He had two RBIs and eight runs in 50 games. Lago did not play in the 2013 season but joined Artemisa of the Cuban National Series LEague for the 2014-15 season. While with Artemisa, Lago hit .253 with 10 RBI's and two stolen bases in 35 games. He played 16 games at 2nd base, 11 games at 3rd base and seven at shortstop, with a few games in the outfield as well for the Cuban club.

In 2016 he moved on to AAA Veracruz in the Mexican League where he hit .255 with eight RBIs and a homerun in 24 games. In 2017 Lago was picked up by the Atlanta Braves organization. He started with A+ Florida in the Florida State League. While with the Fire Frogs, Lago played in 113 games, batting .303, with 46 RBI, six home runs, and six stolen bases.

Lago played the first 80 games of 2018 with the AA Mississippi Braves in the Southern League. With the Braves, he batted .247 with 25 RBIs, five stolen base, and two home-runs.

The T-Bones return home tonight to take on the Lincoln Saltdogs in the first game of a three-game series. The T-Bones are 39-21 on the year with a .650 winning percentage.

For additional information or interview requests, members of the media may contact the T-Bones Media Relations Department at (817) 739-3693. Stay tuned to www.tbonesbaseball.com and the T-Bones' Facebook and Twitter pages for updates throughout the season.

-- T-Bones--

.

### MEET THE T-BONES STARTING PITCHER

# Tonight's starter #14 LHP Jayson Aquino



On July 19, 2018, the Kansas City T-Bones announced the club had signed left-handed pitcher Jayson Aquino for the 2018 season.

The 25-year-old Aquino was born in San Pedro de Macoris, Dominican Republic. He signed with the Colorado Rockies as an international free agent on July 2, 2009. In 2010, at 17 years old, he began his professional career with the Dominican Summer League Rockies, going 4-3 in 12 starts, with a 1.02 ERA and 59 strikeouts in 612/3 innings. He also played the 2011 season with the DSL Rockies, and pitched to an 8–2 record and 1.30 ERA with 80 strikeouts in 892/3 innings. In 2012, Aquino pitched for both the DSL Rockies and the Rookie Grand Junction Rockies with a combined record of 10–1, a 1.66 ERA, and 110 strikeouts in 1081/3 innings.

In 2013, Aquino was promoted to the Short-Season A Tri-City Dust Devils and later the Class-A Asheville Tourists. He went 0–10 in 87 innings over 14 starts, with a 4.34 ERA with 73 strikeouts. He was added to the Rockies' 40-man roster on November 20, 2013. In 2014, Aquino played with the Advanced-A Modesto Nuts and the Double-A Tulsa Drillers, posting a combined 5–10 record, a 5.13 ERA, and 83 strikeouts in 107 innings pitched.

He was designated for assignment by the Rockies on January 30, 2015 and traded to the Toronto Blue Jays on February 4, 2015. The Blue Jays optioned Aquino to the Double-A New Hampshire Fisher Cats on March 8, 2015. On May 10, he was traded to the Pittsburgh Pirates, who traded him to the Cleveland Indians on July 29, 2015.

Aquino was claimed off waivers from the Indians by the St. Louis Cardinals on December 9, 2015. He was traded to the Baltimore Orioles on April 7, 2016, where pitched for the Bowie Baysox of the Class-AA Eastern League and was an Eastern League Mid-Season All-Star before he was promoted to the major leagues on July 4, 2016. He debuted that day, pitching two-thirds of an inning unscathed against the Los Angeles Dodgers, retiring both batters he faced: Chase Utley and Corey Seager.

Aquino made his first career start in the majors on April 22, 2017 for the Baltimore Orioles against the Boston Red Sox at Oriole Park at Camden Yards. He went six innings, giving up just two runs on six hits and three walks, while striking out two batters. Aquino earned the victory in a 4-2 Orioles win, the first of his Major League career.

In the majors, he pitched in a total of seven games, with a 1-2 record with 16 strikeouts over 152/3 innings. He elected free agency on November 6, 2017 and signed a new minor league contract with Baltimore on December 22. In 2018, he pitched in 572/3 innings over 12 games, with a 4-6 record, 40 strikeouts and a 5.15 ERA. Aquino was released on June 19, 2018.

#### PITCHING GAME LOG

DATE TEAM OPP RESULT W L GS CG SHO SV IP H R ER BB SO BF OOBP OSLG OAVG ERA 07/20/18 @KAN TEX L 9-11 0 0 0 0 0 1.1 3 3 3 0 2 7 .428 .857 .428 20.25

#### PITCHING TOTALS

SEASON	TEAM	W-L	G	GS	CG	SHO	sv	IP	H	R	ER	BB	so	BF	OOBP	OSLG	OAVG	ERA
AA Reg Season 2018	Kansas City T-Bones	0-0	1	0	0	0	0	1.1	3	3	3	0	2	7	.429	.857	.429	20.25
Totals		0-0	1	0	0	0	0	1.1	3	3	3	0	2	7	.429	.857	.429	20.25

# AQUINO CAREER

Year	Age	AgeDif	Tm	Lg	Lev	Aff	w	L	W-L%	ERA	RA9	G	GS	GF	CG	SHO	sv	IP	Н	R	ER	HR	вв	IBB	so	НВР	вк	WP	BF	WHIP	Н9	HR9	BB9	SO9	SO/W
<u>2010</u>	17	-1.9	Rockies	DOSL	FRk	COL	4	3	.571	1.02	1.46	12	12	0	2	2	0	61.2	35	10	7	0	9	0	59	6	0	5	235	0.714	5.1	0.0	1.3	8.6	6.56
<u>2011</u>	18	-0.9	Rockies	DOSL	FRk	COL	8	2	.800	1.30	2.11	14	14	0	3	1	0	89.2	55	21	13	1	22	1	80	5	0	7	346	0.859	5.5	0.1	2.2	8.0	3.64
<u>2012</u>	19		2 Teams	2 Lgs	FRk-Rk	COL	10	1	.909	1.66	2.08	16	16	0	2	0	0	108.1	77	25	20	3	20	0	110	5	2	2	249	0.895	6.4	0.2	1.7	9.1	5.50
2012	19	-2.5	Grand Junction	PION	Rk	COL	4	0	1.000	1.87	2.70	7	7	0	0	0	0	43.1	32	13	9	2	11	0	36	3	1	0	174	0.992	6.6	0.4	2.3	7.5	3.27
2012	19	0.2	Rockies	DOSL	FRk	COL	6	1	.857	1.52	1.66	9	9	0	2	0	0	65.0	45	12	11	1	9	0	74	2	1	2	249	0.831	6.2	0.1	1.2	10.2	8.22
2013	20		2 Teams	2 Lgs	A-A-	COL	0	10	.000	4.34	4.97	15	14	0	0	0	0	87.0	87	48	42	5	26	0	73	5	1	2	93	1.299	9.0	0.5	2.7	7.6	2.81
2013	20	-1.7	Asheville	SALL	A	COL	0	9	.000	4.78	5.63	11	10	0	0	0	0	64.0	66	40	34	4	21	0	57	4	1	2	272	1.359	9.3	0.6	3.0	8.0	2.71
2013	20	-1.4	<u>Tri-City</u>	NORW	Α-	COL	0	1	.000	3.13	3.13	4	4	0	0	0	0	23.0	21	8	8	1	5	0	16	1	0	0	93	1.130	8.2	0.4	2.0	6.3	3.20
2014	21		2 Teams	2 Lgs	A+-AA	COL	5	10	.333	5.13	5.89	18	18	0	1	0	0	107.0	122	70	61	7	38	1	83	12	3	12	423	1.495	10.3	0.6	3.2	7.0	2.18
2014	21	-3.4	<u>Tulsa</u>	<u>TL</u>	AA	COL	0	0		3.00	3.00	2	2	0	0	0	0	12.0	9	4	4	0	8	1	9	0	1	3	52	1.417	6.8	0.0	6.0	6.8	1.13
2014	21	-2.1	Modesto	CALL	A+	COL	5	10	.333	5.40	6.25	16	16	0	1	0	0	95.0	113	66	57	7	30	0	74	12	2	9	423	1.505	10.7	0.7	2.8	7.0	2.47
2014	21	-2.0	Salt River	<u>AZFL</u>	Fal		2	0	1.000	3.38	3.38	4	4	0	0	0	0	16.0	16	6	6	1	4	0	13	1	1	0	67	1.250	9.0	0.6	2.3	7.3	3.25
<u>2015</u>	22		3 Teams	2 Lgs	A+	TOR-PIT	5	11	.313	3.28	3.80	24	24	0	0	0	0	137.1	135	58	50	8	30	0	86	5	4	6	441	1.201	8.8	0.5	2.0	5.6	2.87
<u>2015</u>	22	-0.9	Lynchburg	CARL	A+	CLE	1	3	.250	2.45	2.45	6	6	0	0	0	0	33.0	31	9	9	1	5	0	20	0	0	1	131	1.091	8.5	0.3	1.4	5.5	4.00
<u>2015</u>	22	-1.0	Dunedin	<u>FLOR</u>	A+	TOR	2	2	.500	2.81	3.51	5	5	0	0	0	0	25.2	27	10	8	2	6	0	16	0	0	0	106	1.286	9.5	0.7	2.1	5.6	2.67
<u>2015</u>	22	-1.0	Bradenton	<u>FLOR</u>	A+	PIT	2	6	.250	3.78	4.46	13	13	0	0	0	0	78.2	77	39	33	5	19	0	50	5	4	5	335	1.220	8.8	0.6	2.2	5.7	2.63
<u>2016</u>	23		2 Teams	2 Lgs	AA-AAA	BAL	7	10	.412	3.72	4.07	25	19	1	1	1	0	128.1	142	58	53	7	36	0	89	5	2	6	501	1.387	10.0	0.5	2.5	6.2	2.47
<u>2016</u>	23	-5.6	BAL	<u>AL</u>	MLB	BAL	0	0		0.00	0.00	3	0	2	0	0	0	2.1	1	0	0	0	0	0	3	0	0	0	8	0.429	3.9	0.0	0.0	11.6	
<u>2016</u>	23	-3.7	<u>Norfolk</u>	<u>IL</u>	AAA	BAL	2	0	1.000	2.08	2.08	5	0	0	0	0	0	13.0	12	3	3	0	3	0	12	0	0	0	51	1.154	8.3	0.0	2.1	8.3	4.00
<u>2016</u>	23	-1.5	<u>Bowie</u>	<u>EL</u>	AA	BAL	5	10	.333	3.90	4.29	20	19	1	1	1	0	115.1	130	55	50	7	33	0	77	5	2	6	501	1.413	10.1	0.5	2.6	6.0	2.33
<u>2016-17</u>	23	-5.5	Toros	DOWL	FgW		0	1	.000	2.57	7.71	12	0	1	0	0	0	7.0	7	6	2	0	5	0	3	0	0	0	36	1.714	9.0	0.0	6.4	3.9	0.60
<u>2017</u>	24	-4.6	BAL	<u>AL</u>	MLB	BAL	1	2	.333	7.43	8.10	4	2	1	0	0	0	13.1	15	12	11	4	6	0	13	0	0	1	62	1.575	10.1	2.7	4.1	8.8	2.17
<u>2017</u>	24	-2.4	Norfolk	<u>IL</u>	AAA	BAL	3	10	.231	4.24	4.94	21	21	0	0	0	0	114.2	125	63	54	11	41	0	89	5	1	6	505	1.448	9.8	0.9	3.2	7.0	2.17
<u>2017-18</u>	24	-4.8	<u>Toros</u>	DOWL	FgW		1	1	.500	9.00	10.29	11	0	2	0	0	0	7.0	11	8	7	1	4	0	6	0	0	0	35	2.143	14.1	1.3	5.1	7.7	1.50
<u>2018</u>	25		2 Teams	2 Lgs	AA-AAA	BAL	4	6	.400	5.15	5.77	12	12	0	0	0	0	57.2	63	37	33	1	26	0	40	4	0	0	86	1.543	9.8	0.2	4.1	6.2	1.54
<u>2018</u>	25	-1.3	<u>Norfolk</u>	<u>IL</u>	AAA	BAL	1	2	.333	4.26	5.21	4	4	0	0	0	0	19.0	17	11	9	0	12	0	13	1	0	0	86	1.526	8.1	0.0	5.7	6.2	1.08
<u>2018</u>	25	0.6	<u>Bowie</u>	<u>EL</u>	AA	BAL	3	4	.429	5.59	6.05	8	8	0	0	0	0	38.2	46	26	24	1	14	0	27	3	0	0	173	1.552	10.7	0.2	3.3	6.3	1.93
2018	25	-1.7	Kansas City	<u>AA</u>	Ind		0	0		20.25	20.25	1	0	0	0	0	0	1.1	3	3	3	1	0	0	2	0	0	0	7	2.250	20.3	6.8	0.0	13.5	
MLB (2 s	easons	s)			MLB		1	2	.333	6.32	6.89	7	2	3	0	0	0	15.2	16	12	11	4	6	0	16	0	0	1	70	1.404	9.2	2.3	3.4	9.2	2.67
Minors (9	seaso	ons)			Minors		46	63	.422	3.36	3.94	157	150	1	9	4	0	891.2	841	390	333	43	248	2	709	52	13	46	3732	1.221	8.5	0.4	2.5	7.2	2.86
Foreign (	2 seas	ons)			Foreign		1	2	.333	5.79	9.00	23	0	3	0	0	0	14.0	18	14	9	1	9	0	9	0	0	0	71	1.929	11.6	0.6	5.8	5.8	1.00
Other (2	season	ns)			Other		2	0	1.000	4.67	4.67	5	4	0	0	0	0	17.1	19	9	9	2	4	0	15	1	1	0	74	1.327	9.9	1.0	2.1	7.8	3.75
All Levels	s (9 Sea	asons)					50	67	.427	3.47	4.07	192	156	7	9	4	0	938.2	894	425	362	50	267	2	749	53	14	47	3947	1.237	8.6	0.5	2.6	7.2	2.81
AAA (3 s	easons	5)			Minors		6	12	.333	4.05	4.73	30	25	0	0	0	0	146.2	154	77	66	11	56	0	114	6	1	6	642	1.432	9.5	0.7	3.4	7.0	2.04
AA (3 sea	asons)				Minors		8	14	.364	4.23	4.61	30	29	1	1	1	0	166.0	185	85	78	8	55	1	113	8	3	9	726	1.446	10.0	0.4	3.0	6.1	2.05
A+ (2 sea	isons)				Minors		10	21	.323	4.14	4.80	40	40	0	1	0	0	232.1	248	124	107	15	60	0	160	17	6	15	995	1.326	9.6	0.6	2.3	6.2	2.67
FRk (3 se	asons)	)			Minors		18	6	.750	1.29	1.79	35	35	0	7	3	0	216.1	135	43	31	2	40	1	213	13	1	14	830	0.809	5.6	0.1	1.7	8.9	5.33

#### **PITCHING / CATCHER EXTRAS**

T-BONES STAFF	W-L	ERA	ER	IP
Starters	26-13	4.33	157	326.0
Relievers	13-8	3.08	61	178.2

Catchers Box					
Player	cs	SB	ATT	PCT	РВ
Nieto	15	30	45	.33%	4
Pennell	7	15	22	.32%	2
Others					
Total	22	45	67	.33%	6

# **MEET THE T-BONES HITTERS**

#### 9 Todd Cunningham




**Todd Cunningham** brings some major league experience to Kansas City with 67 big league games under his belt since 2013. The Alabama native most recently spent time with the Indianapolis Indians and the Charlotte Knights playing nine games a piece in 2018 before working his way to Kansas City. In those 18 games Cunningham had 3 RBI's and hit .163. Cunningham started his career with the Atlanta Braves organization playing for the Rome Braves. In his rookie year he played in 65 games with 20 RBIs and hit .260.

In 2011 Cunningham hit four homeruns while batting a .257 with 20 RBIs in 87 games for the Lynchburg Hillcats of the Carolina League. In 2012 he hit .309 in 120 games with 51 RBIs and three home runs in AA Southern League. Cunningham saw his first major league action in 2013 playing in eight games for the Atlanta Braves while batting .250. Cunningham would play 39 games for the Atlanta Braves again in 2015 before playing 20 games with the Los Angeles Angels of Anaheim in 2016. In 2017 he split time with AAA Memphis Redbirds and AAA Oklahoma City

Dodgers. Cunningham had 31 RBIs, hit a .284 and had four home runs.

#### **#7 Keith Curcio**



Keith Curcio is an outfielder and 2<sup>nd</sup> baseman drafted in the 6<sup>th</sup> round out of Florida Southern College by the Atlanta Braves in the 2014 MLB June amateur draft. In 2017 Curcio played in 120 games at AA Mississippi for Atlanta, hitting .219 with 4 homeruns and 21 RBI.Curcio began his career with Rome in the South Atlantic League with the Braves organization in 2014. In 2015 Curcio began the year with Rome playing in 32 games and hitting a career high .342. Curcio finished out the year playing 101 games for the Carolina Braves hitting .241 with 4 homeruns and 38 RBI. In 2016 Curcio played 124 games for Carolina, this time hitting .271 with 3 homeruns and 54 RBI. Curcio hails from Sarasota Florida. At Florida Southern College, Curcio averaged .315 with 19 RBI in 39 games.

#### **#4 Mason Davis**



Mason Davis comes to Kansas City from Jacksonville in the Southern League, where the native of Georgia native hit .193 in 37 games for the Jumbo Shrimp. He appeared in 20 games at shortstop, nine at second base and in another five at third base. Davis also added another game at left field. Davis had a short three game stint with the Jupiter Hammerheads where he averaged .167 in 2018 before playing for Jacksonville.

Davis was originally drafted by the Miami Marlins in the 19<sup>th</sup> round in the 2014 June draft out of The Citadel. He spent four seasons in their system reaching the AA level.

In 2017, Davis saw time in two different leagues for Miami. He played in 31 games in the South Atlantic League at Greensboro and hit .248 with two homeruns and 15 RBIs. At A+ Jupiter in the Florida State League, Davis played in 46 games, hitting .255 with seven stolen bases and seven RBIs.

Davis again split time in 2016. Battling injuries, he played in 11 games for Greensboro, hitting .246 and seeing action in another 4 games at Marlins, hitting .375. In 2015 Davis played all 86 games for Greensboro, hitting .255

with career high six homeruns and 29 RBIs along with 19 stolen bases. In his first season with the Marlins organization, Davis split time between Batavia in the New york-Pennsylvania League, hitting .319 in 56 games and seven games at Southern Atlantic League Greensboro. He hit .259 with 3 RBIs during his stay in North Carolina. Davis was born in Conyers, Georgia and attended Reden High School before playing four seasons at The Citadel. In his senior season he batted .310 while stealing 27 bases. He left The Citadel as one of the best 2nd basemen in school history.

#### **#13 Dexter Kjerstad**



**Dexter Kjerstad** returns in 2018 after playing the last part of the 2017 season. In 17 games he hit .379 but also was placed on the disabled list for part of his time with the club. He was 25-for-66 with six RBI. Kjerstad was signed originally by the Kansas City T-Bones on Thursday, August 10, 2017. Kjerstad was drafted by the Cincinnati Reds in the 50th round of the 2010 MLB draft out of the University of Louisiana - Lafayette. The Amarillo, Texas native previously spent time with four different organizations. His first stint was in 2014 with the Lexington Legends, a Class A affiliate of the Kansas City Royals, in the South Atlantic League. While with the Legends, Kjerstad appeared in 80 games with 276 at bats. The outfielder maintained a .275 batting average and brought in 33 RBIs off of 76 hits. Following the 2014 season, Kjerstad remained in the Royals organization, but moved to Delaware to play with the Wilmington Blue Rocks in the Carolina League for the 2015 season. Kjerstad hit .247 and had 39 hits with 15 RBIs in his 51 appearances with the Blue Rocks. In 2016, Kjerstad was traded to the Miami Marlins organization and played with the Jupiter Hammerheads in the Florida State League. Kjerstad brought in 55 RBIs off of 105 hits with 15 home runs during the 2016 season. Following a successful stint in Jupiter, Kjerstad would spend time with three different teams in 2017. He remained with the Hammerheads for the beginning of the 2017 season where he


batted .213 and brought in 20 RBIs on 49 hits. Kjerstad was then moved to AAA Miami affiliate, New Orleans, where he made just six at bats in three appearances with the Baby Cakes before his move to the American Association.

#### **#8 Tucker Pennell**



The T-Bones welcome back Texan **Tucker Pennell** behind the plate this season, Pennell was inked just prior to game time on August 25th on the road in Gary, Indiana last season and would have a key double to spark the offensive attack in his first at bat in an 8-0 win over the RailCats. He finished the seasons on a hot streak including a game tying home run against St. Paul on September 4th in Kansas City. He would finish 5-for-13 in the last four game series with the Saints with three RBI and a double. Over all in 10 games Pennell went 11-for-28 with three RBI and a .393 average. Pennell spent 18 games over two seasons with the San Diego Padres organization after signing as anon-drafted free agent in 2016. A native of Georgetown, Texas he was a teammate of Jackson Lowery at the University of Arkansas.

#### **#12 Adrian Nieto**



Adrian Nieto, born in Havana, Cuba and raised in Florida, comes to the T-Bones following a 2017 season where he played 68 games between AA Pensacola and AAA Louisville in the Cincinnati Reds organization. In 41 games at AA, he hit three home runs and drove in 15 runs, hitting at a .250 clip. At AAA Louisville, Nieto played in 27 games and batted .204 with six RBIs. Nieto was selected in the fifth round of the 2008 Major League Draft out of American Heritage High School in Plantation, Florida by the Washington Nationals. He would see limited action following the draft, playing in eight games going 5-for-23 with the Gulf Coast Rookie League Nationals. In 2009 in 42 games in the GCL, Nieto hit .228 with 17 RBIs and then would make the jump to low A full season Hagerstown in the South Atlantic League in 2010. With the Suns he hit .195 with two homers and 14 RBIs. In 2011 Nieto made three stops in the Washington system, starting the season at short season Auburn in the New York-Penn League where played in 30 games, hitting .302 with four home runs and 22 RBIs. He would see action in two games that July in the high A Carolina League with Potomac, going 1-for-5 and then finishing the season at Hagerstown where he hit .255 in 27 games with three home runs and 12 RBIs. Nieto returned to the South Atlantic League in 2012 and

hit .257 in 70 games with Hagerstown, including six long balls and 39 RBIs. In a short rehab stint, he played in eight GCL games during July of the 2012 season. His final season with the Nationals organization, Nieto played in a career high 110 games at high A Carolina with Potomac, hitting .285 with a career high 11 home runs and another career high 53 RBIs. He would throw out 33% of runners behind the plate defensively during the season. Nieto added another 13 games in the Arizona Fall League to his resume in 2013, hitting .271 (13-for-48) with six RBIs. The Chicago White Sox selected Nieto in the 2013 Rule 5 draft as the third pick overall, and he would spend the entire 2014 season with the "big club," serving as the backup to Tyler Flowers. For the season, Nieto hit .236 with two home runs and seven RBIs and was the primary catcher for former T-Bones "ace" Scott Carroll. Nieto was also part of history in 2014 when the White Sox used four Cuban players in the same lineup on multiple occasions. Nieto joined Jose Abreu, Alexei Ramirez and Dayan Viciedo in the lineup—something that no other team had done in 45 years. He would return to the minors in 2015, playing in 81 games at AA Birmingham, hitting .207 for the Barons in the Southern League. Nieto would be released by Chicago after the 2015 season and ink with the Miami Marlins organization. He spent 37 games at AAA New Orleans and hit .195 with a homer and 19 RBIs in 2016. Nieto has also played parts of two seasons of winter ball, hitting in 2014-2015 and 2017-2018 with Gigantes in the Dominican Republic. The Cincinnati Reds signed Nieto to a minor league deal on January 2<sup>nd</sup>, 2017 and released him following the 2017 season. In 2013 Nieto played for the Spanish National Team in the World Baseball Classic and was a teammate of former Cleburne and Joplin Manager Gabe Suarez. Throughout his career behind the plate, Nieto has thrown out 31% of runners attempting to steal (139 CS out of 445 SBA), and he is a career .244 hitter at the plate with 40 home runs and 248 RBIs in 625 games. Nieto closed out his high school career by leading his team the state championship, batting .372 with 16 doubles, five home runs and 38 RBIs..


#### #11 Noah Perio Jr.



Noah Perio Jr comes to Kansas City after a strong first half of the season with St. Paul. While with the Saints, Perio Jr batted .311, with 17 RBIs and 57 hits. Perio Jr. spent his time in the infield playing 19 games at second base, 15 games at shortstop, eight games at first base, and two games at third base for the Saints where he had 115 putouts, 93 assists, and 35 double plays turned. The California native was drafted in the 39th round in the 2009 June amatuer draft by the Florida Marlins. He spent the 2009 season playing for the Marlins in the Gulf Coast league where he hit .429 in four games with five RBIs and a stolen base. He moved on to the Jamestown Jammers in 2010, where he hit .258 in 59 games with 31 RBI's and seven stolen bases. Perio Jr. spent 2011 with Greensboro of the South Atlantic League. While with the Grasshoppers he hit .295 in 119 games with 6 home-runs and 52 RBI. The De La Salle graduate moved on in 2012 to Jupiter in the Florida State League. He hit .248 in 119 games for the Hammerheads, with 22 doubles and 40 RBI's. Perio Jr. split time in 2013 with the Jupiter Hammerheads and the Jacksonville Suns. While with the Hammerheads, Perio hit .241 in 43 games with 16 RBI and 6 stolen bases. He continued to have

success in AA Jacksonville where the left handed batter hit .232 in 57 games with 14 RBI and one homerun. Perio spent 2014 back with Jupiter in the Florida State league where he batted .241 in 96 games with 29 RBI and six stolen bases. Perio Jr. First experienced independent ball in 2015 when he joined the Sioux City roster. Perio hit .316 in 100 games with seven home-runs, 74 RBI and 18 stolen bases. Perio started 2016 with the Explorers playing in 35 games with a .338 average, 36 RBI's and three home-runs. He then moved on to Great Lakes in the Midland League. With the Loons, he batted .288 in 20 games before moving on to Tulsa in the Texas League. While with the Drillers, Perio hit .263 in seven games before finishing out the year with A+ Rancho Cucamongo in the California League. He batted .355 in 30 games for the Quakes adding 24 RBI's and six home-runs. Perio Jr. spent 2017 with AA San Antonio in the Texas League. He hit .281 in 112 games for the Missions while raking up 36 RBI's and four Homeruns.

#### **#17 Dylan Tice**



Dylan Tice comes to Kansas City following an All-Star season where he hit .327 for the Rockland Boulders of the CAN-AM League. Tice was tied for the team lead in batting average and would finish fifth overall in the circuit at the plate. He would add four home runs and 49 RBIs while scoring 72 runs. His 122 hits were good for fifth in the league, and he would lead the Boulders and the CAN-AM with 32 stolen bases. The Boulders traded Tice to Sugarland on February 26<sup>th</sup>.

Tice was drafted by the St. Louis Cardinals in the 36<sup>th</sup> round of the 2015 MLB Draft out of West Chester University of Pennsylvania. He would spend parts of two seasons with the Cardinals organization, reaching high A Palm Beach in the Florida State League in 2016. In 40 games he hit .288 with a homer and 18 RBIs in 2016. Tice spent eight games at low A Peoria in the Midwest League, hitting a home run and driving in six runs in 35 at bats, and he spent another 20 games at short season A State College in the New York-Penn League with two long balls, 10 RBIs and a .281 batting average. Tice spent 41 games following the 2015 draft with the Cardinals Gulf Coast League club. He

hit .280 with one home run and 22 RBIs in his rookie season.

#### #2 Colin Walsh



Colin Walsh comes to Kansas City from Sugarland in the Atlantic League, where the California native hit .281 in 43 games with one home run and 15 RBIs for the Skeeters.

Walsh was originally drafted by the St. Louis Cardinals in the 13<sup>th</sup> round in the 2010 June draft. He spent four seasons in their system reaching the AA level. In 2017, Walsh saw time with three different teams. He played in 68 games in the Southern League at Jackson hitting .273 with 11 home runs and 31 RBIs. At AAA Fresno in the Pacific Coast League, Walsh played in 22 games hitting .266 with three RBIs. He finished the year with Corpus Christi in the Texas League. With the Hooks, he played in 12 games, hitting .146 with one homerun and 4 RBI.Walsh reached the major leagues in 2016 where he played 38 games for the Milwaukee Brewers, hitting .085 with two RBI. He spent the remainder of the year with AAA Nashville of the Pacific Coast League. While with the Sounds, he hit .259 in 59 games, with four home runs and 26 RBIs. Walsh spent 2015 with Midland in the Texas League. He played in 134 games for the RockHounds with a .302 batting average, 13 home runs and 49 RBIs. In 2014, he played for three

different ball clubs. He spent the most time with AAA Sacramento in the Pacific Coast League, hitting .272 in 47 games for the River Cats, with two home runs and 18 RBIs. The T-Bones are 33-18 on the season, having won seven of their last ten games. They take on the St. Paul Saints tonight at 7:05 for the second game in a four game series.


# MEET THE T-BONES PITCHERS

#### #15 Adam Bleday



Left-handed pitcher Adam Bleday fThe 23-year-old Bleday was born in Titusville, Pennsylvania. He was drafted by the Houston Astros in the 27th round of the 2017 draft. Bleday began his professional career in 2017 with the Astros rookie league team Greenville of the Appalachian League. While with the Astros he went 1-1 in nine games, with a 3.03 ERA and 35 strikeouts in 292/3 innings. He finished out the year with A-Tri-City in the New-York Penn League. While with the ValleyCats he went 1-1 in four games, with a 4.11 ERA and 15 strikeouts in 15 ½ innings. Bleday made the next step up starting out 2018 with A Quad Cities in the Midwest League. While with the River Bandits, he went 2-2 in 11 games, with a 1.96 ERA and 37 strikeouts in 23 innings. Bleday continued to work his way up, next pitching seven games for A+ Buies Creek in the Carolina League. While with the Astros, he pitched in seven games with a 7.27 ERA and nine strikeouts in 8 ½ innings.

#### **#50 Marcus Cresentini**




Marcus Crescentini comes to Kansas City from A(Adv) Jupiter in the Florida State League. While with the Hammerheads, he appeared in two games working two innings of relief with a 4.50 ERA. The Florida native started 2018 with AA Jacksonville in the Southern League. With the Jumbo Shrimp, he appeared in 23 games, working 25.1 innings with a 3.91 ERA and 24 strikeouts. Crescentini began his professional career with the Los Angeles Dodgers organization in 2015. After being drafted in the 26th round, he would pitch 24 games in the Pioneer Rookie League, posting a 7.43 ERA in 26.2 innings with 42 strike outs. In 2016 he split time with 3 different organizations. Crescentini started the year playing for Great Lake in the Midwest League. With the Loons, he played in 16 games with an 0-2 record and a 7.71 ERA. After the Loons released him the Miami Marlins organization picked him up. Next he had a short four game stay with Batavia in the New York-Penn League. While with the Muckdogs, he pitched 4 innings with a 2.25 ERA. He finished out 2016 playing for A(full) Greensboro of the South Atlantic League. While with the Grasshoppers he pitched in 20 games, tossing 30.1 innings with a 2-3 record and a 1.48 ERA. He started 2017 with the Grasshoppers going 2-0 with a 1.03 ERA in 20 games. After his tenure in the South Atlantic League he moved on to A(Adv) Jupiter in the Florida State League. He pitched 16.1 innings in 13 games with a 2.20 ERA and 21 strikeouts for the Hammerheads.

#### #15 Joe Filomeno



#15 Joe Filomeno heads to Kansas City after being released by the Frisco RoughRiders. Filomeno went 0-1 with a 9.82 ERA in 7 innings with the AA Texas league team. He spent 2017 with the same ball club posting an 0-3 record with an 8.10 ERA in 29 games. In 2016, he played 30 games for the RoughRiders with a 2.20 ERA in 41 innings. Filomeno started 2016 with the A-Advanced High Desert Mavericks. While there he boasted a 0.57 ERA and a 1-0 record in 11 games. He played all of the 2015 season with the Hickory Crawdads of the South Atlantic League. He finished his time in Hickory with a 3-2 record while producing a 2.72 ERA in 56 ½ innings played. Filomeno was drafted by the Texas Rangers in the 2014 MLB draft. He played his rookie ball with the AZL Rangers going 2-0 in nine innings.

#### #36 Francisco Gracesqui




Francisco Gracesqui (Gru-zek-e) last pitched in 2015 with the New Jersey Jackals of the CAN-AM League for current T-Bones Manager Joe Calfapietra. With the Jackals, the New York City native appeared in 24 games, working 38.1 innings of relief with a 2.58 ERA with 46 strike outs. The lefty was part of a league-leading pitching staff that earned the lowest team ERA in the CAN-AM League and a part of a playoff club as well that season. Gracesqui began his professional career with the Toronto Blue Jays organization in 2012. After signing as a free agent, he would pitch in 22 games in the Gulf Coast Rookie League, posting a .288 ERA in 34.1 innings with 46 strike outs. In 2013 Gracesqui took the next step up the ladder to the rookie Appalachian League, tossing 22.1 innings with a 4-0 record and a 2.82 ERA. He would split time in 2014 with short season A Vancouver in the Northwest League and low A Lansing in the Midwest League. At Lansing he crafted a 2.11 ERA in 21.1 relief innings with 28 punch outs and a 1-2 record, and while at Vancouver, he did not allow an earned run in 14.1 innings, and he picked up a pair of wins to go 2-0. He would appear in two games for Lansing in 2015 and would not allow an earned run in two innings before he was released by Toronto.

#### #3 Kevin Hill




Kevin Hill comes to the T-Bones from AA Corpus Christi in the Texas League. With the Hooks, he appeared in 10 games working 18.1 innings with a 2-1 record and a 1.96 ERA. Hill began his professional career with the Houston Astros organization in 2016. After being drafted in the 25th round, he would pitch 13 games for the Tri-City ValleyCats, posting a 4.37 ERA in 35 innings with 22 strikeouts. In 2017, he split time between three different organizations. Hill started the year playing for Quad City in the Midwest League. With the River Bandits, he played 14 games with a 2-1 record and a 3.60 ERA. Hill moved on to A(adv) Buies Creek in the Carolina League where he played in 10 games pitching 34.1 innings of relief with 36 strikeouts. After his time with Buies Creek, he finished the year with AA Corpus Christi in the Southern League. The Oklahoma native played in two games for the Hooks with a 1-0 record and 0.00 ERA.Lee comes to Kansas City after spending the 2017 season with the Nationals in the Gulf Coast League. He played in three games and pitched 2.2 innings of relief. Lee began his professional career with the Washington Nationals organization in 2011. After being drafted in the 18th round, he would pitch ten games in the Gulf Coast League, posting a 4.05 ERA in 13 innings with 15 strikeouts. In 2012, the San Antonio native spent the season with A(Short) Auburn of the New York-Penn League. He pitched 13 games for the Doubledays with a 3-1 record and a 3.77 ERA. ERA and a 2-0 record. Lee spent 2016 in Harrisburg. This time, he pitched 45 games with a 3-1 record and a 4.32 ERA in 50 innings.

#### #36 Nick Lee



Nick Lee spent 2013 with A(Full) Hagerstown in the South Atlantic League. While with the Suns, he pitched 19 games, posting a 3.96 ERA in 91 innings with a 6-4 record. Lee split time between three different teams in 2014. He started the year with the Nationals of the Gulf Coast League. While there he pitched 8 innings with a 6.75 ERA. He then moved on to A(adv) Potomac of the Carolina League, pitching five games with a 10.05 ERA and an 0-2 record. He finished the season with A(Full) Hagerstown pitching 8.1 innings with a 7.56 ERA and a 1-0 record. Lee split time again in 2015 starting the season with Potomac in the Carolina League. He pitched 20 games, posting a 2.57 ERA in 28 innings with 28 strikeouts. Lee ended the season with AA Harrisburg in the Eastern League. He pitched 20 games posting a 3.75

#### #24 Jackson Lowery



Kansas City has added **RHP Jackson Lowery** to the roster on August 4<sup>th</sup>, while the team was on their longest road trip of the season. Lowery retired all four of his batters in his debut at Lincoln that night and would go on to have a 2-1 record with a 3.12 ERA in 17.1 relief innings. He did make one spot start for the club, while adding 25 strike outs.


Lowery is from Little Rock, Arkansas and pitched in college at the University of Arkansas in the SEC. Lowery signed a free agent contract with the Toronto Blue Jays after his senior season with the Razorbacks. In 2015, he made three stops in the Blue Jays system and spent last winter with the Canberra Cavalry of the Australian Baseball League. For his career the former Razorback is 6-4 with a 4.54 ERA in 85.1 innings.

## #47 Pasquale Mazzoccoli



**Pasquale Mazzoccoli** was the Pirates 35<sup>th</sup> round pick in 2016 out of Texas State University in San Marcos, Texas. He would join Bristol in the Appalachian League after the draft in 2016 pitching 26.2 innings with 21 strike outs. Last year Mazzoccoli began the season with five scoreless innings in the New York-Penn League at West Virginia before going 3-1 with West Virginia in the South Atlantic League in 25.2 relief innings. Combined on the season the Katy, Texas native would strike out 35 batters in 34.2 innings pitched.

### #35 Cody Winiarski



Cody Winiarski returns to the T-Bones where he was named the Reliever of the Year in the American Association in 2017. Winiarski earned Post Season All-Star honors by saving 21 games in 23 opportunities with a 5-1 record, striking out 66 in 52.1 innings with a 1.89 ERA for Kansas City. His 21 saves were the second most in the single season in T-Bones club history, just missing Kris Regas mark of 22 set in 2014.

Winiarski would walk just eight batters in 2017 with an 8:1 strike out to walk ratio. His 47 appearances were the second most games for a pitcher in T-Bones franchise history. Winiarski was also part of a record-setting staff for Kansas City. The T-Bones set the American Association single-season strike out mark as a staff at 897. On August 9th in Fargo, in the bottom of the ninth, Winiarski struck out the side to break the franchise mark single-season team strike out mark.

Winiarski, a former Chicago White Sox prospect, originally joined the T-Bones on January 13, 2017. The right-hander was selected in the 36th round by the Chicago White Sox in the 2011 draft out of the University of Virginia. A native of Wisconsin, he was drafted out of Union Grove High School by the Philadelphia Phillies in the 36th round but did not sign in 2007. As a Junior at the University of Virginia, he would post a 4.68 ERA, working 75 innings, with a 5-0 record in 17 games with 14 starts. Winiarski then went 6-4 in 77 innings as a senior with a 2.92 ERA in 13 starts, appearing 19 games total. Over his four-year college career, he struck out 200 in 267 innings. With the White Sox system, Winiarski reached AA Birmingham in 2015, and over parts of five seasons he would post a 4-7 record with a 4.00 ERA in 157.2 innings with 197 strike outs. His 2015 season was cut short in June because of an arm injury, and he did not return to the White Sox until late 2016. After Tommy John surgery in July of 2015, he returned for one game in 2016 with the rookie level White Sox of the AZL.

# Meet the "Man on the top step"



On November 30, 2016, **Joe Calfapietra** was named the T-Bones sixth manager in the club's history. Calfapietra (pronounced Cal-fa-pee-eh-tra), 47, brings an overall record of 905-783 into his second season in Kansas City and his 18th season as a manager, all at the independent level. Calfapietra guided Kansas City to the second best overall franchise record in the club's history (57-43) with the team finishing in a three-way tie for a post season spot for the league the wild card. The T-Bones did not advance due to a tie breaker but Calfapietra turned over the 2017 roster with only one hold over from the 2016 helping the club reached a franchise high of 84 days above .500 out of a 109 day season. Despite a 1-5 start to begin the season, his 2017 club reached .500 at 7-7 at Sioux Falls on June 2nd and stayed at or above for 93 days and 83 in a row. With the win on August 26th at Gary, Calfapietra won his 900th career game. He hit the 50-win mark August 23rd at home against Cleburne for the seventh straight season. Calfapietra spent 14 seasons as the manager of the New Jersey Jackals of the Can-Am League before taking over the dugout reigns of the T-Bones in 2017. While in New Jersey, only four of those 14 teams did not reach the postseason. The Jackals won the league championship in 2004, at the end of Calfapietra's second season in New Jersey, and then his teams reached the league championship series in five consecutive seasons, 2011-15. In 2016, the Jackals went 62-38, before losing in the first round of the Can-Am playoffs. The T-Bones and Calfapietra's Jackals faced each other seven times in interleague play since 2012, with New Jersey winning four of those games. Calfapietra started his coaching career in 1994 in this organization, when the T-Bones were in Duluth, Minn., and were known as the Dukes. In 2002, Calfapietra was the first-ever manager of the Gary

SouthShore RailCats, where he was the league manager of the year, before starting with New Jersey the following season. Calfapietra lives in Collegeville, Pa., with his wife and their two daughters, ages 17 and 11. Calfapietra is the T-Bones' sixth manager since the team moved from Duluth prior to the 2003 season and when he took over in 2017 he replaced John Massarelli, who went 139-160 in three seasons with Kansas City, including 42-58 in 2016.

#### Joe Calfapietra's Managerial Career

2000	_	Allentown	42	43	.494	No Postseason
2001		Allentown	43	47	.478	Postseason
2002	—	Gary	35	55	.389	No Postseason
2003	—	New Jersey	52	37	.584	Postseason
2004	_	New Jersey	54	39	.581	League Champions
2005	—	New Jersey	48	44	.522	No Postseason
2006	—	New Jersey	43	48	.473	No Postseason
2007	—	New Jersey	49	44	.527	Postseason
2008	—	New Jersey	43	51	.457	No Postseason
2009		New Jersey	55	39	.585	No Postseason
2010		New Jersey	42	50	.457	Postseason
2011		New Jersey	57	36	.613	Lost League Finals
2012		New Jersey	59	41	.590	Lost League Finals
2013		New Jersey	55	44	.556	Lost League Finals
2014		New Jersey	55	41	.573	Lost League Finals
2015		New Jersey	54	43	.557	Lost League Finals
2016		New Jersey	62	38	.620	Postseason
2017		Kansas City	57	43	.570	No Postseason lost tie breaker
Overa	ll —	18 seasons	905	<b>783</b>	.536	

#### Did you know?

T-Bones Manager Joe Calfapietra was the first manager of the Gary SouthShore RailCats in 2002, going 35-55, a feat that may seem not too monumental at first glance. Yet, when you consider the team played their entire schedule on the road due to construction delays with their home ballpark, the numbers are impressive. For his efforts, he was named Manager of the Year

# **T-BONES HIGHS & LOW**

Miscellaneous Season Highs and Lows Number of Days in 1<sup>st</sup> - 2 2<sup>nd</sup> - 59 3<sup>rd</sup> - 19 4<sup>th</sup> - 11 5<sup>th</sup> 1 6<sup>th</sup> Most Games Above .500: 18 (7/22) Most Games Below .500: 2 (5-20) Number of Days Above .500- 55 Below .500- 6 At .500: 1 Longest Winning Streak: 9 (6/18-6/29) Longest Winning Streak, Home: 7 (6/21-7/02) Longest Winning Streak, Road: 4 (5/20-5/27) Longest Losing Streak: 2 Longest Losing Streak, Home: 3 (7/12-7/14) Longest Losing Streak, Road: 2 (5/18-5/19) Longest Series Win Streak: 3 (4 x) (6/18-6/21-, 6/22-6/24,626-28, 7/02-7/11) Longest Series Win Streak, Home: 3 Longest Series Win Streak, Road: 3 (7/5 – 7/6) Longest Series Losing Streak 1 Longest Series Losing Streak, Home: 1 Longest Series Losing Streak, Road: 1 (5/18-20 @WIC) (6/29-7/02 @CLE) Largest Margin of Victory: 11 (6/3 WIC) Largest Margin of Defeat: 13 (7/03 SF) Largest Come-From-Behind Win: 5 (5/29 @SC, 5 run top 9th) Largest Come-From-Behind Loss: 6 (6/29 Monger walk off seals Cleburne Win) Longest Rain Delay: 1 hr 3 min L 8-6 Sioux City wins shootout **Most Errors Game Team:** 4 (5/18 @WIC Loss 8-2) (5/28 @SC Loss 7-6) Most Errors, One Game: 2 Walters (5/18 @WIC Loss 8-2) Edgerton (5/28@SC) Most DP Turned, Game: 3 Most DP Against, Game: 4 (7/10 @LIN) Miscellaneous Occurrences Back-to-Back Homers: Zach Walter and Cal Towey in the second off Mateo of SC 6/12/18 Back-to-Back Allowed: 0 Complete Game: 0 CG Against: 0 Shutout Wins: 4 (6/7 @TEX 8-0) (6/12 SIO 6-0) (6/26 LIN 7-0)(7/5 @TEX 1-0) (7/21 TEX 1-0) (7/22 TEX 4-0) Shutout losses: 1 (6/2 WIC 1-0) Complete Game Shutout:0 Complete Game Shutout against: 0 No-Hitter: 1 (7/5 @TEX) Multi-Homer Games: Zach Walters (2) 5/25 @CHI), Mason Davis (2) 7/17 @CLE Multi-Homer Games Against: 2 (5/29 CLE, Monger, Scott) Grand Slam: Grand Slam Allowed: 2 5/29 (Levi Scott) 5+ RBI Games: 1 Inside the Park HR: 0 Sellouts: 5/25 @ CHI

T-Bones Records						
Note	Rec.					
Commit 0 errors	19-9					
Commit 1 error	14-3					
Commit 2 errors	5-7					
Commit 3 errors	1-0					
Commit 4+ errors	0-2					
Walk 4 or more times	15-10					
Allow 4 or more walks	11-8					
Score in First Inning	11-7					
Opponent Scores in First	6-10					
Starting Right-hander	34-18					
Starting Lefthander	4-2					
Facing Right-handed Starter	33-15					
Facing Left-handed Starter	5-5					
_	23-3					
Leading after 6 innings	25-3 25-3					
Leading after 7 innings						
Leading after 8 innings	26-0					
Trailing after 6 innings	5-14					
Trailing after 7 innings	3-14					
Trailing after 8 innings	3-15					
Tied after 6 innings	2-2					
Tied after 7 innings	3-3					
Tied after 8 innings	<u>2-4</u>					
Starter leaves with lead	30-2					
Starter leaves trailing	6-17					
Starter leaves tied	6-3					
Opp. Starter leaves leading	5-14					
Opp. Starter leaves trailing	23-4					
Opp. Starter leaves tied	<u>5-4</u>					
T-Bones Starter more IP	22-8					
Opp. Starter more IP	10-11					
Starters Same IP	5-2					
Quality Start	22-4					
Opponent Quality Starts	10-8					
Both Quality Starts	6-3					
No HR	16-8					
1 HR	16-10					
2+ HR	5-2					
No HR Allowed	20-5					
1 HR Allowed	12-7					
2+ HR Allowed	<u>3-9</u>					
In May	8-5 17-9					
In June	-					
In July	13-7					
In August	0-0					
In September	0-0					
On Sunday	6-3					
On Monday	4-2					
On Tuesday	6-3					
On Wednesday	9-1					
On Thursday	5-2					
On Friday	5-5					
On Saturday	<u>4-5</u>					
White Sleeveless Pinstripe	0-1					
White jerseys	3-1					
Travel Greys	2-0					
Maroon BP tops	17-9					
Black BP tops	14-9					
Special Jerseys	0-1					
After Off Day	2-3					
•						

<u>Team Batting</u>					
Runs (Game) 13 (6/29 CLE)					
Runs (Inning) 9 (5/30 @SC)(6/8 @WIC)					
Hits (Game)19 (6/18 WIN)					
Hits (Inning)6 (5/30 @SC) (6/8 @WIC)					
Fewest Hits 3 (7/5 @TEX G2)					
Fewest Runs0 (6/01 WIC)					
HR's (Game)5(7/17 @CLE)					
HR's (Inn)2(5/18 @WIC)(7/17) @CLE)					
Extra Base Hits5 (5/30 @SC)					
Batters in Inn14 (6/8 @WIC)					
Walks9 (6/29 @CLE)					
Strikeouts (game)14 (5/18 @WIC) (6/8 @WIC)					
Stolen Bases (game) 4 (5/28 @SC) (7/20(					
Errors (game)4 (5/18 @WIC)(5/27 @SC)					

Records By Opponent						
vs. St. Paul vs. Sioux City vs. Chicago vs. Gary	1-3 4-4 3-0 2-1	1-3 2-2 2-1	2-2 3-0			
vs. Wichita vs. Fargo-Moorhead vs. Sioux Falls	4-5 1-2 2-1	1-2 2-1	3-3 1-2			
vs. Lincoln vs. Texas vs. Winnipeg	6-0 7-3 3-0	3-0 2-1	3-0 4-2 3-0			
vs. Cleburne Totals	6-2 39-21	3-0 16-10	5-2 23-11			

Team Pitching				
Runs (Game)14 (6/29 @CLE)				
Runs (Inning)7 (7/14 STP)				
Fewest Runs (Game)0 (6/6 @ TEX) (6/12 SIO)				
(6/26 LIN) (7/21 TEX) (7/22 TEX)				
Most Hits (Game)14 (6/29 @ CLE)				
Most Hits (Inning) 6 (6/29 @ LE)				
Fewest Hits (besides no hitter)3 (7/21				
TEX)				
HR's (Game)4 (6/29 @CLE)				
HR's (Inning)2 (6/29 @CLE)				
Batters in an Inning12 (7/14 STP)				
Walks10 (6/29)				
@CLE)(7/14 STP)				
Strikeouts (9 in)10 (6/6 @TEX) (6/30 @				
CLE) (7/15 LIN)				
Strikeouts extra in				

# **Attendance/Times**

SB Against...... 2(5/28 @SC)

Largest Home Crowd 6,180 (6/24 CLE)
Smallest Home Crowd2,109 (7/02 SF)
Largest Road Crowd 6306 (5/25 @CHI)
Smallest Road Crowd 592 (5/29 @SC)
Avg. Time of Game3:00
Longest Home Game (Innings) 11( 7/21 TEX)
Long 9 Inn Home Game (Time) 4:16
` '
Long Xtra Inn Game (Time) 3:34 (6/24 CLE)
Shortest Home Game 2:24
Shortest Home Game (Weather)
Longest 9 Inning Road Game 3:17 (7/7 @TEX))
Longest Xtra Inning Home Game (Innings) (11)
Longest Xtra Inning Road Game (Innings) (14)
Longest Xtra Inning Home (Time)3:32 (6/24 CLE)
Longest Xtra Inning Road (Time) 4:05 (6/29 @CLE)
Shortest 9 Inning Road Game2:35
Shortest 7 Inning Home Game
Shortest 7 Inning Road Game 1:51
Rainouts6/7 @ Texas
Delays1:03
•
Longest Delay1:03
Suspended Games
T-Bones EjectionsNick Torres 5/24 GAR, Cal Towey

5/28 @SC, 6/9 @WIC, Adrian Nieto 6/16 @F&M,

Walters 7/7 @TEX, Irvine 7/17 @CLE

# **T-Bones Schedule**

Date	Time	Opponent	Score	Winning Pitcher	Losing Pitcher	Saves	Att	Record	Streak	+/1 .500)
5/18	3:16	@WIC	8-2	Banwart (1-0)	<b>Paula</b> (0-1)		4272	0-1	-1	-1
5/19	2:35	@WIC	5-2	Harman (1-0)	Adkins (0-1)		2144	0-2	-2	-2
5/20	2:41	@WIC	3-1	Gracesqui (1-0)	Tillman (0-1)	Winiarski (1)	1392	1-2	+1	-1
5/22	4:08	GAR	6-2	Mckenzie (1-0)	Collier (0-1)		5029	1-3	-1	-2
5/23	3:101	GAR	5-3	Astin (1-0)	Quintana (0-1)	Winiarski (2)	2860	2-3	+1	-1
5/24	3:48	GAR	5-3	Adkins (1-1)	Gunn (1-1)	Winiarski (3)	4,232	3-3	+2	0
5/25	2:54	@CHI	8-4	Mazzoccolli (1-0)	Downing (0-1)		6,317	4-3	+3	+1
5/26	2:58	@CHI	4-2	Astin (2-0)	Turnbull (1-1)	Diaz (1)	NA	5-3	+4	+2
5/27	3:22	@CHI	8-6	Collier (1-1)	Moeller (0-1)	Gracesqui(1)	2,862	6-3	+5	+3
5/28	3:46	@SC	<b>7-6</b> (10)	Schuster (1-0)	<b>Diaz</b> (0-1)		2,225	6-4	-1	+2
5/29	2:51	@SC	7-6	Mazzoccolli (2-0)	Fallwell (1-1)	Gracequi (2)	591	7-4	+1	+3
5/30	3:09	@SC	10-2	Paula (1-1)	Markel (0-1)		895	8-4	+2	+4
5/31	2:44	@SC	5-4	Flores (1-0)	Eusebio (0-1)		NA	8-5	-1	+3
6/1	2:51	WIC	1-0	Osburn	Collier (1-2)		3,621	8-6	-2	+2
6/2	3:24	WIC	3-1	Bowen (1-0)	Gracesqui (1-1)	Tillman (5)	5,329	8-7	-3	+1
6/3	2:58	WIC	13-2	Irvine (1-0)	Cooper (2-1)	• • •	3,048	9-7	+1	+2
6/5	2:51	@TEX	0.0	Weiqiang (1-2)	Adkins (1-2	Hernandez (1)	1,389	9-8	-1	+1
6/6	2:34	@TEX	8-0	Astin (3-0)	Matzek (0-2)	Buckelew (1)	1,313	10-8	+1	+2
6/7	2.50	OWIC	11.2	Rain Out	C I . II (0.2)		2.062	11.0	. 4	. 2
6/8	2:59	@WIC	11-3	Diaz (1-1)	Campbell (0-3)		2,963	11-8	+2	+3
6/9	3:15	@WIC	11-2	Carroll (1-0)	Cooper (2-2)		3,474	12-8	+3	+4
6/10	2:50	@WIC	7-6	Tillman (1-2)	Diaz (1-2)	V(2)	3,268	12-9	-1	+3
6/11	2:54 2:38	SIO SIO	<mark>8-6</mark> 5-0	Astin (3-1)	Flores (2-0)	Karch (3)	2,046	12-10 13-10	-2	+2 +3
6/12				Buckelew (1-0)	Mateo (3-2)	Vouch (4)	2,812		+1	
6/13	3:41	SIO	9-8	Collier (1-3)	Dykstra (5-0)	Karch (4)	5,541	13-11	-1	+2
6/14 6/15	3:08 2:44	SIO @FAR	9-5 6-4	Carrol (2-0) Irvine (2-0)	Jordan (4-1) Waite (1-2)	Diaz (2)	4,751 3,069	14-11 15-11	+1 +2	+3 +4
6/16	3:13	@FAR	5-4	Ballew (4-1)	Filomeno (1-1)	McCurry (6)	2,686	15-11	+2 -1	+3
6/17	3:15	@FAR	8-6	Buchelew (1-1)	Soloman (3-3)	McCurry (7)	2,000 NA	15-12	-1 -2	+3 +2
6/18	3:01	@WIN	9-3	Collier (2-3)	Rosario (2-2)	McCurry (7)	5.044	16-13	+1	+3
6/19	2:53	@WIN	. 7-3	Scott Carroll (3-0)	Edwin Carl (4-2)	Sam Street (1)	N/A	17-13	+2	+4
6/20	2:46	@WIN	6-3	Lucas Irvine (3-0)	McGovern (2-3)	Diaz (3)	3,387	18-13	+3	+5
6/22	2:51	CLE	7-3	Barrett Astin (4-1)	Mincey (0-3)	Diaz (c)	4,803	19-13	+4	+6
6/23	2:58	CLE	5-4	Buckelew (2-1)	Young (1-4)	Diaz (4)	6,180	20-13	+5	+7
6/24	3:32	CLE	6-5	Filomeno (2-1)	Blackwell (2-4)	21112 (1)	3,851	21-13	+6	+8
6/26	2:51	LIN	7-0	Carroll (3-0)	Tamburino (4-1)		2,244	22-13	+7	+9
6/27	2:26	LIN	7-1	Irvine (4-0)	Herron (4-4)		3,005	23-13	+8	+10
6/28	2:49	LIN	6-2	Astin (5-1)	Kinman (2-1)	Diaz(5)	4,022	24-13	+9	+11
6/29	4:05	@CLE	14-13	Shawn Blackwell (4-4	, ,	. ,	1,703	24-14	-1	+10
6/30	3:18	@CLE	7-4	Collier (3-3)	Gunn (1-1)			25-14	+1	+11
7/1	2:37	@CLE	5-2	Mortenson	Gracesqui			25-15	-1	+10
7/2	2:46	SF	3-2	Winiarski (1-0)	Nordgren (0-2)	Diaz(6)	2109	26-15	+1	+11
7/3	2:46	SF	14-1	Esch (4-2)	<b>Astin (5-2)</b>		5,381	26-16	-1	+10
7/4	2:53	SF	3-2	Filomeno (3-1)	Wolfe (0-1)	Diaz(7)	6157	27-16	+1	+11
7/5	2:15	@TEX	4-3	Crescentini (1-0)	Yanyong (0-2)	Diaz (8)	N/A	28-16	+2	+12
7/5	1:51	@TEX	1-0	Gracesqui(2-2)	Jianzeng (0-3)	Winiarski (4)	1078	29-16	+3	+13
7/6	3:10	@TEX	6-2	Adkins (2-2)	Jinghao (0-3)		41579	30-16	+4	+14
7/7	3:17	@TEX	6-5	Yusong (2-0)	<b>Irvine</b> ( <b>4-1</b> )	Contreras	2623	30-17	-1	+13
7/9	3:11	@LIN	12-9	Astin (6-2)	Kourtis	Winiarski (5)	N/A	31-17	+1	+14
7/10	2:38	@LIN	2-1	Collier(4-3)	Wooten	Filomeno (3-1)	2588	32-17	+2	+15
7/11	3:06	@LIN	8-5	Adkins (3-2)	Robichaux (2-4)	Winiarski (5)	3,305	33-17	+3	+16
7/12	2:40	STP	9-2	Irvine (4-2)	Nunn (2-1)	• (2)	4,029	33-18	-1	+15
7/13	3:35	STP	4-1	Jake Matthys (4-3)	Mazzoccoli (2-1)	Jones (3)	3,787	33-19	-2	+14
7/14	3:18	STP	10-8	Ryan Schlosser (2-0		Devine	4930	33-20	-3	+13
7/15	2:13	STP	5-1	Collier (5-3)	Foss (1-1)	Hill (1)	3,241	34-20	+1	+14
7/16	3:11	@CLE	10-4	Hunter Adkins (4-2		)	1,104	35-20	+2	+15
7/17	3:44	@CLE	11-7		(2-0) Sanchez (1-2)		1,143	36-20	+3	+16
7/18	3:16	@CLE	8-3	Lee (1-0)	Mortensen (3-3		999	37-20	+4	+17
7/20 7/21	3:31	TEX	11-9	Wright (2-1)	Winiarski (1-1		6,006	37-21	-1	+16
7/21 7/22	2:43	TEX TEX	1-0 4-0	Crescentini (3-0)	Yanyong (0-4) Quan (0-5)	)	4,507	38-21	+1 +2	+17
1122	2:24	ILA	4-0	Adkins (5-2)	Quan (0-5)		2,827	39-21	+4	+18

## 2018 SEASON TRANSACTIONS LIST

5/19/18: RHP Cody Martin contract purchased by the New York Mets.

5/22/18: OF Adam Brett Walker contract purchased by the Washington Nationals. Signed RHP Barrett Astin. Activated RHP Jackson Lowery from the disabled list.

5/23/18: Signed OF Johnny Davis and placed LHP Cody Dickson on the disabled list.

6/2/18: Signed RHP Scott Carroll and placed RHP Luis Paula on the inactive list. Signed LHP Joe Filomeno and Released IF Jordan Edgerton.

6/4/18: OF Johnny Davis signed by Tecolotes Dos Laredos in the Mexican League.

6/22/18: Signed IF Mason Davis and moved RHP Cody Winiarski from the Disabled List to the Inactive List and placed INF Cal Towey on the Disabled List.

6/25/18: 2B Taylor Featherston Signs T-Bones

6/26/18: SS Angel Rosa Traded to Cleburne Railroaders for player to be named later

6/2718: SP Scott Carroll signs to play in Mexican Baseball League

7/2/18 RHP Cody Winiarski activated from inactive list

7/3/18: LHP James Buckelew contract sold to the Chicago Cubs.

7/4/18: Sign RHP Marcus Crescentini.

7/6/18: Sign LHP Nick Lee and RHP Kevin Hill.

7/7/18: LHP Carlos Diaz contract purchased by the Cincinnati Reds.

7/8/18: Trade IF Zach Walters to St. Paul for IF Noah Perio Jr

7/13/18: Sign IF Colin Walsh and RHP Ian Hardman.

7/17/18: OF Nick Torres contract sold to Texas Rangers.

7/18/18: Place RHP Lucas Irvine to disabled list, move RHP Sam Street to Inactive List and place LHP Cody Dickson on irrevocable waivers.

7/19/18: Sign LHP Jayson Aquino

7/20/18: Released RHP Ian Hardman and signed LHP Adam Bleday.

7/24/18: IF Taylor Featherston contract sold to the Cincinnati Reds. Singed IF Alay Rafael Lago.