

OFFICIAL GAME INFORMATION

Chicago Dogs (25-40, 6th North) vs T-Bones (43-22, 2nd South)

RHP Josh Goossen-Brown (4-5, 4.95) at LHP Jayson Aquino (0-0, 5.06)

Game 66 – Home Game 32 – Series Game 3 of 3

7/29/18 — T-Bones Stadium, Kansas City, Kansas 1:05 pm On air at T-&Bones MixLR Channel / 107.9 FM inside the park

AA SOUTH STANDINGS w GB Team L Last Game W 2-1 LIN 50 Sioux City 16 **T-Bones** 43 22 6.5 W 4-3 CHI 40 W 4-0 SF 25 9.5 Wichita Lincoln 31 34 18.5 L 2-1 SC 20 46 30 L 11-4 CLE Cleburne Texas 18 47 31.5 W 14-9 STP Sizzle facts Streak: W2 Last 5: 4-1 Last 10: 8-2 Home: 20-11 Away: 23-11 CHI: 5-0 South: 29-16 North: 14-6 Month: 17-8 Runs/Rank HR/ Rank OBP/ Rank $375/2^{no}$ 49/ 5th .369/ 2nd AVG/ Rank ERRORS/ OPS/Rank .297 / 2nd 56/9th .802 / 2nd WHIP/Rank Strike Outs/Rank ERA/Rank 1.28 / 1st 3 82 / 3rd 504 / 4th **T-BONES LEAGUE LEADERS** AVG Todd Cunningham (.377) 1st Dylan Tice (.337) 6th R Dylan Tice (51) T 4th Noah Perio Jr (42) T 10th HR Keith Curcio (7) T 9th Adrian Nieto & Mason Davis (4) T 12th 2B Todd Cunningham (17) T 6th Dylan Tice (16) T 7th H Dylan Tice (86) T 5th Noah Perio Jr. (78) 12th RBI Keith Curcio (38) 11th Noah Perio Jr (32) T 17 ERA Tommy Collier (3.21) 6^t Hunter Adkins (3.39) 8th SO Tommy Collier (90) 1 Last Five Day Opp **Result/Notes** 7/28CHI W 4-3 T-Bones win on controversry in 10 7/27 CHI W 4-0 with 11 SO for Collier 7/26 LIN L 8-5 Saltdogs win in 12 innings W 7-4 5 runs in 1st leads to KC W 7/25 LIN 7/24 LIN W 6-3 T-Bones bullpen leads team to win By the Numbers Day...7-2 Night...35-20 Series...15-4-1 Sweeps...5-0 Series Open...12-9 Series Middle...16-8 Series Finale...13-7 Rubber Match...2-0 Last At-Bat 7-11 Walk-Off...3-3 Extra Innings...4-4 Comeback...8-2 Score First...27-6 Doubleheader... 2-0 Allow First Run...13-15 1-Run Game...10-9 3-Run Game...8-4 2-Run Game...6-5 4+Run Game...19-6 More hits...35-9 Fewer hits...5-11 Same hits...3-2 Scoring 0-3...10-10 Scoring 4-6...16-9 Scoring 7+...17-3 Allow 0-3...29-5 Allow 4-6...12-6 Allow 7+...2-11

Last Night

Dylan Tice sliced a game winning single down the left field line to propel the T-Bones to walk off winners 4-3 over Chicago. Hunter Adkins was solid for the T-Bones with the bull pen once again finding a way to get the job done. Joe Filomeno worked two scoreless innings to get the relief win.

Today

The T-Bones host Chicago in the final game of the three-game series. KC will send out LHP Jayson Aquino (0-0, 5.06) with Chicago countering with RHP Josh Goossen-Brown (4-5, 4.95).

Vs. Chicago

The T-Bones swept the first series between the two clubs ever at Impact Field in Chicago back in late May. The T-Bones won the first two in Kansas and now KC leads the series 5-0.

Tale of the Tape

Offense	<u>T-Bones</u>	Dogs
Avg	.297 (2nd)	.263 (8th)
Runs	375 (2nd)	272 (9th)
HR	49 (5th)	44 (7th)
SB	74 (4th)	42 (10th)
BB	240 (4th)	202 (9th)
Pitching		
ERA	3.82 (3rd)	4.22 (6th)
SO	504 (4th)	476 (7th)
BB	225 (5th)	214 (6th)
SV	23 (3rd)	16 (T 6th)
Defense		
E	56 (9th)	55 (10th)

Drop the mic Saturday

Last night was the second walk off of the current homestand with the last coming on last Saturday July 21^{st} vs. Texas 1-0 (10)

<u>Up next</u>

The T-Bones will travel to Sioux Falls for three games then on to St. Paul for three as part of a six-game road trip.

Double vision

The T-Bones lead the circuit with 131 doubles. The American Association record for doubles is 250 set by Amarillo in 2011. The T-Bones franchise record for two baggers is 212 set in back to back seasons in 2007 and 2008.

Follow us on Social Media!



		NEXT FIVE	
7/29	CHI	RHP Josh Goossen-Brown (4-5) at LHP Jayson Aquino (0-0, 5.06)	1:05 pm
7/30		Off Day	
7/31	@SF	RHP Lucas Irvine at Sioux Falls	7:05 pm
8/1	@SF	TBA at TBA	7:05 pm
8/2	@SF	TBA at TBA	7:05 pm



STEAK BITES

Getting to know the Dogs

The Chicago Dogs are in their first year in the American Association and play their home games in Rosemont, Illinois just below the flight path of O'Hare Airport. Their new home is 6,300 seat Impact Field that was opened this year. The first game was a loss on May 25th to Kansas City by a score of 8-4. The name Hot Dogs comes from the famous Chicago style dogs and was selected by a fan vote. Their colors and logo also reflect the City of Chicago flag color scheme as well as the famous stars on the city flag. The club is managed by former Red Sox skipper and Major Leaguer Butch Hobson. The team is led at the plate by Trey Vavra with 11 home runs and 93 RBIs and Edwin Arroyo with three long balls and 30 RBI with a .331 clip at the plate. Former T-Bone Rich Mascheri has a 2.31 ERA in 33.1 innings with 40 strike outs and Kaohi Downing from Honolulu has 11 saves for the Dogs.

20/20 Vision

With the current record of 43-22 the T-Bones are 21 games above .500 a new franchise high. The T-Bones are ahead of last year's pace by five games. In 2017 after 65 games KC sat at 38-27 and would go on to finish at 57-43 the second-best record in club history. Joe Calfapietra arrived on the scene last season and during his tenure the T-Bones have been above .500 for 150 days including the last 83 days of the 2017 season. Last season the team was 15 games above .500 on August 13th the highest of the season and at the time the second highest number in franchise history. The 2010 team finished 58-42 in Tim Doherty's first season at the helm on KC the highest point until the T-Bones passed that mark earlier this month.

Year Days above .500 From May 25th on. 2018 61 From June 14th the rest of the way in 17 2017 83 The T-Bones were 7-7 on June 1st on 2016 the latest the club was at .500 in 2016. 2016 3 2015 2 In 2015, the club reached the .500 mark on the second to the last day of the season on September 6th 2014 1 In 2014 the club was 30-30 on July 18th and never reached .500 again 1 1-1 to start 2013 the last point the team was at. 500 that season 2013 The team was at or above .500 for 66 games from June 22nd until the end of the season. 2012 66

Moving on up

Taylor Featherston is the 37th Kansas City player and the seventh this season to have his contract purchased while with the T-Bones. In May, the Washington Nationals purchased the contract of outfielder **Adam Brett Walker**, and the New York Mets purchased the contract of right-handed pitcher **Cody Martin**. On July 3, the Cubs purchased the contract of left-handed T-Bones pitcher **James Buckelew**. On July 7, the Cincinnati Reds purchased the contract of left-handed pitcher **Carlos Diaz**. On July 13, the Seattle Mariners purchased the contract of left-handed pitcher **Joe Filomeno**, and on July 17 the Texas Rangers picked up OF/IF **Nick Torres**. Toss in two players who signed free agent contracts with AAA Mexico the T-Bones have lost nine players during the season.

On the air

Dan Vaughan returns for his second season as the "voice of the T-Bones." Vaughan spent the previous four years with the Gary SouthShore RailCats and is the Australian summer voice of the Perth Heat of the Australian Baseball League during the USA winters. The game audio can be heard on <u>thonesbaseball.com</u> and on the <u>T-Bones MixLR Channel</u> and the MixLR app. The pregame begins at 6:40 with "The Top Step with Manager Joe Calfapietra." <u>AmericanAssociationBaseballTV.com</u> carries the video stream of all home games. The full pregame show can be heard online on the radio side with Lilly Stewart providing the news and scores around the American Association and Jackson Mealman brings fans the Dugout Report and the post-game segments from the field and clubhouse. On the road Vaughan is a one man band

with the audio stream heard on AmericanAssociationBaseballTV.com in addition to flagship home on T-Bones MixLR Channel. For fans that want to hear the game inside the ballpark tune into 107.9 FM on your radio dial to hear all the live radio action.

HOT T-BONES

At the plate

-Colin Walsh has scored 14 runs his last 12 games

-Noah Perio has 14 RBI in his first 17 games for KC.

-Adrian Nieto is 11-for-23 on the home stand with 5 RBI.

-KC has 197 extra base hits leading the AA.

On the hill

-Tommy Collier had 37 K's in his last 30 innings and the team has won the last eight of his starts. -Marcus Crescentini has 13 K's in his first 9.0 IP

- KC has 20 out of 65 starts out in the rotation falling into the quality category of six innings of three earned runs or less.

The Last Time...for the T-Bones

The T-Bones scored 10 runs in a game	June 29, 201
The T-Bones recorded 15 hits in a game	July 9, 2018
The T-Bones shut out their opponent	July 27, 2018
The T-Bones won with a walk-off	August 12, 2
The T-Bones swept a series	July 16-18, 2
The T-Bones won five games in a row	June 18- June
A T-Bones player had four hits in a game	July 7, 2018

A T-Bones player had five hits in a game A T-Bones player had five plus RBIs in a game A T-Bones player hit at least two HRs in a game A T-Bones player hit a grand slam A T-Bones pitcher threw a complete game (9 IP) A T-Bones pitcher struck out at least 10 batters

A T-Bones pitcher threw a no-hitter

8 8 2017 2018 ne 29. 2018

@ TEX August 1, 2017 @ CLE June 26, 2018 LIN July 18, 2018 @ CLE June 27, 2017 @ LIN August 12, 2016 July 27, 2018 July 5, 2018

@ CLE (L 14-13) @ LIN (16 H,913-2 W) CHI (4-0 W) vs. Salina (5-4) in 11 @ CLE 3-0 9 games

Mason Davis 4-for-5 Cedric Hunter (5) Nick Torres (5) Mason Davis (2) Kyle Petty Jared Messer Tommy Collier (11 strikeouts) Combined in 7 innings (1-0 @ TEX)

On This Date...

Simon Singles T-Bones Past Wichita in Walk-Off July 29, 2011

Victory

The Kansas City T-Bones (34-38) saw an early five-run lead evaporate, but a walk-off single by center fielder Keanon Simon secured a 9-8 victory over the Wichita Wingnuts (40-32) in front of 5,526 fans on Friday night at CommunityAmerica Ballpark. Kansas City opened up a 5-0 lead against Nick Singleton after four innings, using six hits and six walks to chase the right-hander after threeplus innings. Singleton walked in two runs in that span, but would not factor into the decision.

Devin Anderson held Wichita scoreless through five innings before allowing the first six batters to reach safely in the sixth on three hits, a walk and two hit batters. After a walk to Josh Workman reloaded the bases for the Wingnuts, Drew Graham entered and surrendered a sacrifice fly to his first batter before inducing an inning-ending double play groundout from Edwin Bellorin. Wichita scored four runs in the frame to pull within one, 5-4. Anderson was charged with four runs on six hits in five-plus innings, but did not factor into the decision.

The T-Bones responded with three runs in the bottom half of the inning, collecting five hits in the frame while extending their lead to 8-4. Wichita answered quickly in the top of the seventh, loading the bases against Graham before Steven Stewart entered the contest. A double by Brent Clevlen and RBI groundout from Juan Richardson cut the deficit to one, 8-7. Stewart remained in the game in the eighth and surrendered a leadoff single to Bellorin. After a groundout moved him to second, the Wingnuts' catcher advanced to third on a wild pitch before scoring on a sacrifice fly by Tyler Robbins to tie the game at eight. Following another single, Kyle Dahman (2-3) took over for Kansas City and got Clevlen to flyout to end the inning.

Dahman held Wichita scoreless in the top of the ninth keep the teams even entering the bottom of the frame. Kendy Batista (0-1) remained in the game for the Wingnuts after a scoreless eighth and got a quick out before hitting the next two batters. Following a strikeout, Simon connected for his game-winning single to give the T-Bones a 9-8 victory. Simon finished four-for-five with two bunt singles. Ray Sadler drove home a run with a single in the sixth inning to push his hit streak to 12 games. His on-base streak reached 20 games with a walk in his first at bat.



MEET THE T-BONES STARTING PITCHER Today's starter #14 LHP Jayson Aquino

On July 19, 2018, the Kansas City T-Bones announced the club had signed left-handed pitcher Jayson Aquino for the 2018 season.

The 25-year-old Aquino was born in San Pedro de Macoris, Dominican Republic. He signed with the Colorado Rockies as an international free agent on July 2, 2009. In 2010, at 17 years old, he began his professional career with the Dominican Summer League Rockies, going 4-3 in 12 starts, with a 1.02 ERA and 59 strikeouts in 612/3 innings. He also played the 2011 season with the DSL Rockies, and pitched to an 8–2 record and 1.30 ERA with 80 strikeouts in 892/3 innings. In 2012, Aquino pitched for both the DSL Rockies and the Rookie Grand Junction Rockies with a combined record of 10–1, a 1.66 ERA, and 110 strikeouts in 1081/3 innings.

In 2013, Aquino was promoted to the Short-Season A Tri-City Dust Devils and later the Class-A Asheville Tourists. He went 0–10 in 87 innings over 14 starts, with a 4.34 ERA with 73 strikeouts. He was added to the Rockies' 40-man roster on November 20, 2013. In 2014, Aquino played with the Advanced-A Modesto Nuts and the Double-A Tulsa Drillers, posting a combined 5–10 record, a 5.13 ERA, and 83 strikeouts in 107 innings pitched.

He was designated for assignment by the Rockies on January 30, 2015 and traded to the Toronto Blue Jays on February 4, 2015. The Blue Jays optioned Aquino to the Double-A New Hampshire Fisher Cats on March 8, 2015. On May 10, he was traded to the Pittsburgh Pirates, who traded him to the Cleveland Indians on July 29, 2015.

Aquino was claimed off waivers from the Indians by the St. Louis Cardinals on December 9, 2015. He was traded to the Baltimore Orioles on April 7, 2016, where pitched for the Bowie Baysox of the Class-AA Eastern League and was an Eastern League Mid-Season All-Star before he was promoted to the major leagues on July 4, 2016. He debuted that day, pitching two-thirds of an inning unscathed against the Los Angeles Dodgers, retiring both batters he faced: Chase Utley and Corey Seager.

Aquino made his first career start in the majors on April 22, 2017 for the Baltimore Orioles against the Boston Red Sox at Oriole Park at Camden Yards. He went six innings, giving up just two runs on six hits and three walks, while striking out two batters. Aquino earned the victory in a 4-2 Orioles win, the first of his Major League career.

In the majors, he pitched in a total of seven games, with a 1-2 record with 16 strikeouts over 152/3 innings. He elected free agency on November 6, 2017 and signed a new minor league contract with Baltimore on December 22. In 2018, he pitched in 572/3 innings over 12 games, with a 4-6 record, 40 strikeouts and a 5.15 ERA. Aquino was released on June 19, 2018.

PITCHING GAME LOG

DATE	TEAM OPP	RESULT	WLGS	CG CG	SHO	sv	IP	н	R	ER	BB	so	BF	OOBP	OSLG	OAVG	ERA
07/24/18	@KAN LIN	W 6-3	001	. 0	0	0	4.0	2	0	0	1	2	14	.214	.153	.153	0.00
07/20/18	@KAN TEX	L 9-11	000	0 0	0	0	1.1	3	3	3	0	2	7	.428	.857	.428	20.25

PITCHING TOTALS

SEASON	TEAM	W-L	G	GS	CG	SHO	sv	IP	н	R	ER	BB	SO BF	OOBP	OSLG	OAVG	ERA
AA Reg Season 2018	Kansas City T-Bones	0-0	2	1	0	0	0	5.1	5	3	3	1	4 21	.286	.400	.250	5.06
Totals		0-0	2	1	0	0	0	5.1	5	3	3	1	4 21	.286	.400	.250	5.06

AQUINO CAREER

Year	Ag e	AgeDi f	Tm	Lg	Lev	Aff	w	L	W- L%	ER A	RA9	G	GS	G F	C G	SH O	s V	IP	н	R	ER	H R	BB	IB B	so	HB P	B K	W P	BF	WHI P	H9	HR 9	BB 9	SO 9	SO/ W
<u>2010</u>	17	-1.9	Rockies	DOSL	FRk	COL	4	3	.571	1.02	1.46	12	12	0	2	2	0	61.2	35	10	7	0	9	0	59	6	0	5	235	0.71 4	5.1	0.0	1.3	8.6	6.56
<u>2011</u>	18	-0.9	Rockies	DOSL	FRk	COL	8	2	.800	1.30	2.11	14	14	0	3	1	0	89.2	55	21	13	1	22	1	80	5	0	7	346	0.85 9	5.5	0.1	2.2	8.0	3.64
<u>2012</u>	19		2 Teams	2 Lgs	FRk-Rk	COL	1 0	1	.909	1.66	2.08	16	16	0	2	0	0	108. 1	77	25	20	3	20	0	11 0	5	2	2	249	0.89 5	6.4	0.2	1.7	9.1	5.50
<u>2012</u>	19	-2.5	<u>Grand Junctio</u> <u>n</u>	<u>PION</u>	Rk	COL	4	0	1.000	1.87	2.70	7	7	0	0	0	0	43.1	32	13	9	2	11	0	36	3	1	0	174	0.99 2	6.6	0.4	2.3	7.5	3.27
<u>2012</u>	19	0.2	Rockies	DOSL	FRk	COL	6	1	.857	1.52	1.66	9	9	0	2	0	0	65.0	45	12	11	1	9	0	74	2	1	2	249	0.83 1	6.2	0.1	1.2	10. 2	8.22
<u>2013</u>	20		2 Teams	2 Lgs	A-A-	COL	0	1 0	.000	4.34	4.97	15	14	0	0	0	0	87.0	87	48	42	5	26	0	73	5	1	2	93	1.29 9	9.0	0.5	2.7	7.6	2.81
<u>2013</u>	20	-1.7	Asheville	<u>SALL</u>	A	COL	0	9	.000	4.78	5.63	11	10	0	0	0	0	64.0	66	40	34	4	21	0	57	4	1	2	272	1.35 9	9.3	0.6	3.0	8.0	2.71
<u>2013</u>	20	-1.4	Tri-City	NOR W	A-	COL	0	1	.000	3.13	3.13	4	4	0	0	0	0	23.0	21	8	8	1	5	0	16	1	0	0	93	1.13 0	8.2	0.4	2.0	6.3	3.20
<u>2014</u>	21		2 Teams	2 Lgs	A+-AA	COL	5	1 0	.333	5.13	5.89	18	18	0	1	0	0	107. 0	12 2	70	61	7	38	1	83	12	3	12	423	1.49 5	10. 3	0.6	3.2	7.0	2.18
<u>2014</u>	21	-3.4	<u>Tulsa</u>	<u>TL</u>	AA	COL	0	0		3.00	3.00	2	2	0	0	0	0	12.0	9	4	4	0	8	1	9	0	1	3	52	1.41 7	6.8	0.0	6.0	6.8	1.13
<u>2014</u>	21	-2.1	Modesto	CALL	A+	COL	5	1 0	.333	5.40	6.25	16	16	0	1	0	0	95.0	11 3	66	57	7	30	0	74	12	2	9	423	1.50 5	10. 7	0.7	2.8	7.0	2.47
<u>2014</u>	21	-2.0	Salt River	<u>AZFL</u>	Fal		2	0	1.000	3.38	3.38	4	4	0	0	0	0	16.0	16	6	6	1	4	0	13	1	1	0	67	1.25 0	9.0	0.6	2.3	7.3	3.25
<u>2015</u>	22		3 Teams	2 Lgs	A+	tor- Pit	5	1 1	.313	3.28	3.80	24	24	0	0	0	0	137. 1	13 5	58	50	8	30	0	86	5	4	6	441	1.20 1	8.8	0.5	2.0	5.6	2.87
<u>2015</u>	22	-0.9	Lynchburg	CARL	A+	CLE	1	3	.250	2.45	2.45	6	6	0	0	0	0	33.0	31	9	9	1	5	0	20	0	0	1	131	1.09 1	8.5	0.3	1.4	5.5	4.00
<u>2015</u>	22	-1.0	Dunedin	<u>FLOR</u>	A+	TOR	2	2	.500	2.81	3.51	5	5	0	0	0	0	25.2	27	10	8	2	6	0	16	0	0	0	106	1.28 6	9.5	0.7	2.1	5.6	2.67
<u>2015</u>	22	-1.0	Bradenton	FLOR	A+	PIT	2	6	.250	3.78	4.46	13	13	0	0	0	0	78.2	77	39	33	5	19	0	50	5	4	5	335	1.22 0	8.8	0.6	2.2	5.7	2.63
<u>2016</u>	23		2 Teams	2 Lgs	AA- AAA	BAL	7	1 0	.412	3.72	4.07	25	19	1	1	1	0	128. 1	14 2	58	53	7	36	0	89	5	2	6	501	1.38 7	10. 0	0.5	2.5	6.2	2.47
<u>2016</u>	23	-5.6	BAL	<u>AL</u>	MLB	BAL	0	0		0.00	0.00	3	0	2	0	0	0	2.1	1	0	0	0	0	0	3	0	0	0	8	0.42 9	3.9	0.0	0.0	11. 6	
<u>2016</u>	23	-3.7	Norfolk	<u>IL</u>	AAA	BAL	2	0	1.000	2.08	2.08	5	0	0	0	0	0	13.0	12	3	3	0	3	0	12	0	0	0	51	1.15 4	8.3	0.0	2.1	8.3	4.00
<u>2016</u>	23	-1.5	Bowie	<u>EL</u>	AA	BAL	5	1 0	.333	3.90	4.29	20	19	1	1	1	0	115. 1	13 0	55	50	7	33	0	77	5	2	6	501	1.41 3	10. 1	0.5	2.6	6.0	2.33
<u>2016-</u> 17	23	-5.5	<u>Toros</u>	<u>DOW</u>	FgW		0	1	.000	2.57	7.71	12	0	1	0	0	0	7.0	7	6	2	0	5	0	3	0	0	0	36	1.71 4	9.0	0.0	6.4	3.9	0.60
<u>2017</u>	24	-4.6	<u>BAL</u>	<u>AL</u>	MLB	BAL	1	2	.333	7.43	8.10	4	2	1	0	0	0	13.1	15	12	11	4	6	0	13	0	0	1	62	1.57 5	10. 1	2.7	4.1	8.8	2.17
<u>2017</u>	24	-2.4	Norfolk	<u>IL</u>	AAA	BAL	3	1 0	.231	4.24	4.94	21	21	0	0	0	0	114. 2	12 5	63	54	11	41	0	89	5	1	6	505	1.44 8	9.8	0.9	3.2	7.0	2.17
<u>2017-</u> <u>18</u>	24	-4.8	<u>Toros</u>	<u>DOW</u> L	FgW		1	1	.500	9.00	10.2 9	11	0	2	0	0	0	7.0	11	8	7	1	4	0	6	0	0	0	35	2.14 3	14. 1	1.3	5.1	7.7	1.50
<u>2018</u>	25		2 Teams	2 Lgs	AA- AAA	BAL	4	6	.400	5.15	5.77	12	12	0	0	0	0	57.2	63	37	33	1	26	0	40	4	0	0	173	1.54 3	9.8	0.2	4.1	6.2	1.54
<u>2018</u>	25	-1.3	Norfolk	<u>IL</u>	AAA	BAL	1	2	.333	4.26	5.21	4	4	0	0	0	0	19.0	17	11	9	0	12	0	13	1	0	0	86	1.52 6	8.1	0.0	5.7	6.2	1.08
<u>2018</u>	25	0.6	Bowie	<u>EL</u>	AA	BAL	3	4	.429	5.59	6.05	8	8	0	0	0	0	38.2	46	26	24	1	14	0	27	3	0	0	173	1.55 2	10. 7	0.2	3.3	6.3	1.93
<u>2018</u>	25	-1.6	Kansas City	<u>AA</u>	Ind		0	0		5.06	5.06	2	1	0	0	0	0	5.1	5	3	3	1	1	0	4	0	0	0	21	1.12	8.4	1.7	1.7	6.8	4.00

Year	Ag e	g A	AgeDi f	Tm	Lg	Lev	Aff	w	L	W- L%	ER A	RA9	G	GS	G F	C G	SH O	S V	IP	н	R	ER	H R	BB	IB B	so	HB P	B K	W P	BF	WHI P	H9	HR 9	BB 9	SO 9	SO/ W
						1	1																								5					
MLB (2	seas	sons	5)		1	MLB	1	1	2	.333	6.32	6.89	7	2	3	0	0	0	15.2	16	12	11	4	6	0	16	0	0	1	70	1.40 4	9.2	2.3	3.4	9.2	2.67
Minors	(9 se	easo	ons)			Minors		4 6	6 3	.422	3.36	3.94	15 7	15 0	1	9	4	0	891. 2	84 1	39 0	33 3	43	24 8	2	70 9	52	13	46	373 2	1.22 1	8.5	0.4	2.5	7.2	2.86
Foreign	(2 s	seaso	ons)			Foreign		1	2	.333	5.79	9.00	23	0	3	0	0	0	14.0	18	14	9	1	9	0	9	0	0	0	71	1.92 9	11. 6	0.6	5.8	5.8	1.00
Other (2	2 sea	ason	ıs)			Other		2	0	1.000	3.80	3.80	6	5	0	0	0	0	21.1	21	9	9	2	5	0	17	1	1	0	88	1.21 9	8.9	0.8	2.1	7.2	3.40
All Leve	els (9	9 Sea	asons)					5 0	6 7	.427	3.46	4.06	19 3	15 7	7	9	4	0	942. 2	89 6	42 5	36 2	50	26 8	2	75 1	53	14	47	396 1	1.23 5	8.6	0.5	2.6	7.2	2.80
AAA (3	seas	sons	5)			Minors		6	1 2	.333	4.05	4.73	30	25	0	0	0	0	146. 2	15 4	77	66	11	56	0	11 4	6	1	6	642	1.43 2	9.5	0.7	3.4	7.0	2.04
AA (3 se	easc	ons)				Minors		8	1 4	.364	4.23	4.61	30	29	1	1	1	0	166. 0	18 5	85	78	8	55	1	11 3	8	3	9	726	1.44 6	10. 0	0.4	3.0	6.1	2.05
A+ (2 se	easo	ons)				Minors		1 0	2 1	.323	4.14	4.80	40	40	0	1	0	0	232. 1	24 8	12 4	10 7	15	60	0	16 0	17	6	15	995	1.32 6	9.6	0.6	2.3	6.2	2.67
FRk (3 s	seas	sons))			Minors		1 8	6	.750	1.29	1.79	35	35	0	7	3	0	216. 1	13 5	43	31	2	40	1	21 3	13	1	14	830	0.80 9	5.6	0.1	1.7	8.9	5.33

PITCHING / CATCHER EXTRAS

	T-BONES STAFF	W-L	ER	A E	ER	IP	
	Starters	28-13	4.2	4 1	67	354.1	
	Relievers	15-9	3.0	0 0	67	201.1	
C	atchers Bo	X					
	atchers Bo layer	CS	SB	ATT	РСТ	PB	
P			SB 33	ATT 48	PCT .32%		
P Ni Pe	layer	CS				6 4	

MEET THE T-BONES HITTERS

#9 Todd Cunningham



Todd Cunningham brings some major league experience to Kansas City with 67 big league games under his belt since 2013. The Alabama native most recently spent time with the Indianapolis Indians and the Charlotte Knights playing nine games a piece in 2018 before working his way to Kansas City. In those 18 games Cunningham had 3 RBI's and hit .163. Cunningham started his career with the Atlanta Braves organization playing for the Rome Braves. In his rookie year he played in 65 games with 20 RBIs and hit .260.

In 2011 Cunningham hit four homeruns while batting a .257 with 20 RBIs in 87 games for the Lynchburg Hillcats of the Carolina League. In 2012 he hit .309 in 120 games with 51 RBIs and three home runs in AA Southern League. Cunningham saw his first major league action in 2013 playing in eight games for the Atlanta Braves while batting .250. Cunningham would play 39 games for the Atlanta Braves again in 2015 before playing 20 games with the Los Angeles Angels of Anaheim in 2016. In 2017 he split time with AAA

Memphis Redbirds and AAA Oklahoma City Dodgers. Cunningham had 31 RBIs, hit a .284 and had four home runs.

#7 Keith Curcio



Keith Curcio is an outfielder and 2nd baseman drafted in the 6th round out of Florida Southern College by the Atlanta Braves in the 2014 MLB June amateur draft. In 2017 Curcio played in 120 games at AA Mississippi for Atlanta, hitting .219 with 4 homeruns and 21 RBI.Curcio began his career with Rome in the South Atlantic League with the Braves organization in 2014. In 2015 Curcio began the year with Rome playing in 32 games and hitting a career high .342. Curcio finished out the year playing 101 games for the Carolina Braves hitting .241 with 4 homeruns and 38 RBI. In 2016 Curcio played 124 games for Carolina, this time hitting .271 with 3 homeruns and 54 RBI. Curcio hails from Sarasota Florida. At Florida Southern College, Curcio averaged .315 with 19 RBI in 39 games.

#4 Mason Davis



Mason Davis comes to Kansas City from Jacksonville in the Southern League, where the native of Georgia native hit .193 in 37 games for the Jumbo Shrimp. He appeared in 20 games at shortstop, nine at second base and in another five at third base. Davis also added another game at left field. Davis had a short three game stint with the Jupiter Hammerheads where he averaged .167 in 2018 before playing for Jacksonville. Davis was originally drafted by the Miami Marlins in the 19th round in the 2014 June draft out of The Citadel. He spent four seasons in their system reaching the AA level.

In 2017, Davis saw time in two different leagues for Miami. He played in 31 games in the South Atlantic League at Greensboro and hit .248 with two homeruns and 15 RBIs. At A+ Jupiter in the Florida State League, Davis played in 46 games, hitting .255 with seven stolen bases and seven RBIs. Davis again split time in 2016. Battling injuries, he played in 11 games for Greensboro, hitting .246 and

hitting .255 with career high six homeruns and 29 RBIs along with 19 stolen bases. In his first season with the Marlins organization,

Davis split time between Batavia in the New york-Pennsylvania League, hitting .319 in 56 games and seven games at Southern Atlantic League Greensboro. He hit .259 with 3 RBIs during his stay in North Carolina. Davis was born in Conyers, Georgia and attended Reden High School before playing four seasons at The Citadel. In his senior season he batted .310 while stealing 27 bases. He left The Citadel as one of the best 2nd basemen in school history.

#1 Alay Lago



The Kansas City T-Bones signed 27-year-old **Alay Lago** for the 2018 season on July 24th. In his first game with KC he picked up a base hit and an RBI single in the T-Bones 6-3 win over Lincoln. The Cuba native began his baseball career in 2010 playing in the Cuban National Series League for the Metropolitanos. In his first year with the club, he hit .146 with seven RBIs and one homerun in 48 games. In his 2nd year with the club, he improved on his rookie year numbers posting a .158 batting average in 37 games. In 2012, Lago moved on to Industriales of the Cuban National Series League. While with the Industriales, his batting average improved to .220. He had two RBIs and eight runs in 50 games. Lago did not play in the 2013 season but joined Artemisa of the Cuban National Series LEague for the 2014-15 season. While with Artemisa, Lago hit .253 with 10 RBI's and two stolen bases in 35 games. He played 16 games at 2nd base, 11 games at 3rd base and seven at shortstop, with a few games in the outfield as well for the Cuban club.

In 2016 he moved on to AAA Veracruz in the Mexican League where he hit .255 with eight RBIs and a homerun in 24 games. In 2017 Lago was picked up by the Atlanta Braves organization. He started with A+ Florida in the Florida State League. While with the Fire Frogs, Lago played in 113 games, batting .303, with 46 RBI, six home runs, and six stolen bases. Lago played the first 80 games of 2018 with the AA Mississippi Braves in the Southern League. With the Braves,

he batted .247 with 25 RBIs, five stolen base, and two home-runs.



#32 Logan Moon


Logan Moon comes to Kansas City from nearby AAA Omaha in the Pacific Coast League. The Blue Springs, Missouri native was drafted in the 6th round of the 2014 June amateur draft by the Kansas City Royals. While with the Storm Chasers, Moon played in 34 games, hitting .193 with 12 RBIs. He spent most of his time in the outfield adding two games as a designated hitter. He spent his rookie year playing for Burlington, NC in the Appalachian league. While with the Royals he batted .332 in 59 games, with two home-runs, 24 RBIs and 16 stolen bases. He spent 2015 with Wilmington, DE in the Carolina League. Moon played 121 games for the Blue Rocks, batting .254, with 28 RBIs and 12 stolen bases. Moon also played in the Australian baseball league for Melbourne where he batted .300 in 54 games. He also added five home runs, 24 RBIs and 12 stolen bases in his foreign-league debut. Moon spent 2016 with AA Northwest Arkansas in the Texas League. While with the Naturals, he batted .254 with four home runs and 30 RBIs. In 2017, he had his best hitting average with AAA Omaha where he batted .336 in 29 games. He finished the year back with AA Northwest Arkansas.

#8 Tucker Pennell



The T-Bones welcome back Texan **Tucker Pennell** behind the plate this season, Pennell was inked just prior to game time on August 25th on the road in Gary, Indiana last season and would have a key double to spark the offensive attack in his first at bat in an 8-0 win over the RailCats. He finished the seasons on a hot streak including a game tying home run against St. Paul on September 4th in Kansas City. He would finish 5-for-13 in the last four game series with the Saints with three RBI and a double. Over all in 10 games Pennell went 11-for-28 with three RBI and a .393 average. Pennell spent 18 games over two seasons with the San Diego Padres organization after signing as anon-drafted free agent in 2016. A native of Georgetown, Texas he was a teammate of Jackson Lowery at the University of Arkansas.

#12 Adrian Nieto



Adrian Nieto, born in Havana, Cuba and raised in Florida, comes to the T-Bones following a 2017 season where he played 68 games between AA Pensacola and AAA Louisville in the Cincinnati Reds organization. In 41 games at AA, he hit three home runs and drove in 15 runs, hitting at a .250 clip. At AAA Louisville, Nieto played in 27 games and batted .204 with six RBIs. Nieto was selected in the fifth round of the 2008 Major League Draft out of American Heritage High School in Plantation, Florida by the Washington Nationals. He would see limited action following the draft, playing in eight games going 5-for-23 with the Gulf Coast Rookie League Nationals. In 2009 in 42 games in the GCL, Nieto hit .228 with 17 RBIs and then would make the jump to low A full season Hagerstown in the South Atlantic League in 2010. With the Suns he hit .195 with two homers and 14 RBIs. In 2011 Nieto made three stops in the Washington system, starting the season at short season Auburn in the New York-Penn League where played in 30 games, hitting .302 with four home runs and 22 RBIs. He would see action in two games that July in the high A Carolina League with Potomac, going 1-for-5 and then finishing the season at Hagerstown where he hit .255 in 27 games with three home runs and 12 RBIs. Nieto returned to the South Atlantic League in 2012 and hit .257 in 70 games with Hagerstown, including six long balls and 39 RBIs. In a short rehab stint, he played in eight GCL games during July of the 2012 season. His final season with the Nationals organization, Nieto played in a career high 110 games at high A Carolina with Potomac, hitting .285 with a career high 111

home runs and another career high 53 RBIs. He would throw out 33% of runners behind the plate defensively during the season. Nieto added another 13 games in the Arizona Fall League to his resume in 2013, hitting .271 (13-for-48) with six RBIs. The Chicago White Sox selected Nieto in the 2013 Rule 5 draft as the third pick overall, and he would spend the entire 2014 season with the "big club," serving as the backup to Tyler Flowers. For the season, Nieto hit .236 with two home runs and seven RBIs and was the primary catcher for former T-Bones "ace" Scott Carroll. Nieto was also part of history in 2014 when the White Sox used four Cuban players in the same lineup on multiple occasions. Nieto joined Jose Abreu, Alexei Ramirez and Dayan Viciedo in the lineup— something that no other team had done in 45 years. He would return to the minors in 2015, playing in 81 games at AA Birmingham, hitting .207 for the Barons in the Southern League. Nieto would be released by Chicago after the 2015 season and ink with the Miami Marlins organization. He spent 37 games at AAA New Orleans and hit .195 with a homer and 19 RBIs in 2016. Nieto has also played parts of two seasons of winter ball, hitting in 2014-2015 and 2017-2018 with Gigantes in the Dominican Republic. The Cincinnati Reds signed Nieto to a minor league deal on January 2nd, 2017 and released him following the 2017 season. In 2013 Nieto played for the Spanish National Team in the World Baseball Classic and was a teammate of former Cleburne and Joplin Manager Gabe Suarez. Throughout his career behind the plate, Nieto has thrown out 31% of runners attempting to steal (139 CS out of 445 SBA), and he is a career .244 hitter at the plate with 40 home runs and 248 RBIs in 625 games. Nieto closed out his high school career by leading his team the state championship, batting .372 with 16 doubles, five home runs and 38 RBIs.

#11 Noah Perio Jr.



Noah Perio Jr comes to Kansas City after a strong first half of the season with St. Paul. While with the Saints, Perio Jr batted .311, with 17 RBIs and 57 hits. Perio Jr. spent his time in the infield playing 19 games at second base, 15 games at shortstop, eight games at first base, and two games at third base for the Saints where he had 115 putouts, 93 assists, and 35 double plays turned. The California native was drafted in the 39th round in the 2009 June amatuer draft by the Florida Marlins. He spent the 2009 season playing for the Marlins in the Gulf Coast league where he hit .429 in four games with five RBIs and a stolen base. He moved on to the Jamestown Jammers in 2010, where he hit .258 in 59 games with 31 RBI's and seven stolen bases. Perio Jr. spent 2011 with Greensboro of the South Atlantic League. While with the Grasshoppers he hit .295 in 119 games with 6 home-runs and 52 RBI. The De La Salle graduate moved on in 2012 to Jupiter in the Florida State League. He hit .248 in 119 games for the Hammerheads, with 22 doubles and 40 RBI's. Perio Jr. split time in 2013 with the Jupiter Hammerheads and the Jacksonville Suns. While with the Hammerheads, Perio hit .241 in 43 games

with 16 RBI and 6 stolen bases. He continued to have success in AA Jacksonville where the left-handed batter hit .232 in 57 games with 14 RBI and one homerun. Perio spent 2014 back with Jupiter in the Florida State league where he batted .241 in 96 games with

29 RBI and six stolen bases. Perio Jr. First experienced independent ball in 2015 when he joined the Sioux City roster. Perio hit .316 in 100 games with seven home-runs, 74 RBI and 18 stolen bases. Perio started 2016 with the Explorers playing in 35 games with a .338 average, 36 RBI's and three home-runs. He then moved on to Great Lakes in the Midland League. With the Loons, he batted .288 in 20 games before moving on to Tulsa in the Texas League. While with the Drillers, Perio hit .263 in seven games before finishing out the year with A+ Rancho Cucamongo in the California League. He batted .355 in 30 games for the Quakes adding 24 RBI's and six home-runs. Perio Jr. spent 2017 with AA San Antonio in the Texas League. He hit .281 in 112 games for the Missions while raking up 36 RBI's and four Homeruns.

#17 Dylan Tice



Dylan Tice comes to Kansas City following an All-Star season where he hit .327 for the Rockland Boulders of the CAN-AM League. Tice was tied for the team lead in batting average and would finish fifth overall in the circuit at the plate. He would add four home runs and 49 RBIs while scoring 72 runs. His 122 hits were good for fifth in the league, and he would lead the Boulders and the CAN-AM with 32 stolen bases. The Boulders traded Tice to Sugarland on February 26th. Tice was drafted by the St. Louis Cardinals in the 36th round of the 2015 MLB Draft out of West Chester University of Pennsylvania. He would spend parts of two seasons with the Cardinals organization, reaching high A Palm Beach in the Florida State League in 2016. In 40 games he hit .288 with a homer and 18 RBIs in 2016. Tice spent eight games at low A Peoria in the Midwest League, hitting a home run and driving in six runs in 35 at bats, and he spent another 20 games at short season A State College in the New York-Penn League with two long balls, 10 RBIs and a .281 batting average. Tice spent 41 games following the 2015 draft with the Cardinals Gulf Coast League club. He hit .280 with one home run and 22 RBIs in his rookie season.



2 Colin Walsh

Colin Walsh comes to Kansas City from Sugarland in the Atlantic League, where the California native hit .281 in 43 games with one home run and 15 RBIs for the Skeeters.

Walsh was originally drafted by the St. Louis Cardinals in the 13th round in the 2010 June draft. He spent four seasons in their system reaching the AA level. In 2017, Walsh saw time with three different teams. He played in 68 games in the Southern League at Jackson hitting .273 with 11 home runs and 31 RBIs. At AAA Fresno in the Pacific Coast League, Walsh played in 22 games hitting .266 with three RBIs. He finished the year with Corpus Christi in the Texas League. With the Hooks, he played in 12 games, hitting .146 with one homerun and 4 RBI.Walsh reached the major leagues in 2016 where he played 38 games for the Milwaukee Brewers, hitting .085 with two RBI. He spent the remainder of the year with AAA Nashville of the Pacific Coast League. While with the Sounds, he hit .259 in 59 games, with four home runs and 26 RBIs. Walsh

spent 2015 with Midland in the Texas League. He played in 134 games for the RockHounds with a .302 batting average, 13 home runs and 49 RBIs. In 2014, he played for three different ball clubs. He spent the most time with AAA Sacramento in the Pacific Coast League, hitting .272 in 47 games for the River Cats, with two home runs and 18 RBIs. The T-Bones are 33-18 on the season, having won seven of their last ten games. They take on the St. Paul Saints tonight at 7:05 for the second game in a four-game series.

MEET THE T-BONES PITCHERS


#15 Adam Bleday



Left-handed pitcher 23 year old **Adam Bleday** was born in Titusville, Pennsylvania. He was drafted by the Houston Astros in the 27th round of the 2017 draft. Bleday began his professional career in 2017 with the Astros rookie league team Greenville of the Appalachian League. While with the Astros he went 1-1 in nine games, with a 3.03 ERA and 35 strikeouts in 292/3 innings. He finished out the year with A- Tri-City in the New-York Penn League. While with the ValleyCats he went 1-1 in four games, with a 4.11 ERA and 15 strikeouts in 15 $\frac{1}{3}$ innings.

Bleday made the next step up starting out 2018 with A Quad Cities in the Midwest League. While with the River Bandits, he went 2-2 in 11 games, with a 1.96 ERA and 37 strikeouts in 23 innings. Bleday continued to work his way up, next pitching seven games for A+ Buies Creek in the Carolina League. While with the Astros, he pitched in seven games with a 7.27 ERA and nine strikeouts in 8 $\frac{2}{3}$ innings.

#50 Marcus Crescentini



Marcus Crescentini comes to Kansas City from A(Adv) Jupiter in the Florida State League. While with the Hammerheads, he appeared in two games working two innings of relief with a 4.50 ERA. The Florida native started 2018 with AA Jacksonville in the Southern League. With the Jumbo Shrimp, he appeared in 23 games, working 25.1 innings with a 3.91 ERA and 24 strikeouts. Crescentini began his professional career with the Los Angeles Dodgers organization in 2015. After being drafted in the 26th round, he would pitch 24 games in the Pioneer Rookie League, posting a 7.43 ERA in 26.2 innings with 42 strike outs. In 2016 he split time with 3 different organizations. Crescentini started the year playing for Great Lake in the Midwest League. With the Loons, he played in 16 games with an 0-2 record and a 7.71 ERA. After the Loons released him the Miami Marlins organization picked him up. Next he had a short four game stay with Batavia in the New York-Penn League. While with the Muckdogs, he pitched 4 innings with a 2.25 ERA. He finished out 2016 playing for A(full) Greensboro of the South Atlantic League. While with the Grasshoppers he pitched in 20 games, tossing 30.1 innings with a 2-3 record and a 1.48 ERA. He started 2017 with the Grasshoppers going 2-0 with a 1.03


ERA in 20 games. After his tenure in the South Atlantic League he moved on to A(Adv) Jupiter in the Florida State League. He pitched 16.1 innings in 13 games with a 2.20 ERA and 21 strikeouts for the Hammerheads.



#15 Joe Filomeno

#15 Joe Filomeno heads to Kansas City after being released by the Frisco RoughRiders. Filomeno went 0-1 with a 9.82 ERA in 7 innings with the AA Texas league team. He spent 2017 with the same ball club posting an 0-3 record with an 8.10 ERA in 29 games. In 2016, he played 30 games for the RoughRiders with a 2.20 ERA in 41 innings. Filomeno started 2016 with the A-Advanced High Desert Mavericks. While there he boasted a 0.57 ERA and a 1-0 record in 11 games. He played all of the 2015 season with the Hickory Crawdads of the South Atlantic League. He finished his time in Hickory with a 3-2 record while producing a 2.72 ERA in 56 ¹/₃ innings played. Filomeno was drafted by the Texas Rangers in the 2014 MLB draft. He played his rookie ball with the AZL Rangers going 2-0 in nine innings.

#36 Francisco Gracesqui



Francisco Gracesqui (Gru-zek-e) last pitched in 2015 with the New Jersey Jackals of the CAN-AM League for current T-Bones Manager Joe Calfapietra. With the Jackals, the New York City native appeared in 24 games, working 38.1 innings of relief with a 2.58 ERA with 46 strike outs. The lefty was part of a league-leading pitching staff that earned the lowest team ERA in the CAN-AM League and a part of a playoff club as well that season. Gracesqui began his professional career with the Toronto Blue Jays organization in 2012. After signing as a free agent, he would pitch in 22 games in the Gulf Coast Rookie League, posting a .288 ERA in 34.1 innings with 46 strike outs. In 2013 Gracesqui took the next step up the ladder to the rookie Appalachian League, tossing 22.1 innings with a 4-0 record and a 2.82 ERA. He would split time in 2014 with short season A Vancouver in the Northwest League and low A Lansing in the Midwest League. At Lansing he crafted a 2.11 ERA in 21.1 relief innings with 28 punch outs and a 1-2 record, and while at Vancouver, he did not allow an earned run in 14.1 innings, and he picked up a pair of wins to go 2-0. He would appear in two games for Lansing in 2015 and would not allow an earned run in two innings before he was released by Toronto.


#3 Kevin Hill



Kevin Hill comes to the T-Bones from AA Corpus Christi in the Texas League. With the Hooks, he appeared in 10 games working 18.1 innings with a 2-1 record and a 1.96 ERA. Hill began his professional career with the Houston Astros organization in 2016. After being drafted in the 25th round, he would pitch 13 games for the Tri-City ValleyCats, posting a 4.37 ERA in 35 innings with 22 strikeouts. In 2017, he split time between three different organizations. Hill started the year playing for Quad City in the Midwest League. With the River Bandits, he played 14 games with a 2-1 record and a 3.60 ERA. Hill moved on to A(adv) Buies Creek in the Carolina League where he played in 10 games pitching 34.1 innings of relief with 36 strikeouts. After his time with Buies Creek, he finished the year with AA Corpus Christi in the Southern League. The Oklahoma native played in two games for the Hooks with a 1-0 record and 0.00 ERA.Lee comes to Kansas City after spending the 2017 season with the Nationals in the Gulf Coast League. He played in three games and pitched 2.2 innings of relief. Lee began his professional career with the Washington Nationals organization in 2011. After being drafted in the 18th round, he would pitch ten games in the Gulf Coast League, posting a 4.05 ERA in 13 innings with 15 strikeouts. In 2012, the San Antonio native spent the season with A(Short) Auburn of the


New York-Penn League. He pitched 13 games for the Doubledays with a 3-1 record and a 3.77 ERA. ERA and a 2-0 record. Lee spent 2016 in Harrisburg. This time, he pitched 45 games with a 3-1 record and a 4.32 ERA in 50 innings.

#36 Nick Lee



Nick Lee spent 2013 with A(Full) Hagerstown in the South Atlantic League. While with the Suns, he pitched 19 games, posting a 3.96 ERA in 91 innings with a 6-4 record. Lee split time between three different teams in 2014. He started the year with the Nationals of the Gulf Coast League. While there he pitched 8 innings with a 6.75 ERA. He then moved on to A(adv) Potomac of the Carolina League, pitching five games with a 10.05 ERA and an 0-2 record. He finished the season with A(Full) Hagerstown pitching 8.1 innings with a 7.56 ERA and a 1-0 record. Lee split time again in 2015 starting the season with Potomac in the Carolina League. He pitched 20 games, posting a 2.57 ERA in 28 innings with 28 strikeouts. Lee ended the season with AA Harrisburg in the Eastern League. He pitched 20 games posting a 3.75.

#24 Jackson Lowery




Kansas City has added **RHP Jackson Lowery** to the roster on August 4th, while the team was on their longest road trip of the season. Lowery retired all four of his batters in his debut at Lincoln that night and would go on to have a 2-1 record with a 3.12 ERA in 17.1 relief innings. He did make one spot start for the club, while adding 25 strike outs. Lowery is from Little Rock, Arkansas and pitched in college at the University of Arkansas in the SEC. Lowery signed a free agent contract with the Toronto Blue Jays after his senior season with the Razorbacks. In 2015, he made three stops in the Blue Jays system and spent last winter with the Canberra Cavalry of the Australian Baseball League. For his career the former Razorback is 6-4 with a 4.54 ERA in 85.1 innings.

#47 Pasquale Mazzoccoli



Pasquale Mazzoccoli was the Pirates 35th round pick in 2016 out of Texas State University in San Marcos, Texas. He would join Bristol in the Appalachian League after the draft in 2016 pitching 26.2 innings with 21 strike outs. Last year Mazzoccoli began the season with five scoreless innings in the New York-Penn League at West Virginia before going 3-1 with West Virginia in the South Atlantic League in 25.2 relief innings. Combined on the season the Katy, Texas native would strike out 35 batters in 34.2 innings pitched.

#35 Cody Winiarski



Cody Winiarski returns to the T-Bones where he was named the Reliever of the Year in the American Association in 2017. Winiarski earned Post Season All-Star honors by saving 21 games in 23 opportunities with a 5-1 record, striking out 66 in 52.1 innings with a 1.89 ERA for Kansas City. His 21 saves were the second most in the single season in T-Bones club history, just missing Kris Regas mark of 22 set in 2014. Winiarski would walk just eight batters in 2017 with an 8:1 strike out to walk ratio. His 47 appearances were the second most games for a pitcher in T-Bones franchise history. Winiarski was also part of a record-setting staff for Kansas City. The T-Bones set the American Association single-season strike out mark as a staff at 897. On August 9th in Fargo, in the bottom of the ninth, Winiarski struck out the side to break the franchise mark single-season team strike out mark.

Winiarski, a former Chicago White Sox prospect, originally joined the T-Bones on January 13, 2017. The right-hander was selected in the 36th round by the Chicago White Sox in the 2011 draft out of the University of Virginia. A native of Wisconsin, he was drafted out of Union Grove High School by the Philadelphia

Phillies in the 36th round but did not sign in 2007. As a Junior at the University of Virginia, he would post a 4.68 ERA, working 75 innings, with a 5-0 record in 17 games with 14 starts. Winiarski then went 6-4 in 77 innings as a senior with a 2.92 ERA in 13 starts, appearing 19 games total. Over his four-year college career, he struck out 200 in 267 innings. With the White Sox system, Winiarski reached AA Birmingham in 2015, and over parts of five seasons he would post a 4-7 record with a 4.00 ERA in 157.2 innings with 197 strike outs. His 2015 season was cut short in June because of an arm injury, and he did not return to the White Sox until late 2016. After Tommy John surgery in July of 2015, he returned for one game in 2016 with the rookie level White Sox of the AZL.

Meet the "Man on the top step"



On November 30, 2016, **Joe Calfapietra** was named the T-Bones sixth manager in the club's history. Calfapietra (pronounced Cal-fa-pee-eh-tra), 47, brings an overall record of 905-783 into his second season in Kansas City and his 18th season as a manager, all at the independent level. Calfapietra guided Kansas City to the second best overall franchise record in the club's history (57-43) with the team finishing in a three-way tie for a post season spot for the league the wild card. The T-Bones did not advance due to a tie breaker but Calfapietra turned over the 2017 roster with only one hold over from the 2016 helping the club reached a franchise high of 84 days above .500 out of a 109 day season. Despite a 1-5 start to begin the season, his 2017 club reached .500 at 7-7 at Sioux Falls on June 2nd and stayed at or above for 93 days and 83 in a row. With the win on August 26th at Gary, Calfapietra won his 900th career game. He hit the 50-win mark August 23rd at home against Cleburne for the seventh straight season. Calfapietra spent 14 seasons as the manager of the New Jersey Jackals of the Can-Am League before taking over the dugout reigns of the T-Bones in 2017. While in New Jersey, only four of those 14 teams did not reach the postseason. The Jackals won the league

championship in 2004, at the end of Calfapietra's second season in New Jersey, and then his teams reached the league championship series in five consecutive seasons, 2011-15. In 2016, the Jackals went 62-38, before losing in the first round of the Can-Am playoffs. The T-Bones and Calfapietra's Jackals faced each other seven times in interleague play since 2012, with New Jersey winning four of those games. Calfapietra started his coaching career in 1994 in this organization, when the T-Bones were in Duluth, Minn., and were known as the Dukes. In 2002, Calfapietra was the first-ever manager of the Gary SouthShore RailCats, where he was the league manager of the year, before starting with New Jersey the following season. Calfapietra lives in Collegeville, Pa., with his wife and their two daughters, ages 17 and 11. Calfapietra is the T-Bones' sixth manager since the team moved from Duluth prior to the 2003 season and when he took over in 2017 he replaced John Massarelli, who went 139-160 in three seasons with Kansas City, including 42-58 in 2016.

Joe Calfapietra's Managerial Career

2000		Allentown	42	43	.494	No Postseason
2000		Allentown	43	47	.478	Postseason
			-			
2002		Gary	35	55	.389	No Postseason
2003		New Jersey	52	37	.584	Postseason
2004		New Jersey	54	39	.581	League Champions
2005		New Jersey	48	44	.522	No Postseason
2006		New Jersey	43	48	.473	No Postseason
2007		New Jersey	49	44	.527	Postseason
2008		New Jersey	43	51	.457	No Postseason
2009		New Jersey	55	39	.585	No Postseason
2010		New Jersey	42	50	.457	Postseason
2011		New Jersey	57	36	.613	Lost League Finals
2012		New Jersey	59	41	.590	Lost League Finals
2013		New Jersey	55	44	.556	Lost League Finals
2014		New Jersey	55	41	.573	Lost League Finals
2015		New Jersey	54	43	.557	Lost League Finals
2016		New Jersey	62	38	.620	Postseason
2017		Kansas City	57	43	.570	No Postseason lost tie breaker
Overal	l—	18 seasons	905	783	.536	

Did you know?

-T-Bones Manager Joe Calfapietra was the first manager of the Gary SouthShore RailCats in 2002, going 35-55, a feat that may seem not too monumental at first glance. Yet, when you consider the team played their entire schedule on the road due to construction delays with their home ballpark, the numbers are impressive. For his efforts, he was named Manager of the Year

Next to 1000

-St. Paul Manager George Tsamis reached 1,000 career wins back on June 12th. He joined former Fargo boss Doug Simunic, current Gary Manager Greg Tagert and first year Chicago Dogs Manager Butch Hobson in the 1,000-win club in indy ball. Who is the next up to 1000 wins? Joe Calfapietra, who currently has 946 wins in his career.

T-BONES HIGHS & LOWS

MISCELLANEOUS SEASON HIGHS AND LOWS

Number of Days in $1^{st} - 22^{nd} - 633^{rd} - 194^{th} - 115^{th} 6^{th}$ Most Games Above .500: 20 (7/25) (7/28) Most Games Below .500: 2 (5/20) Number of Days Above .500- 59 Below .500- 6 At .500: 1 Longest Winning Streak: 9 (6/18-6/29) Longest Winning Streak, Home: 7 (6/21-7/02) Longest Winning Streak, Road: 4 (5/20-5/27) Longest Losing Streak: 2 Longest Losing Streak, Home: 3 (7/12-7/14) Longest Losing Streak, Road: 2 (5/18-5/19) Longest Series Win Streak: 3 (4 x) (6/18-6/21-, 6/22-6/24,626-28, 7/02-7/11) Longest Series Win Streak, Home: 3 Longest Series Win Streak, Road: 3 (7/5 - 7/6) Longest Series Losing Streak 1 Longest Series Losing Streak, Home: 1 Longest Series Losing Streak, Road: 1 (5/18-20 @WIC) (6/29-7/02 @CLE) Largest Margin of Victory: 11 (6/3 WIC) Largest Margin of Defeat: 13 (7/03 SF) Largest Come-From-Behind Win: 5 (5/29 @SC, 5 run top 9th) Largest Come-From-Behind Loss: 6 (6/29 Monger walk off seals CLE Win) Longest Rain Delay: 1 hr 3 min L 8-6 Sioux City wins shootout Most Errors Game Team: 4 (5/18 @WIC Loss 8-2) (5/28 @SC Loss 7-6) Most Errors, One Game: 2 Walters (5/18 @WIC Loss 8-2) Edgerton (5/28@SC) Most DP Turned, Game: 3 Most DP Against, Game: 4 (7/10 @LIN)

MISCELLANEOUS OCCURRENCES

Back-to-Back Homers: Zach Walters & Cal Towey in the 2nd off Mateo of SC 6/12 **Back-to-Back Allowed:** 0 **Complete Game:** 0 CG Against: 0 Shutout Wins: 7 (6/7 @TEX 8-0) (6/12 SIO 6-0) (6/26 LIN 7-0) (7/5 @TEX 1-0) (7/21 TEX 1-0) (7/22 TEX 4-0) (7/27 CHI 4-0) Shutout losses: 1 (6/2 WIC 1-0) **Complete Game Shutout:** 0 **Complete Game Shutout against:** 0 No-Hitter: 1 (7/5 @TEX) Multi-Homer Games: Zach Walters (2) 5/25 @CHI), Mason Davis (2) 7/17 @CLE Multi-Homer Games Against: 2 (5/29 CLE, Monger, Scott) **Grand Slam:** Grand Slam Allowed: 2 5/29 (Levi Scott) 5+ RBI Games: 1 Inside the Park HR: 0

Sellouts: 5/25 @ CHI

T-BONES RECORDS

I-DONES REC	
Note	Record
Commit 0 errors	20-9
Commit 1 error	16-4
Commit 2 errors	5-7
Commit 3 errors	1-0
Commit 4+ errors	0-2
Walk 4 or more times	17-10
Allow 4 or more walks	13-9
Score in First Inning	12-8
Opponent Scores in First	6-10
Starting Right-hander	37-20
Starting Left-hander	5-2
Facing Right-handed Starter	35-15
Facing Left-handed Starter	6-6
Leading after 6 innings	26-3
Leading after 7 innings	28-3
Leading after 8 innings	29-0
Trailing after 6 innings	5-15
Trailing after 7 innings	3-14
Trailing after 8 innings	3-15
Tied after 6 innings	2-2
Tied after 7 innings	3-4
Tied after 8 innings	<u>2-5</u>
Starter leaves with lead	33-2
Starter leaves trailing	6-17
Starter leaves tied	6-4
Opp. Starter leaves leading	0-4 5-14
Opp. Starter leaves trailing	26-4
<u>Opp. Starter leaves tied</u>	20-4 5-5
T-Bones Starter more IP	 24-8
Opp. Starter more IP	24-0 11-12
Starters Same IP	5-2
Quality Start	23-4
Opponent Quality Starts	20-4 10-8
Both Quality Starts	<u>6-3</u>
No HR	<u> </u>
1 HR	18-10
2+ HR	5-2
No HR Allowed	22-5
1 HR Allowed	12-7
2+ HR Allowed	4-10
In May	8-5
In June	17-9
In July	17-8
In August	0-0
In September	0-0
On Sunday	6-3
On Monday	4-2
On Tuesday	7-3
On Wednesday	10-1
On Thursday	5-3
On Friday	6-5
<u>On Saturday</u>	4- <u>5</u>
White Sleeveless Pinstripe	0-1
White/gold jerseys	5-2
Travel Greys	2-0
Maroon BP tops	2-0 17-9
Black BP tops	15-9
Special Jerseys	0-1
<u></u>	<u>v i</u>

After Off Day

3-3

TEAM BATTING

Runs (Game): 13 (6/29 CLE) Runs (Inning): 9 (5/30 @SC)(6/8 @WIC) Hits (Game): 19 (6/18 WIN) Hits (Inning): 6 (5/30 @SC) (6/8 @WIC) Fewest Hits: 3 (7/5 @TEX G2) Fewest Runs: 0 (6/01 WIC) HR's (Game): 5 (7/17 @CLE) HR's (Inning): 2 (5/18 @WIC) (7/17 @CLE) Extra Base Hits: 5 (5/30 @SC) Batters in Inning: 14 (6/8 @WIC) Walks: 9 (6/29 @CLE) Strikeouts (Game): 14 (5/18 @WIC) (6/8 @WIC) Stolen Bases (Game): 4 (5/28 @SC) (7/20(Errors (Game): 4 (5/18 @WIC) (5/27 @SC)

RECORDS BY OPPONENT

Opponent	Overall	Home	Away
STP	1-3	1-3	
SC	4-4	2-2	2-2
CHI	3-0		3-0
GAR	2-1	2-1	
WIC	4-5	1-2	3-3
FM	1-2		1-2
SF	2-1	2-1	
LIN	8-1	5-1	3-0
TEX	6-3	2-1	4-2
WIN	3-0		3-0
CLE	7-2	3-0	4-2
Totals	41-22	18-11	23-11

TEAM PITCHING

Runs (Game): 14 (6/29 @CLE) Runs (Inning): 7 (7/14 STP) Most Hits (Inning): 6 (6/29 @ LE) Fewest Hits (besides no hitter): 3 (7/21 TEX) HR's (Game): 4 (6/29 @CLE) HR's (Inning): 2 (6/29 @CLE) Batters in an Inning: 12 (7/14 STP) Walks: 10 (6/29) @CLE)(7/14 STP) Strikeouts (9 innings): 10 (6/6 @TEX) (6/30 @ CLE) (7/15 LIN) Strikeouts (Extra Innings): SB Against: 2 (5/28 @SC) Fewest Runs (Game): 0 (6/6 @ TEX) (6/12 SIO) (6/26 LIN) (7/21 TEX) (7/22 TEX) Most Hits (Game): 14 (6/29 @ CLE)

ATTENDANCE / TIMES

Largest Home Crowd: 6,180 (6/24 CLE) Smallest Home Crowd: 2,109 (7/02 SF) Largest Road Crowd: 6,306 (5/25 @CHI) Smallest Road Crowd: 592 (5/29 @SC) Avg. Time of Game: 2:58 Longest Home Game (Innings): 12(7/26 LIN) Longest 9-inning Home Game (Time): 4:16 Long Extra Inning Game (Time): 4:21 Shortest Home Game: 2:24 **Shortest Home Game (Weather):** Longest 9-inning Road Game: 3:17 (7/7 @TEX)) Longest Extra Inning Home Game (Innings): 12 Longest Extra Inning Road Game (Innings): 14 Longest Extra Inning Home (Time): 3:32 (6/24 CLE) Longest Extra Inning Road (Time): 4:05 (6/29 @CLE) Shortest 9-inning Road Game: 2:35 **Shortest 7-inning Home Game:** Shortest 7-inning Road Game: 1:51 Rainouts: 6/7 @ TEX **Delays:** 1:03 Longest Delay: 1:03 **Suspended Games:** T-Bones Ejections: Nick Torres 5/24 GAR, Cal Towey 5/28 @SC, 6/9 @WIC, Adrian Nieto 6/16 @F&M, Walters 7/7 @TEX, Irvine 7/17 @CLE, Calfapietra 7/26 LIN

2018 SCHEDULE RESULTS

Date	Time	Opponent	Score	Winning Pitcher	Losing Pitcher	Save	Att.	Record	Streak	+/500
5/18	3:16	@WIC	8-2	Banwart (1-0)	Paula (0-1)		4,272	0-1	-1	-1
5/19	2:35	@WIC	5-2	Harman (1-0)	Adkins (0-1)		2,144	0-2	-2	-2
5/20	2:41	@WIC	3-1	Gracesqui (1-0)	Tillman (0-1)	Winiarski (1)	1,392	1-2	+1	-1
5/22	4:08	GAR	6-2	Mckenzie (1-0)	Collier (0-1)		5,029	1-3	-1	-2
5/23	3:10	GAR	5-3	Astin (1-0)	Quintana (0-1)	Winiarski (2)	2,860	2-3	+1	-1
5/24	3:48	GAR	5-3	Adkins (1-1)	Gunn (1-1)	Winiarski (3)	4,232	3-3	+2	0
5/25	2:54	@CHI	8-4	Mazzoccolli (1-0)	Downing (0-1)	5: (1)	6,217	4-3	+3	+1
5/26	3:22	@CHI	4-2	Astin (2-0)	Turnbull (1-1)	Diaz (1)	NA	5-3	+4	+2
5/27	3:22	@CHI	8-6	Collier (1-1)	Moeller (0-1)	Gracesqui (1)	2,862	6-3	+5	+3
5/28	3:46	@SC	7-6 (10)	Schuster (1-0)	Diaz (0-1)		2,225	6-4	-1	+2
5/29	2:51	@SC	7-6	Mazzoccolli (2-0)	Fallwell (1-1)	Gracesqui (2)	591	7-4	+1	+3
5/30	3:09	@SC	10-2	Paula (1-1)	Markel (0-1)		895	8-4	+2	+4
5/31	2:44	@SC	5-4	Flores (1-0)	Eusebio (0-1)		NA	8-5	-1	+3
6/1	2:51	WIC	1-0 3-1	Osburn	Collier (1-2)	Tillman (5)	3,621	8-6 8-7	-2 -3	+2 +1
6/2	3:24	WIC		Bowen (1-0)	Gracesqui (1-1)	Tillman (5)	5,329			+1 +2
6/3 6/5	2:58 2:51	WIC @TEX	13-2	Irvine (1-0) Weiqiang (1-2)	Cooper (2-1)	Hernandez (1)	3,048 1,389	9-7 9-8	+1	+2
6/6	2:34	@TEX	8-0	Astin (3-0)	Adkins (1-2) Matzek (0-2)	Buckelew (1)	1,313	10-8	+1	+1 +2
6/7	2.34	WIEA	8-0	Rain Out	WidtZek (0-2)	Buckelew (1)	1,313	10-8	⊤1	+2
6/8	2:59	@WIC	11-3	Diaz (1-1)	Campbell (0-3)		2,963	11-8	+2	+3
6/9	3:15	@WIC @WIC	11-3	Carroll (1-0)	Cooper (2-2)		3,474	12-8	+3	+4
6/10	2:50	@WIC @WIC	7-6	Tillman (1-2)	Diaz (1-2)		3,268	12-8	-1	+3
6/11	2:54	SC	8-6	Astin (3-1)	Flores (2-0)	Karch (3)	2,046	12-9	-1	+2
6/12	2:34	SC	5-0	Buckelew (1-0)	Mateo (3-2)	Katen (3)	2,812	13-10	+1	+3
6/12	3:41	SC	9-8	Collier (1-3)	Dykstra (5-0)	Karch (4)	5,541	13-10	-1	+2
6/13	3:08	SC	9-5	Carroll (2-0)	Jordon (4-1)		4,751	14-11	+1	+3
6/15	2:44	@FAR	6-4	Irvine (2-0)	Waite (1-2)	Diaz (2)	3,069	15-11	+2	+4
6/16	3:13	@FAR	5-4	Ballew (4-1)	Filomeno (1-1)	McCurry (6)	2,686	15-12	-1	+3
6/17	3:05	@FAR	8-6	Buckelew (1-1)	Soloman (3-3)	McCurry (7)	NA	15-13	-2	+2
6/18	3:01	@WIN	9-3	Collier (2-3)	Rosario (2-2)		5,044	16-13	+1	+3
6/19	2:53	@WIN	7-3	Carroll (3-0)	Carl (4-2)	Street (1)	NA	17-13	+2	+4
6/20	2:46	@WIN	6-3	Irvine (3-0)	McGovern (2-3)	Diaz (3)	3,387	18-13	+3	+5
6/22	2:51	CLE	7-3	Astin (4-1)	Mincey (0-3)		4,803	19-13	+4	+6
6/23	2:58	CLE	5-4	Buckelew (2-1)	Young (1-4)	Diaz (4)	6,180	20-13	+5	+7
6/24	3:32	CLE	6-5	Filomeno (2-1)	Blackwell (2-4)		3,851	21-13	+6	+8
6/26	2:51	LIN	7-0	Carroll (3-0)	Tamburino (4-1)		2,244	22-13	+7	+9
6/27	2:26	LIN	7-1	Irvine (4-0)	Herron (4-4)		3,005	23-13	+8	+10
6/28	2:49	LIN	6-2	Astin (5-1)	Kinman (2-1)	Diaz (5)	4,022	24-13	+9	+11
6/29	4:05	@CLE	14-13	Blackwell (4-4)	Street (0-1)		1,703	24-14	-1	+10
6/30	3:18	@CLE	7-4	Collier (3-3)	Gunn (1-1)			25-14	+1	+11
7/1	2:37	@CLE	5-2	Mortenson	Gracesqui			25-15	-1	+10
7/2	2:46	SF	3-2	Winiarski (1-0)	Nordgren (0-2)	Diaz (6)	2,109	26-15	+1	+11
7/3	2:46	SF	14-1	Esch (4-2)	Astin (5-2)		5,381	26-16	-1	+10
7/4	2:53	SF	3-2	Filomeno (3-1)	Wolfe (0-1)	Diaz (7)	6,157	27-16	+1	+11
7/5	2:15	@TEX	4-3	Crescentini (1-0)	Yanyong (0-2)	Diaz (8)	NA	28-16	+2	+12
7/5	1:51	@TEX	1-0	Gracesqui (2-2)	Jianzeng (0-3)	Winiarski (4)	1,078	29-16	+3	+13
7/6	3:10	@TEX	6-2	Adkins (2-2)	Jinghao (0-3)		4,157	30-16	+4	+14
7/7	3:17	@TEX	6-5	Yusong (2-0)	Irvine (4-1)	Contreras	2,623	30-17	-1	+13
7/9	3:11	@LIN	12-9	Astin (6-2)	Kourtis	Winiarski (5)	NA	31-17	+1	+14
7/10	2:38	@LIN	2-1	Collier (4-3)	Wooten	Filomeno (3-1)	2,588	32-17	+2	+15
7/11	3:06	@LIN	8-5	Adkins (3-2)	Robichaux (2-4)	Winiarski (6)	3,305	33-17	+3	+16
7/12	2:40	STP	9-2	Irvine $(4-2)$	Nunn (2-1)	T. (2)	4,029	33-18	-1	+15
7/13	3:35	STP	4-1	Matthys (4-3)	Mazzoccoli (2-1)	Jones (3)	3,787	33-19	-2	+14
7/14	3:18	STP	10-8	Schlosser (2-0)	Astin (6-3)	Devine	4,930	33-20	-3	+13
7/15	2:13	STP	5-1	Collier (5-3)	Foss (1-1)	Hill (1)	3,241	34-20	+1	+14
7/16	3:11	@CLE	10-4	Adkins (4-2)	Mouzakes (1-5)		1,104	35-20	+2	+15
7/17	3:44	@CLE	11-7	Crescentini (2-0)	Sanchez (1-2)		1,143	36-20	+3	+16
7/18	3:16	@CLE	8-3	Lee (1-0)	Mortenson (3-3)		999	37-20	+4	+17
7/20	3:31	TEX	11-9	Wright (2-1)	Winiarski (1-1)	Contreras (8)	6,006	37-21	-1	+16

7/21	2:43	TEX	1-0	Crescentini (3-0)	Yanyong (0-4)		4,507	38-21	+1	+17
7/22	2:24	TEX	4-0	Adkins (5-2)	Quan (0-5)		2,827	39-21	+2	+18
7/24	2:34	LIN	6-3	Bleday (1-0)	Bircher (3-5)	Winiarski (7)	2,832	40-21	+3	+19
7/25	2:54	LIN	7-4	Astin (7-3)	Tamburino (4-5)	Winiarski (8)	3,511	41-21	+4	+20
7/26	3:21	LIN	8-5	Mazzoccoli (2-2)	Bunda (3-0)	Hohensee (1)	4,378	41-22	-1	+19
7/27	2:52	CHI	4-0	Collier	Simms		4,232	42-22	+1	+20
7/28	3:11	CHI	4-3	Filomeno	Thorpe		5,408	43-22	+2	+21

2018 SEASON TRANSACTIONS LIST

5/19/18: RHP Cody Martin contract purchased by the New York Mets.

5/22/18: OF Adam Brett Walker contract purchased by the Washington Nationals. Signed RHP Barrett Astin. Activated RHP Jackson Lowery from the disabled list.

5/23/18: Signed OF Johnny Davis and placed LHP Cody Dickson on the disabled list.

6/2/18: Signed RHP Scott Carroll and placed RHP Luis Paula on the inactive list. Signed LHP Joe Filomeno and Released IF Jordan Edgerton. 6/4/18: OF Johnny Davis signed by Tecolotes Dos Laredos in the Mexican League.

6/22/18: Signed IF Mason Davis and moved RHP Cody Winiarski from the Disabled List to the Inactive List and placed INF Cal Towey on the Disabled List.

6/25/18: 2B Taylor Featherston signed

6/26/18: SS Angel Rosa traded to Cleburne Railroaders for player to be named later

6/2718: SP Scott Carroll signed to play in Mexican Baseball League

7/2/18 RHP Cody Winiarski activated from inactive list

7/3/18: LHP James Buckelew contract sold to the Chicago Cubs

7/4/18: Signed RHP Marcus Crescentini.

7/6/18: Signed LHP Nick Lee and RHP Kevin Hill.

7/7/18: LHP Carlos Diaz contract purchased by the Cincinnati Reds.

7/8/18: Traded IF Zach Walters to St. Paul for IF Noah Perio Jr

7/13/18: Signed IF Colin Walsh and RHP Ian Hardman.

7/17/18: OF Nick Torres contract sold to Texas Rangers.

7/18/18: Placed **RHP Lucas Irvine** to disabled list, move **RHP Sam Street** to Inactive List and place **LHP Cody Dickson** on irrevocable waivers.

7/19/18: Signed LHP Jayson Aquino

7/20/18: Released RHP Ian Hardman and signed LHP Adam Bleday.

7/24/18: IF Taylor Featherston contract sold to the Cincinnati Reds. Singed IF Alay Rafael Lago.

7/27/18: Traded OF Dexter Kjerstad to Winnipeg for a player to be named and signed OF Logan Moon.