

OFFICIAL GAME INFORMATION

Cleburne (28-56, 4th South) at T-Bones (52-31, 2nd South)

LHP Michael Gunn (3-6, 4.19) at RHP Jared Mortensen (4.00, 4-5)

Game 84 –Home Game 40

8/18/18 — T-Bones Stadium, Kansas City, KS 7:05 pm

Series: Game 2 of 3

On air at T-&Bones MixLR Channel

	AA	SOUTH S	TANDI	NGS								
Team	W	L	GB	Last Game								
Sioux City	61	22	-	W 6-2 @WIN								
T-Bones	52	31	9	W 6-5 CLE								
Wichita 51 33 10.5 L 5-2 CHI												
Lincoln	41	42	20	W 8-1 @TEX								
Cleburne	28	56	33.5	L 6-5 KC								
Texas	21	62	40	L 8-1 LIN								
		Sizzle	Facts									
Streak: W2		Last 5: 2	2-3	Last 10: 5-5								
Home: 25-14		Away: 2	7-17	Vs. CLE: 8-2								
South: 36-19		North: 1	6-12	Month: 8-8								
	T-BON	ES LEAC	UE LE	ADERS								

30uul. 30-19	NOIHI. 10-12	MOIIII. 6-6
	T-BONES LEAGUE LEAD	DERS
AVG	Todd Cunningham .354 / 2 nd	
	Adrian Nieto .308 / T 18th	
R	Todd Cunningham 54 / T 10th	
Н	Noah Perio Jr. 96 / T 12th	
	Todd Cunningham 91 / T 13th	
2B	Todd Cunningham 21 / 4th	
	Noah Perio Jr. 18 / T 7 th	
	Keith Curcio 17 / T 8th	
HR	Keith Curcio 10 / T 11 th	
RBI	Keith Curcio 47 / T 15 th	
SB	Mason Davis 19 / T 6th	
	Keith Curcio 18 / T 7 th	
ERA	Hunter Adkins 3.23 / 6 th	
	Tommy Collier 3.34 / 9th	
SO	Tommy Collier 112 / 1st	
	Jared Mortenson 96 / 4th	

Result/Notes

2nd consecutive walk-off in 11 inn. 6-5

2 HRs for Perio Jr, walk-off winner 9-8

Day

8/17

8/16

Opp

CLE

FM

8/13	FIVI	louble neader 3-4 and 3-0								
8/14	FM	Postponed to	8/15 because of rain							
8/12	@SC	L 11-3 - KC	with 13 hits & 13 LOB							
		By the Numb	ers							
Day7-4			Night45-27							
Series17-6-3 Sweeps7-1										
Series Open.	16-12		Series Middle18-10							
Series Finale	17-11		Rubber Match2-0							
Last At-Bat	.10-17		Walk-Off5-4							
Comeback	12-2		Extra Innings7-5							
Doubleheade	r 2-2		Score First35-8							
Allow First I	Run17-22		1-Run Game13-12							
2-Run Game	8-6		3-Run Game8-6							
4+Run Game	23-9		More hits44-9							
Fewer hits	6-19		Same hits3-3							
Scoring 0-3.	11-17	•	Scoring 4-619-11							
Scoring 7+	.21-3	•	Allow 0-332-8							
Allow 4-617-8 Allow 7+3-15										

Last Game

For the second night in a row the T-Bones were walk off winners. Alay Lago launched a lazer to center for a double to score Adrian Nieto and Keith Curcio in the 10th to come back to win it 6-5 over Cleburne.

Today

The T-Bones and Railroaders will play game two of the three game series. KC will debut RHP Jared Mortensen (4-5, 4.00) making in his first start since being acquired via trade from Cleburne against LHP Michael Gunn (3-6, 4.19) for the Railroaders.

vs. CLE

The T-Bones are 8-2 this season against Cleburne and over the last two season KC owns the series at 12-4.

Tale of the tape

Offense	KC	CLE
Runs	457 / 3 rd	367 / 10 th
HR	63 / 5 th	75 / 3 rd
BB	312 / 2 nd	294 / 6 th
SB	103 / 4 th	69 / 6 th
OBP	.366 / 3 rd	.326 / 11 th
Avg	.292 / 3 rd	.247 / 11 th
OPS	.791 / 4 th	.701 / 11 th
Pitching		
BB	291 / 5 th	327/ 3 rd
SO	649 / 3 rd	615 / 5 th
SV	26 / 3 rd	15 / 10 th
WHIP	1.34 / T 2 nd	1.56 / 8 th
ERA	3.97 / 3 rd	5.16 / 11 th
Defense		
ERR	77 / 7 th	91 / T 3 rd

Magic numbers

With Sioux City nine games ahead with 17 to play they have a magic number to clinch the south at nine. That is any combo of X's wins and losses by the T-Bones. The equation for a magic number in baseball- *number of games in a season* +1 – Wins Team A -Losses Team B

Up next

Following an off day, the T-Bones will travel to Lincoln for a three-game series beginning Tuesday night the 21^{st} at 6:45 pm followed by a day night double header on the 22^{nd} . Game one will be at 11:00 am on the 22^{nd} a nine-inning game followed by another nine-inning game at 6:45 pm.

Follow us on Social Media!











		NEXT FIVE	
8/19	CLE	RHP Jesus Sanchez (1-2, 4.20) at TBA	1:05 pm
8/20		OFF	
8/21	@LIN	TBA at TBA	6:45 pm
8/22	@LIN	Gm1 TBA at TBA	11:00 am
8/23	@LIN	Gm2 TBA at TBA	6:45 pm



Steak Bites

Roster Moves

The T-Bones signed **IF Anthony Phillips** and released **OF Logan Moon** from the roster on Friday.

August

The team is 8-8 in the month after a 2-0 start. The team average dropped from .328 in June to .276 in July and to .269 in August. The overall average has dropped from a league leading .312 on July 1st to .292 going into tonight but still second in the AA. The flip side was the home run total jumped from 15 in June to 26 in July. So far in 15 games of August the power number is at 11 for the month.

About Cleburne

Cleburne, Texas (pop. 30,000) is located just south of Fort Worth, Texas in Johnson County. The county is part of the 13 county Dallas-Fort Worth Metroplex the largest inland population in the United States and fourth largest metropolitan area in the USA. Yet, there is a small-town rural feel to the area with a horizon and look that might seem more small-town USA than metro area. The ballpark area just on the edge of the towns city limits is connected to the new Chisolm Trail Parkway that runs back into the city of Fort Worth 37 miles away and named after the famous cattle trail to Midwest from the late 1800's. Last season was Cleburne's first in the American Association. The team plays at the brand-new Depot at Cleburne Station complete with replica train engines and rail cars. The front gate has an actual full-scale replica train engine complete with tracks. The 1,750-seat park has a small museum as well that traces baseball back to the early years of state hood for Texas. The name of the team comes from the old railyard that used to sit in Cleburne from the old Santé Fe line. They have been a hit in the south suburbs of Fort Worth, Texas and with the small park and small town feel it never seems to not feel like the park is at least half full. This year they have had the services of Rafael Palermo and has helped their name recognition in the crowded north Texas sports market. They lost him to the DL Friday.

Moving on up

Wirkin Estevez is the third player to sign as a free agent with the AAA Mexican League. The T-Bones have lost 11 players during the season to affiliated ball yet still somehow are still in the hunt and reached a franchise best 23 games above .500 last week. Dylan Tice became the 38th Kansas City player and the eighth this season to have his contract purchased while with the T-Bone last week. In May, the Washington Nationals purchased the contract of outfielder Adam Brett Walker, and the New York Mets purchased the contract of right-handed pitcher Cody Martin. On July 3, the Cubs purchased the contract of left-handed T-Bones pitcher James Buckelew. On July 7, the Cincinnati Reds purchased the contract of left-handed pitcher Carlos Diaz. On July 13, the Seattle Mariners purchased the contract of left-handed pitcher Joe Filomeno, and on July 17 the Texas Rangers picked up OF/IF Nick Torres. Taylor Featherston was plucked from the roster less than two weeks ago by the Cincinnati Reds on July 24th. Add IF/OF Frank Duncan to the mix signed by the Dodgers just a week before spring trainings. On that note the club has lost the #6 Dylan Tice and #9 Nick Torres ranked batting averages in the league.

The Eleven

Just how many of the opening night T-Bones are still around? Here was the opening night lineup:

- 1. Keith Curcio CF Still with T-Bones
- 2. Dexter Kjerstad LF Traded to Winnipeg
- 3. Zach Walters 3B Traded to St. Paul
- 4. Adam Walker DH -Signed by Nationals
- 5. Nick Torres RF Signed by Texas
- 6. Cal Towey 1B -Injured inactive list
- 7. Adrian Nieto C -Still with T-Bones
- 8. Angel Rosa SS Traded to Cleburne
- 9. Dylan Tice 2B Signed by Mets

The starting pitcher that night was Luis Paula who is now inactive due to injury who replaced the original scheduled opening night starter Cody Martin who got off the bus on the way to the ballpark in Wichita to board a flight to AAA with the New York Mets. There are 10 players with the T-Bones still from opening night. The other 8 are Tucker Pennell and pitchers Lucas Irvine, Barrett Astin, Pasquale Mazzoccoli, Jackson Lowery, Cody Winiarski, Tommy Collier and Hunter Adkins.

Extra Extra

The T-Bones lead the circuit with 161 doubles leading St. Paul by two. The American Association record for doubles is 251 set by Amarillo in 2011. The T-Bones franchise record for two baggers is 212 set in back to back seasons in 2007 and 2008.

KC is third in the AA in extra base hits after leading most of the last month but the recent 8-8 record and .269 average have cut into that total, The T-Bones have 242 while Lincoln has 249 and St. Paul 246 are just ahead of KC.

52 and counting

The franchise record for wins in a season in 58 from 2010. KC would go to a 57-43 in 2017 season the second-best record in franchise history. The Team is on pace to break that mark this season. The club needs six wins over the next 16 games to tie the mark and seven to break it.

2010-58-42

2017-57-43

2012 - 51 - 49

2015 -49-51

2004, 2011, 2014 – the team won 48 games each year.

Down the Dog Days Stretch

KC has 17 games remaining, while rival Wichita, who trails KC by 1½ game in the wild card race, have 16 games left. The two teams will play each other for the final three regular season home games during the final nine game home stand. The T-Bones have 12 home games and 6 road games left while the Wingnuts have 11 home and 6 road contests. The combined winning percentage of the clubs left on each team's schedule is .522 for KC and .513 for Wichita.

\mathbf{A}_{ℓ}	AA WILD CARD STANDINGS														
Team	W	L	GB	Home	e/Away		Key Dates								
T-Bones	52	31		11	6		3 vs WIC 3 @GAR								
Wichita	51	32	1.5	10	6		3 @KC 2 vs GAR 3 vs SC								
Lincoln	41	42	11.	8	9		Every day								
			0												
Lincoln	41	42	11. 0	8	9		Every day								

On the air

Dan Vaughan returns for his second season as the "voice of the T-Bones." Vaughan spent the previous four years with the Gary SouthShore RailCats and is the Australian summer voice of the Perth Heat of the Australian Baseball League during the USA winters. The game audio can be heard on tbonesbaseball.com and on the T-Bones MixLR Channel and the MixLR app. The pregame begins at 6:40 with "The Top Step with Manager Joe Calfapietra." AmericanAssociationBaseballTV.com carries the video stream of all home games. The full pregame show can be heard online on the radio side with the news and scores around the American Association and other pregame notes. On the road the audio stream can be heard on AmericanAssociationBaseballTV.com in addition to flagship home on T-Bones MixLR Channel. For fans that want to hear the game inside the ballpark tune into 107.9 FM on your radio dial to hear all the live radio action inside T-Bones Stadium.

Alumni Report

- -Nick Torres had his hit streak go to six games after going 1 for 3 last night for AAA Round Rock for Texas. The Express dropped their game 7-4 at Memphis (Cards). Torres has at least two hits in three of the sixgames. He is 9-for-21 with a pair of runs and an RBI. His average is now at .1888.

 -Adam Brett Walker has not played since July 8th and has been on the DL for Harrisburg in the AA Eastern League for Washington. He is hitting .200 for the season.
- **-James Buckelew** was demoted to High A Myrtle Beach from the Cubs AA team Tennessee and after one appearance was placed on the DL yesterday. On the 14th he worked two scoreless innings for the Pelicans at Potomac (Washington) in the Carolina League. At AA he worked 21 innings with 0-2 record and a 4.64 ERA. He gave up 23 hits with 11 ER, 10 BB and 15 SO.
- -Carlos Diaz tossed an inning of relief on the 15th against the Lakeland (Tigers) club in the Florida State League. He walked two and struck out two and has nine strike outs in his last 4.1 innings. The lefty for the season he is 0-1 with a 3.86 ERA in 16.1 innings with 28K's.
- **-Cody Martin** got the starting nod for Las Vegas AAA for the Mets Wednesday night the 15th working 5.0 at Fresno (Houston) getting ND in a 9-6 Vegas win. He gave up three hits and four earned runs adding four strike outs and four walks in the game. He is 3-4 with a 6.95 ERA in 80.1 innings for the 51's with 70 strike outs.
- **-Dylan Tice** at short season A for the Mets has seen action in two games. He went 2-for-4 on the 8th of August against Connecticut (Detroit) and again Wednesday the 15th he went 0-3 against Vermont (Toronto). He has a walk in each game he has played and stole a base last night.
- -At AA Pensacola for the Reds **Taylor Featherston** in 20 games at AA is 23 for 83 hitting .276 with a homer and 10 RBIs. He went 1 for 3 last night on the road at AA Jacksonville (Marlins).
- -In Mexico **Johnny Davis** ended an eight-game hitting streak Thursday night (14-for-last 37) with the Tecolotes de los dos Laredo's of the AAA Mexican League going 0-for-5. In the streak he has scored nine runs drove in nine and had two home runs to go with four stolen bases. He has 15 stolen bases second in the league to former Sioux City X's speedster Tony Campana who has 19 with Aguascalientes. For the season he is hitting .311 (52 for 167) with four homers and 22 RBIs. His six triples leads the league and he is third in runs scored with 33.

HOT T-BONES

At the plate

- -Mason Davis is on a eight-game hitting streak and is 12 for his last 38 with three RBI and three runs scored.
- -Ryan Brett has reached base in 10 straight games and was 7 for 18 at Sioux City. He has multi hits in five of 10 games played.
- -Noah Perio Jr. has 12 RBI in his last 15 games and became the third T-Bones with a multi home run game after the walk off Thursday night.
- -Adrian Nieto had the first pinch hit RBI for KC this season last Saturday night. Nieto want 3 for 8 against Fargo and is 4 for 11 with hits in all four gmaes on the current home stand.
- -Alay Lago is on a five-game hitting streak after going 3 for 4 last night with two RBI. He went 4 for 11 with (2) doubles in the Fargo set and is 7 for 15 on the home stand.
- -Keith Curcio is 6 for 15 with a homer and four RBI on the home stand.

On the hill

- -Tommy Collier had 54K's in his last 50 innings and the team has won the last 11 of his starts.
- -Jackson Lowery had his 10 outings scoreless streak snapped last night. He still has allowed just one earned run in his last 10 innings.. He has added 16 strike outs in 10 innings.
- -Marcus Crescentini has 22 K's in his last 14.2 IP.
- -Cody Winiarski has struck out 11 in his last six appearances combined in a total of 6.2 innings.
- -Joe Filomeno has not allowed an ER in his last 17 appearances.

THE LAST TIME...

T-Bones scored 10 runs in a game	6/29/18	@CLE (L 14-13)
T-Bones recorded 15 hits in a game	8/2/18	@SF (15 H) (9-6 W)
T-Bones shut out their opponent	7/27/18	CHI (4-0)
T-Bones won with a walk-off	8/17/18	CLE 6-5 in 11
T-Bones swept a series	8/6-8/8	Vs TEX (3-0)
T-Bones won 5 games in a row	6/18-6/29/18	9 games
A T-Bone had 4 hits in a game	8/12/18	@SC Cunningham 4-for 5
A T-Bone had 5 hits in a game	8/1/17	@CLE Cedric Hunter (5)
A T-Bone had 5+ RBIs in a game	6/26/18	LIN Nick Torres (5)
A T-Bone hit at least 2 HRs in a game	8/17/18	FM Noah Perio Jr. (2)
A T-Bone hit a grand slam	6/27/17	@LIN Kyle Petty
A T-Bone pitcher threw a complete game	8/12/16	Jarred Messer
(9 IP)		
A T-Bone pitcher struck out at least 10	7/27/18	Tommy Collier (11)
batters		
A T-Bone pitcher threw a no-hitter	7/5/18	Combined in 7 innings (1-0
		@TEX)

On This Date...

August 18, 2008

Deuces Wild in T-Bones Win

KANSAS CITY, Kan. – The Kansas City T-Bones took their second straight game from the Gary SouthShore RailCats tonight, 4-2, at CommunityAmerica Ballpark. In front of 4,109 fans, Kansas City jumped out to a quick 2-0 lead in the first inning against Tony Cogan on a two-run home run by Greg Jacobs. Aharon Eggleston led off the frame with a hit by pitch. They were the only runs Cogan allowed over seven innings of work as the left-hander surrendered just four hits in a no-decision.

Gary was held scoreless by Chris Rhoads until the top of the fifth inning when Rhoads began the frame by hitting John McCarthy. McCarthy then stole second, advanced to third on a sacrifice bunt by Rob Marconi and scored on a sacrifice fly by Eric McNamee to pull within one, 2-1.The RailCats plated their second run of the contest off Rhoads in the eighth inning when McNamee led off the inning with a double. After a single by Jay Pecci moved him to third, Tanner Townsend tied the game at two with a sacrifice fly to right. Rhoads would not factor into the decision after leaving with two outs in the eighth. He surrendered two runs on eight hits while striking out three and walking two in the contest. Todd Moser struck out Steve Haake to finish the eighth and improve to 1-1 on the campaign.

Kansas City got a leadoff walk from Jacobs to start the bottom of the eighth against Jon Lewis. After a flyout, Jim Fasano grounded back to the mound and reached safely on a fielder's choice when the throw from Lewis pulled Pecci off the bag at second. Pecci was able to tag Jacobs for the second out of the frame. The next batter, Neb Brown (pictured), connected for a two-run home run to push the score to 4-2. Gary put the tying run at second against T-Bones closer David Trahan but couldn't capitalize as he earned his 18th save of the season.

MEET THE T-BONES STARTING PITCHER

Tonight's starter #16 RHP Jared Mortensen



Jared Mortensen returns to Kansas City where he spent the last few weeks of the 2017 season after pitching for the Texas AirHogs. KC traded for the righty on August 15th in exchange for a player to be named later to complete the June 27 trade and as part of the April 17 trade between the two clubs. This season, the right-hander has gone 4-5 with a 4.00 ERA for Cleburne. He notched 96 strike outs in 110 innings with 47 walks and allowing 100 hits while with the Railroaders. Mortensen has tossed seven quality starts of three earned runs or less going at least six innings and he has worked at least six innings in 13 of 17 starts in 2018. In two games against Kansas City he allowed seven runs in 16.2 including an eight-inning gem on July 1st at Cleburne. Mortenson held KC to two earned runs, while striking out 11 and scattering nine hits in a 5-2 win for the Railroaders. Mortensen was acquired last season by the T-Bones on August 26, 2017 from the Texas AirHogs in exchange for right-handed pitcher Calvin Drummond and a player to be named later. In two starts for the T-Bones the resident of Irving, Texas worked 12 innings giving up 18 hits and 10 earned runs with 13 strike outs and three walks and a 0-0 record. Mortensen was 8-2 for Texas in 2017 with a 2.57 ERA in 10 games. The righty out of the Louisiana State University-Shreveport, appeared in 15 games for the AirHogs working 70 innings with 64 strike outs this season. Mortensen won his last five decisions giving up eight earned runs in 34 innings pitched with a 2.12 ERA in that stretch in 2017. Mortensen hails from

Abbotsford, British Columbia and was a 2015 member of the Canadian National Team that participated in the Pan-Am Games. He began his career in 2013 with the Grand Prairie AirHogs going 4-6 with a 3.77 ERA and was signed as a non-drafted Free Agent with the Tampa Bay Rays during that season. He would spend the rest of 2013 in the Florida State League with Charlotte appearing in four games working 17.1 innings with a 1.04 ERA and a 2-0 record.

In all Mortensen spent parts of three season with the Rays organization reaching AAA Durham in 2015. In 2014, he saw time at both high A Charlotte and AA Montgomery. He would go 7-2 combined with a 4.73 ERA in 85 innings of work. The next season he would spend the bulk of his time at AA totaling 114.1 innings pitched with a 3.78 ERA in the Southern League. Mortensen would post a 7-5 record with Montgomery and finish with two games at Durham going 2-0 in a pair of starts and a 2.77 ERA.

His final season in the Rays system was in 2016 where he worked 72.1 innings at AA Montgomery with a 7-7 record and a 5.23 ERA. Mortensen has spent two winter seasons in the Dominican Republic and Venezuela in his career and began the 2017 season at AAA Fresno for Houston in the Pacific Coast League.

PITCHING	GAME LOG																	
DATE	TEAM OPP	RESULT	WL	GS	CG	SHO	sv	IP	Н	R	ER	BB	so	BF	OOBP	OSLG	OAVO	ERA
08/14/18	CLE @TEX	₩ 16-0	1 0	1	0	0	0	5.0	2	0	0	3	4 2	0	.250	.176	.117	0.00
08/08/18	CLE @WIN	₩ 12-7	0 0	1	0	0	0	6.1	9	6	6	1	4 2	9	. 333	.642	.321	8.53
08/03/18	CLE @FAR	₩ 9-6	0 0	1	0	0	0	6.0	6	4	4	2	4 2	7	.333	.416	.250	6.00
07/30/18	@CLE GAR	L 5-11	0 0	0	0	0	0	2.0	2	2	2	1	1 1	0	.300	.222	.222	9.00
07/28/18	@CLE GAR	L 4-11	0 1	1	0	0	0	7.0	8	9	9	3	6 3	2	.343	.482	. 275	11.57
07/23/18	CLE @SC-	L 1-6	0 1	1	0	0	0	4.2	8	6	4	2	3 2	4	.416	.454	.363	7.71
07/18/18	<pre>@CLE KAN</pre>	L 3-8	0 1	1	0	0	0	8.0	6	6	5	5	5 3	6	.305	.322	.193	5.63
07/13/18	@CLE CHI	₩ 7-4	1 0	1	0	0	0	6.0	6	2	2	4	10 2	8	.392	.347	.260	3.00
07/07/18	CLE @CHI	L 4-5	0 0	1	0	0	0	6.0	5	4	4	3	6 2	6	.307	.391	.217	6.00
07/01/18	@CLE KAN	₩ 5-2	1 0	1	0	0	0	8.2	9	2	2	1	11 3	5	.285	.382	.264	2.08
06/26/18	@CLE SF-	₩ 3-2	0 0	1	0	0	0	8.0	4	0	0	6	2 3	5	.314	.214	.142	0.00
06/19/18	CLE @GAR	L 1-3	0 1	1	0	0	0	5.2	7	3	3	3	5 2	7	.370	.375	.291	4.77
06/14/18	@CLE WIC	₩ 11-5	1 0	1	0	0	0	8.0	7	5	2	2	10 3	4	.264	.468	.218	2.25
06/09/18	CLE @LIN	W 4-1	0 0	1	0	0	0	6.2	3	0	0	5	3 2	7	.296	.181	.136	0.00
06/02/18	<pre>@CLE ST.</pre>	₩ 3-2	0 0	1	0	0	0	8.0	6	1	1	2	10 2	9	.275	.333	.222	1.13
05/28/18	CLE @WIC	L 0-1	0 1	1	1	0	0	8.0	4	1	1	1	7 2	9	.172	.178	.142	1.13
05/22/18	@CLE FAR	₩ 6-5	0 0	1	0	0	0	6.0	8	4	4	3	5 2	7	.407	.500	.333	6.00

PITCHING TOTALS

SEASON	TEAM	W-L	G GS C	G SHO	sv	IP	Н	R ER	BB	SO BF	OOBP	OSLG	OAVG	ERA
AA Reg Season 2018	Cleburne Railroaders	4-5	17 16	1 0	0	110.0 1	00 !	55 49	47	96475	.316	.369	.239	4.01

MORTENSEN CAREER

Year	Age	AgeDif	Tm	Lg	Lev	Aff	w	L	W-L%	ERA	RA9	G	GS	GF	CG	SHO	sv	IP	Н	R	ER	HR	ВВ	IBB	so	НВР	вк	WP	BF	WHIP	Н9	HR9	BB9	SO9	SO/W
<u>2013</u>	25	1.8	Charlotte	FLOR	A+	TBR	2	0	1.000	1.04	1.56	4	1	1	1	1	0	17.1	8	3	2	1	5	0	18	1	0	1	66	0.750	4.2	0.5	2.6	9.3	3.60
<u>2013</u>	25	-1.2	Grand Prairie	<u>AA</u>	Ind		4	6	.400	3.77	4.57	17	15	0	1	1	0	100.1	102	51	42	6	25	0	94	3	1	7	431	1.266	9.1	0.5	2.2	8.4	3.76
<u>2014</u>	26		2 Teams	2 Lgs	AA-A+	TBR	7	2	.778	4.73	5.46	19	16	0	0	0	0	85.2	83	52	45	8	40	0	72	2	0	7	373	1.436	8.7	0.8	4.2	7.6	1.80
<u>2014</u>	26	1.6	Montgomery	SOUL	AA	TBR	5	1	.833	5.73	6.55	12	9	0	0	0	0	55.0	58	40	35	5	31	0	42	2	0	5	250	1.618	9.5	0.8	5.1	6.9	1.35
<u>2014</u>	26	2.8	Charlotte	<u>FLOR</u>	A+	TBR	2	1	.667	2.93	3.52	7	7	0	0	0	0	30.2	25	12	10	3	9	0	30	0	0	2	123	1.109	7.3	0.9	2.6	8.8	3.33
<u>2015</u>	27		2 Teams	2 Lgs	AA-AAA	TBR	9	5	.643	3.68	4.03	26	19	3	0	0	0	127.1	118	57	52	14	38	1	108	2	0	7	522	1.225	8.3	1.0	2.7	7.6	2.84
<u>2015</u>	27	0.0	<u>Durham</u>	<u>IL</u>	AAA	TBR	2	0	1.000	2.77	2.77	2	2	0	0	0	0	13.0	13	4	4	2	3	0	12	0	0	0	52	1.231	9.0	1.4	2.1	8.3	4.00
<u>2015</u>	27	2.7	Montgomery	SOUL	AA	TBR	7	5	.583	3.78	4.17	24	17	3	0	0	0	114.1	105	53	48	12	35	1	96	2	0	7	470	1.224	8.3	0.9	2.8	7.6	2.74
<u>2015-16</u>	27	-1.3	Escogido	DOWL	FgW		0	2	.000	5.28	7.04	4	3	0	0	0	0	15.1	16	12	9	2	4	0	9	0	0	1	62	1.304	9.4	1.2	2.3	5.3	2.25
<u>2016</u>	28	3.8	Montgomery	SOUL	AA	TBR	7	7	.500	5.23	5.47	34	4	11	0	0	0	72.1	53	44	42	7	57	0	86	17	0	38	334	1.521	6.6	0.9	7.1	10.7	1.51
<u>2016-17</u>	28	0.3	Magallanes	<u>VEWL</u>	FgW		0	0		2.70	2.70	3	0	0	0	0	0	3.1	3	1	1	1	0	0	1	0	0	0	12	0.900	8.1	2.7	0.0	2.7	
<u>2017</u>	29		2 Teams	AA	Ind		8	1	.889	3.29	3.84	17	12	2	0	0	0	82.0	79	35	30	2	25	1	77	5	0	6	351	1.268	8.7	0.2	2.7	8.5	3.08
<u>2017</u>	29	2.4	Fresno	PCL	AAA	HOU	0	0		13.50	19.29	3	0	2	0	0	0	4.2	10	10	7	0	6	0	4	0	0	1	31	3.429	19.3	0.0	11.6	7.7	0.67
<u>2017</u>	29	2.6	<u>Texas</u>	<u>AA</u>	Ind		8	1	.889	2.57	3.21	15	10	2	0	0	0	70.0	61	25	20	1	22	1	64	3	0	5	290	1.186	7.8	0.1	2.8	8.2	2.91
<u>2017</u>	29	2.6	Kansas City	<u>AA</u>	Ind		0	0		7.50	7.50	2	2	0	0	0	0	12.0	18	10	10	1	3	0	13	2	0	1	61	1.750	13.5	0.8	2.3	9.8	4.33
<u>2018</u>	30	3.4	Cleburne	<u>AA</u>	Ind		4	5	.444	4.01	4.50	17	16	0	1	0	0	110.0	100	55	49	11	47	0	96	3	2	7	475	1.336	8.2	0.9	3.8	7.9	2.04
Minors (5	seaso	ons)			Minors		25	14	.641	4.33	4.86	86	40	17	1	1	0	307.1	272	166	148	30	146	1	288	22	0	54	1326	1.360	8.0	0.9	4.3	8.4	1.97
Foreign (2 seas	ons)			Foreign		0	2	.000	4.82	6.27	7	3	0	0	0	0	18.2	19	13	10	3	4	0	10	0	0	1	74	1.232	9.2	1.4	1.9	4.8	2.50
Other (3	seasoi	ns)			Other		16	12	.571	3.73	4.34	51	43	2	2	1	0	292.1	281	141	121	19	97	1	267	11	3	20	1257	1.293	8.7	0.6	3.0	8.2	2.75
All Level	s (6 Se	easons)					41	28	.594	4.06	4.66	144	86	19	3	2	0	618.1	572	320	279	52	247	2	565	33	3	75	2657	1.325	8.3	0.8	3.6	8.2	2.29
AAA (2 s	eason	s)			Minors		2	0	1.000	5.60	7.13	5	2	2	0	0	0	17.2	23	14	11	2	9	0	16	0	0	1	83	1.811	11.7	1.0	4.6	8.2	1.78
AA (3 sea	asons)				Minors		19	13	.594	4.66	5.10	70	30	14	0	0	0	241.2	216	137	125	24	123	1	224	21	0	50	1054	1.403	8.0	0.9	4.6	8.3	1.82
A+ (2 sea	isons)				Minors		4	1	.800	2.25	2.81	11	8	1	1	1	0	48.0	33	15	12	4	14	0	48	1	0	3	189	0.979	6.2	0.8	2.6	9.0	3.43

PITCHING / CATCHER EXTRAS

T-BONES STAFF	W-L	ERA	ER	IP
Starters	34-20	4.28	216	454.0
Relievers	18-11	3.07	88	258.0

Catchers Box					
Player	cs	SB	ATT	PCT	РВ
Nieto	18	42	60	.30%	4
Pennell	7	21	28	.25%	3
Others					
Total	25	63	88	.28%	7

MEET THE T-BONES HITTERS



10 Ryan Brett


Ryan Brett comes to Kansas City from the Chicago White Sox organization where he spent 10 games at AAA Charlotte in the International League but spent the bulk of 2018 at AA Birmingham in the Southern League. At AA Brett hit .265 in 47 games with three home runs and 15 RBIs. He spent 10 games with the AAA Knights and went 2 for 30 in limited action. Brett was drafted by the Tampa Bay Rays in the 3rd round of the MLB draft in 2010 out of Highline High School in Burien, Washington. He debuted at the rookie level Gulf Coast League, playing in 27 games and hitting .303 with nine RBIs and then making the next jump up the ladder to the Appalachian League the next season with Princeton. Brett would hit .300 in 64 games with three home runs and 24 RBIs and adding 21 stolen bases. The climb continued in 2012 where Brett played in 100 games with six home runs and driving in 35 runs with a .285 average. The following season the Washington state native would make three stops in the Rays organization, reaching AA for the first time in his career. In the AA Southern League Brett would play in 25 games for Montgomery, hitting .238 with three homers and 16 RBIs while adding another 51 games at High A Charlotte. While with the Stone Crabs, Brett would play 51 games with four long balls and 22 RBIs, hitting at a .340 clip. His combined average of .301 earned Brett a spot in the prestigious Arizona Fall League in 2013 where he would go 8 for 52 in 16 games at Salt River. Brett made the AA club out of spring training in 2014 and played in 107 games with the Biscuits, hitting eight home runs while knocking in 38 runs with a .303 average. His 27 stolen bases led the club

and was good for second in the league. He would finish 12th at the plate in the league—just behind names like Kris Bryant (#1), Corey Seager (#2) and Micah Lamb (#6). Brett would score a team-leading 64 runs in a break-out season for the Rays organization. In 2015 Brett opened the season at AAA Durham but was promoted to the Big Leagues on April 18th and would appear in three games going 2-for-3. He injured his shoulder against the Boston Red Sox and spent the rest of the season at AAA. In 84 games at Durham, he would hit .247 with five homers and 30 RBIs. He missed all of 2016 following the injury and signed a minor league deal with Tampa for 2017 where he played in a combined 20 games between AAA Durham and AA Montgomery, hitting .284. Brett signed another minor league deal with the Texas Rangers for 2018, but he was released in spring training and then inked by the White Sox where he played this year.



9 Todd Cunningham

Todd Cunningham brings some major league experience to Kansas City with 67 big league games under his belt since 2013. The Alabama native most recently spent time with the Indianapolis Indians and the Charlotte Knights playing nine games a piece in 2018 before working his way to Kansas City. In those 18 games Cunningham had 3 RBI's and hit .163. Cunningham started his career with the Atlanta Braves organization playing for the Rome Braves. In his rookie year he played in 65 games with 20 RBIs and hit .260. In 2011 Cunningham hit four homeruns while batting a .257 with 20 RBIs in 87 games for the Lynchburg Hillcats of the Carolina League. In 2012 he hit .309 in 120 games with 51 RBIs and three home runs in AA Southern League. Cunningham saw his first major league action in 2013 playing in eight games for the Atlanta Braves while batting .250. Cunningham would play 39 games for the Atlanta Braves again in 2015 before playing 20 games with the Los Angeles Angels of Anaheim in 2016. In 2017 he split time with AAA Memphis Redbirds and AAA Oklahoma City Dodgers. Cunningham had 31 RBIs, hit a .284 and had four home runs.



#7 Keith Curcio

Keith Curcio is an outfielder and 2nd baseman drafted in the 6th round out of Florida Southern College by the Atlanta Braves in the 2014 MLB June amateur draft. In 2017 Curcio played in 120 games at AA Mississippi for Atlanta, hitting .219 with 4 homeruns and 21 RBI.Curcio began his career with Rome in the South Atlantic League with the Braves organization in 2014. In 2015 Curcio began the year with Rome playing in 32 games and hitting a career high .342. Curcio finished out the year playing 101 games for the Carolina Braves hitting .241 with 4 homeruns and 38 RBI. In 2016 Curcio played 124 games for Carolina, this time hitting .271 with 3 homeruns and 54 RBI. Curcio hails from Sarasota Florida. At Florida Southern College, Curcio averaged .315 with 19 RBI in 39 games.



#4 Mason Davis

Mason Davis comes to Kansas City from Jacksonville in the Southern League, where the native of Georgia native hit .193 in 37 games for the Jumbo Shrimp. He appeared in 20 games at shortstop, nine at second base and in another five at third base. Davis also added another game at left field. Davis had a short three game stint with the Jupiter Hammerheads where he averaged .167 in 2018 before playing for Jacksonville. Davis was originally drafted by the Miami Marlins in the 19th round in the 2014 June draft out of The Citadel. He spent four seasons in their system reaching the AA level. In 2017, Davis saw time in two different leagues for Miami. He played in 31 games in the South Atlantic League at Greensboro and hit .248 with two homeruns and 15 RBIs. At A+ Jupiter in the Florida State League, Davis played in 46 games, hitting .255 with seven stolen bases and seven RBIs. Davis again split time in 2016. Battling injuries, he played in 11 games for Greensboro, hitting .246 and seeing action in another 4 games at Marlins, hitting. 375. In 2015 Davis played all 86 games for Greensboro, hitting .255 with career high six homeruns and 29 RBIs along with 19 stolen bases. In his first season with the Marlins organization, Davis split time between Batavia in the New York-Pennsylvania League, hitting .319 in 56 games and seven games at Southern Atlantic League Greensboro. He hit .259 with 3

RBIs during his stay in North Carolina. Davis was born in Conyers, Georgia and attended Reden High School before playing four seasons at The Citadel. In his senior season he batted .310 while stealing 27 bases. He left The Citadel as one of the best 2nd basemen in school history.



#1 Alay Lago


The Kansas City T-Bones signed 27-year-old **Alay Lago** for the 2018 season on July 24th. In his first game with KC he picked up a base hit and an RBI single in the T-Bones 6-3 win over Lincoln. The Cuba native began his baseball career in 2010 playing in the Cuban National Series League for the Metropolitanos. In his first year with the club, he hit .146 with seven RBIs and one homerun in 48 games. In his 2nd year with the club, he improved on his rookie year numbers posting a .158 batting average in 37 games. In 2012, Lago moved on to Industriales of the Cuban National Series League. While with the Industriales, his batting average improved to .220. He had two RBIs and eight runs in 50 games. Lago did not play in the 2013 season but joined Artemisa of the Cuban National Series League for the 2014-15 season. While with Artemisa, Lago hit .253 with 10 RBI's and two stolen bases in 35 games. He played 16 games at 2nd base, 11 games at 3rd base and seven at shortstop, with a few games in the outfield as well for the Cuban club. In 2016 he moved on to AAA Veracruz in the Mexican League where he hit .255 with eight RBIs and a homerun in 24 games. In 2017 Lago was picked up by the Atlanta Braves organization. He started with A+ Florida in the Florida State League. While with the Fire Frogs, Lago played in 113 games, batting .303, with 46 RBI, six home runs, and six stolen bases. Lago played the first 80 games of 2018 with the AA Mississippi Braves in the Southern League. With the Braves, he batted

.247 with 25 RBIs, five stolen base, and two home-runs.



#8 Tucker Pennell

The T-Bones welcome back Texan **Tucker Pennell** behind the plate this season, Pennell was inked just prior to game time on August 25th on the road in Gary, Indiana last season and would have a key double to spark the offensive attack in his first at bat in an 8-0 win over the RailCats. He finished the seasons on a hot streak including a game tying home run against St. Paul on September 4th in Kansas City. He would finish 5-for-13 in the last four game series with the Saints with three RBI and a double. Over all in 10 games Pennell went 11-for-28 with three RBI and a .393 average. Pennell spent 18 games over two seasons with the San Diego Padres organization after signing as anon-drafted free agent in 2016. A native of Georgetown, Texas he was a teammate of Jackson Lowery at the University of Arkansas.



#12 Adrian Nieto

Adrian Nieto, born in Havana, Cuba and raised in Florida, comes to the T-Bones following a 2017 season where he played 68 games between AA Pensacola and AAA Louisville in the Cincinnati Reds organization. In 41 games at AA, he hit three home runs and drove in 15 runs, hitting at a .250 clip. At AAA Louisville, Nieto played in 27 games and batted .204 with six RBIs. Nieto was selected in the fifth round of the 2008 Major League Draft out of American Heritage High School in Plantation, Florida by the Washington Nationals. He would see limited action following the draft, playing in eight games going 5-for-23 with the Gulf Coast Rookie League Nationals. In 2009 in 42 games in the GCL, Nieto hit .228 with 17 RBIs and then would make the jump to low A full season Hagerstown in the South Atlantic League in 2010. With the Suns he hit .195 with two homers and 14 RBIs. In 2011 Nieto made three stops in the Washington system, starting the season at short season Auburn in the New York-Penn League where played in 30 games, hitting .302 with four home runs and 22 RBIs. He would see action in two games that July in the high A Carolina League with Potomac, going 1-for-5 and then finishing the season at Hagerstown where he hit .255 in 27 games with three home runs and 12 RBIs. Nieto returned to the South Atlantic League in 2012 and hit .257 in 70 games with Hagerstown, including six long balls and 39 RBIs. In a short rehab stint, he played in eight GCL games during July of the 2012 season. His final season with the Nationals organization, Nieto played in a career high 110 games at high A Carolina with Potomac, hitting .285 with a career high 11 home runs and another career high 53 RBIs. He would throw out 33% of runners

behind the plate defensively during the season. Nieto added another 13 games in the Arizona Fall League to his resume in 2013, hitting .271 (13-for-48) with six RBIs. The Chicago White Sox selected Nieto in the 2013 Rule 5 draft as the third pick overall, and he would spend the entire 2014 season with the "big club," serving as the backup to Tyler Flowers. For the season, Nieto hit .236 with two home runs and seven RBIs and was the primary catcher for former T-Bones "ace" Scott Carroll. Nieto was also part of history in 2014 when the White Sox used four Cuban players in the same lineup on multiple occasions. Nieto joined Jose Abreu, Alexei Ramirez and Dayan Viciedo in the lineup— something that no other team had done in 45 years. He would return to the minors in 2015, playing in 81 games at AA Birmingham, hitting .207 for the Barons in the Southern League. Nieto would be released by Chicago after the 2015 season and ink with the Miami Marlins organization. He spent 37 games at AAA New Orleans and hit .195 with a homer and 19 RBIs in 2016. Nieto has also played parts of two seasons of winter ball, hitting in 2014-2015 and 2017-2018 with Gigantes in the Dominican Republic. The Cincinnati Reds signed Nieto to a minor league deal on January 2nd, 2017 and released him following the 2017 season. In 2013 Nieto played for the Spanish National Team in the World Baseball Classic and was a teammate of former Cleburne and Joplin Manager Gabe Suarez. Throughout his career behind the plate, Nieto has thrown out 31% of runners attempting to steal (139 CS out of 445 SBA), and he is a career .244 hitter at the plate with 40 home runs and 248 RBIs in 625 games. Nieto closed out his high school career by leading his team the state championship, batting .372 with 16 doubles, five home runs and 38 RBIs.



#11 Noah Perio Jr.

Noah Perio Jr comes to Kansas City after a strong first half of the season with St. Paul. While with the Saints, Perio Jr batted .311, with 17 RBIs and 57 hits. Perio Jr. spent his time in the infield playing 19 games at second base, 15 games at shortstop, eight games at first base, and two games at third base for the Saints where he had 115 putouts, 93 assists, and 35 double plays turned. The California native was drafted in the 39th round in the 2009 June amatuer draft by the Florida Marlins. He spent the 2009 season playing for the Marlins in the Gulf Coast league where he hit .429 in four games with five RBIs and a stolen base. He moved on to the Jamestown Jammers in 2010, where he hit .258 in 59 games with 31 RBI's and seven stolen bases. Perio Jr. spent 2011 with Greensboro of the South Atlantic League. While with the Grasshoppers he hit .295 in 119 games with 6 home-runs and 52 RBI. The De La Salle graduate moved on in 2012 to Jupiter in the Florida State League. He hit .248 in 119 games for the Hammerheads, with 22 doubles and 40 RBI's. Perio Jr. split time in 2013 with the Jupiter Hammerheads and the Jacksonville Suns. While with the Hammerheads, Perio hit .241 in 43 games with 16 RBI and 6 stolen bases. He continued to have success in AA Jacksonville where the left-handed batter hit .232 in 57 games with 14 RBI and one homerun. Perio spent 2014 back with Jupiter in the Florida State

league where he batted .241 in 96 games with 29 RBI and six stolen bases. Perio Jr. First experienced independent ball in 2015 when he joined the Sioux City roster. Perio hit .316 in 100 games with seven home-runs, 74 RBI and 18 stolen bases. Perio started 2016 with the Explorers playing in 35 games with a .338 average, 36 RBI's and three home-runs. He then moved on to Great Lakes in the Midland League. With the Loons, he batted .288 in 20 games before moving on to Tulsa in the Texas League. While with the Drillers, Perio hit .263 in seven games before finishing out the year with A+ Rancho Cucamongo in the California League. He batted .355 in 30 games for the Quakes adding 24 RBI's and six home-runs. Perio Jr. spent 2017 with AA San Antonio in the Texas League. He hit .281 in 112 games for the Missions while raking up 36 RBI's and four Homeruns.



#14 Anthony Phillips

Anthony Phillips joins KC after spending time with the St. Paul Saints this season and beginning the year with the Colorado Rockies organization. Phillips, a 28-year-old native of Bellville, South Africa played 34 games for the Saints hitting .242 with a home run and 16 RBI. In two stops with Colorado, Phillips played in 14 games at AAA Albuquerque with two home runs and nine RBIs and another six games at AA Hartford in the Eastern League going 5 for 25. In 2017 Phillips played 99 games for AA Hartford with four homers and 24 RBIs hitting .209. The 2016 season Phillips spent the entire season at AA Arkansas in the Texas League for the Los Angles Angels of Anaheim. In 114 games, he hit .259 with one home run and 37 RBIs in the Texas League. Phillips had his first stay with St. Paul in 2015 playing 91 games for the Saints hitting .269 with two home runs and 35 RBIs. Phillips spent 2014 with the Philadelphia Phillies organization splitting time with three different levels in the minor league system. He spent 57 games hitting .229 with a home run and two RBIs another 31 games at AA Reading and two games at High A Lakewood. Combined he hit .230 at all three stops with two home runs and 24 RBIs. The short stop began his baseball career

with the Seattle Mariner organization, where he spent parts of six season. He would climb the ladder from rookie level in 2007 to AAA Tacoma in the Pacific Coast League. He played a career high 124 games at High A High Desert in the California League in 2013 hitting at a .259 clip with nine long balls and 43 RBIs. Phillips was signed by former Big Leaguer turned scout Pat Kelly in 2006 at the age of 16. Kelly has served in various international baseball roles in Australia and has scouted the southern hemisphere for several organizations since his playing days were over. Phillips was spotted by Kelly during the 2006 U16 World Baseball Championships in Cuba with the South African Team.



#2 Colin Walsh

Colin Walsh comes to Kansas City from Sugarland in the Atlantic League, where the California native hit .281 in 43 games with one home run and 15 RBIs for the Skeeters.


Walsh was originally drafted by the St. Louis Cardinals in the 13th round in the 2010 June draft. He spent four seasons in their system reaching the AA level. In 2017, Walsh saw time with three different teams. He played in 68 games in the Southern League at Jackson hitting .273 with 11 home runs and 31 RBIs. At AAA Fresno in the Pacific Coast League, Walsh played in 22 games hitting .266 with three RBIs. He finished the year with Corpus Christi in the Texas League. With the Hooks, he played in 12 games, hitting .146 with one homerun and 4 RBI.Walsh reached the major leagues in 2016 where he played 38 games for the Milwaukee Brewers, hitting .085 with two RBI. He spent the remainder of the year with AAA Nashville of the Pacific Coast League. While with the Sounds, he hit .259 in 59 games, with four home runs and 26 RBIs. Walsh spent 2015 with Midland in the Texas League. He played in 134 games for the RockHounds with a .302 batting average, 13 home runs and 49 RBIs. In 2014, he played for three different ball clubs. He spent the most time with AAA Sacramento in the Pacific Coast League, hitting .272 in 47 games for the River Cats, with two home runs and 18 RBIs.

MEET THE T-BONES PITCHERS



#23 Robert Calvano

The Kansas City T-Bones signed right-handed pitcher Robert Calvano for the 2018 season on August 14th. Calvano grew up in Kansas City, Missouri before attending college in Nebraska at the University of Nebraska at Omaha. After graduating, Calvano was drafted in the 38th round of the 2016 June MLB draft by the St. Louis Cardinals. In his first season he played rookie ball for the Cardinals posting a 1-1 record with a 6.06 ERA and 14 strikeouts. In 2017 he started the year with Johnson County in the Appalachian league. While with the Cardinals, Calvano went 0-3 with a 5.23 ERA in six games. In July, he moved up to play with A(short) State College in the New York Penn League. While with the Spikes, he went 0-0 with a 6.75 ERA in 5 ½ innings. Calvano spent 2018 with two other teams before joining the T-Bones. He started the year with the Palm Beach Cardinals in the Florida State League before traveling to A(full) Peoria in the Midwest League. He had a combined record of 0-0, and averaged a 7.71 ERA in 4 ½ innings of relief.



#50 Marcus Cresentini

Marcus Crescentini comes to Kansas City from A(Adv) Jupiter in the Florida State League. While with the Hammerheads, he appeared in two games working two innings of relief with a 4.50 ERA. The Florida native started 2018 with AA Jacksonville in the Southern League. With the Jumbo Shrimp, he appeared in 23 games, working 25.1 innings with a 3.91 ERA and 24 strikeouts. Crescentini began his professional career with the Los Angeles Dodgers organization in 2015. After being drafted in the 26th round, he would pitch 24 games in the Pioneer Rookie League, posting a 7.43 ERA in 26.2 innings with 42 strike outs. In 2016 he split time with 3 different organizations. Crescentini started the year playing for Great Lake in the Midwest League. With the Loons, he played in 16 games with an 0-2 record and a 7.71 ERA. After the Loons released him the Miami Marlins organization picked him up. Next, he had a short four game stay with Batavia in the New York-Penn League. While with the Muckdogs, he pitched 4 innings with a 2.25 ERA. He finished out 2016 playing for A(full) Greensboro of the South Atlantic League. While with the Grasshoppers going 2-0 with a 1.03 ERA in 20 games, tossing 30.1 innings with a 2-3 record and a 1.48 ERA. He started 2017 with the Grasshoppers going 2-0 with a 1.03 ERA in 20 games. After his tenure in the South Atlantic League he moved on to A(Adv) Jupiter in the Florida State League. He

pitched 16.1 innings in 13 games with a 2.20 ERA and 21 strikeouts for the Hammerheads.



#15 Joe Filomeno

#15 Joe Filomeno heads to Kansas City after being released by the Frisco RoughRiders. Filomeno went 0-1 with a 9.82 ERA in 7 innings with the AA Texas league team. He spent 2017 with the same ball club posting an 0-3 record with an 8.10 ERA in 29 games. In 2016, he played 30 games for the RoughRiders with a 2.20 ERA in 41 innings. Filomeno started 2016 with the A-Advanced High Desert Mavericks. While there he boasted a 0.57 ERA and a 1-0 record in 11 games. He played all of the 2015 season with the Hickory Crawdads of the South Atlantic League. He finished his time in Hickory with a 3-2 record while producing a 2.72 ERA in 56 ½ innings played. Filomeno was drafted by the Texas Rangers in the 2014 MLB draft. He played his rookie ball with the AZL Rangers going 2-0 in nine innings.



#3 Kevin Hill

Kevin Hill comes to the T-Bones from AA Corpus Christi in the Texas League. With the Hooks, he appeared in 10 games working 18.1 innings with a 2-1 record and a 1.96 ERA. Hill began his professional career with the Houston Astros organization in 2016. After being drafted in the 25th round, he would pitch 13 games for the Tri-City ValleyCats, posting a 4.37 ERA in 35 innings with 22 strikeouts. In 2017, he split time between three different organizations. Hill started the year playing for Quad City in the Midwest League. With the River Bandits, he played 14 games with a 2-1 record and a 3.60 ERA. Hill moved on to A(adv) Buies Creek in the Carolina League where he played in 10 games pitching 34.1 innings of relief with 36 strikeouts. After his time with Buies Creek, he finished the year with AA Corpus Christi in the Southern League. The Oklahoma native played in two games for the Hooks with a 1-0 record and 0.00 ERA.Lee comes to Kansas City after spending the 2017 season with the Nationals in the Gulf Coast League. He played in three games and pitched 2.2 innings of relief. Lee began his professional career with the Washington Nationals organization in 2011. After being drafted in the 18th round, he would pitch ten games in the Gulf Coast League, posting a 4.05 ERA in 13 innings with 15 strikeouts. In 2012, the San Antonio native spent the season with A(Short) Auburn of the New York-Penn League. He pitched 13 games for the Doubledays with a 3-1 record and a 3.77 ERA. ERA and a 2-0 record. Lee spent 2016 in Harrisburg. This time, he

pitched 45 games with a 3-1 record and a 4.32 ERA in 50 innings.



#36 Nick Lee

Nick Lee spent 2013 with A(Full) Hagerstown in the South Atlantic League. While with the Suns, he pitched 19 games, posting a 3.96 ERA in 91 innings with a 6-4 record. Lee split time between three different teams in 2014. He started the year with the Nationals of the Gulf Coast League. While there he pitched 8 innings with a 6.75 ERA. He then moved on to A(adv) Potomac of the Carolina League, pitching five games with a 10.05 ERA and an 0-2 record. He finished the season with A(Full) Hagerstown pitching 8.1 innings with a 7.56 ERA and a 1-0 record. Lee split time again in 2015 starting the season with Potomac in the Carolina League. He pitched 20 games, posting a 2.57 ERA in 28 innings with 28 strikeouts. Lee ended the season with AA Harrisburg in the Eastern League. He pitched 20 games posting a 3.75.



#24 Jackson Lowery

Kansas City has added **RHP Jackson Lowery** to the roster on August 4th, while the team was on their longest road trip of the season. Lowery retired all four of his batters in his debut at Lincoln that night and would go on to have a 2-1 record with a 3.12 ERA in 17.1 relief innings. He did make one spot start for the club, while adding 25 strike outs. Lowery is from Little Rock, Arkansas and pitched in college at the University of Arkansas in the SEC. Lowery signed a free agent contract with the Toronto Blue Jays after his senior season with the Razorbacks. In 2015, he made three stops in the Blue Jays system and spent last winter with the Canberra Cavalry of the Australian Baseball League. For his career the former Razorback is 6-4 with a 4.54 ERA in 85.1 innings.



#47 Pasquale Mazzoccoli

Pasquale Mazzoccoli was the Pirates 35th round pick in 2016 out of Texas State University in San Marcos, Texas. He would join Bristol in the Appalachian League after the draft in 2016 pitching 26.2 innings with 21 strike outs. Last year Mazzoccoli began the season with five scoreless innings in the New York-Penn League at West Virginia before going 3-1 with West Virginia in the South Atlantic League in 25.2 relief innings. Combined on the season the Katy, Texas native would strike out 35 batters in 34.2 innings pitched.



#35 Cody Winiarski

Cody Winiarski returns to the T-Bones where he was named the Reliever of the Year in the American Association in 2017. Winiarski earned Post Season All-Star honors by saving 21 games in 23 opportunities with a 5-1 record, striking out 66 in 52.1 innings with a 1.89 ERA for Kansas City. His 21 saves were the second most in the single season in T-Bones club history, just missing Kris Regas mark of 22 set in 2014. Winiarski would walk just eight batters in 2017 with an 8:1 strike out to walk ratio. His 47 appearances were the second most games for a pitcher in T-Bones franchise history. Winiarski was also part of a record-setting staff for Kansas City. The T-Bones set the American Association single-season strike out mark as a staff at 897. On August 9th in Fargo, in the bottom of the ninth, Winiarski struck out the side to break the franchise mark single-season team strike out mark. Winiarski, a former Chicago White Sox prospect, originally joined the T-Bones on January 13, 2017. The right-hander was selected in the 36th round by the Chicago White Sox in the 2011 draft out of the University of Virginia. A native of Wisconsin, he was drafted out of Union Grove High School by the Philadelphia Phillies in the 36th round but did not sign in 2007. As a Junior at the University of Virginia, he would post a 4.68 ERA, working 75 innings, with a 5-0 record in 17 games with 14 starts. Winiarski

then went 6-4 in 77 innings as a senior with a 2.92 ERA in 13 starts, appearing 19 games total. Over his four-year college career, he struck out 200 in 267 innings. With the White Sox system, Winiarski reached AA Birmingham in 2015, and over parts of five seasons he would post a 4-7 record with a 4.00 ERA in 157.2 innings with 197 strike outs. His 2015 season was cut short in June because of an arm injury, and he did not return to the White Sox until late 2016. After Tommy John surgery in July of 2015, he returned for one game in 2016 with the rookie level White Sox of the AZ

Meet the "Man on the top step"



On November 30, 2016, Joe Calfapietra was named the T-Bones sixth manager in the club's history. Calfapietra (pronounced Cal-fa-pee-eh-tra), 47, brings an overall record of 905-783 into his second season in Kansas City and his 18th season as a manager, all at the independent level. Calfapietra guided Kansas City to the second best overall franchise record in the club's history (57-43) with the team finishing in a three-way tie for a post season spot for the league the wild card. The T-Bones did not advance due to a tie breaker but Calfapietra turned over the 2017 roster with only one hold over from the 2016 helping the club reached a franchise high of 84 days above .500 out of a 109 day season. Despite a 1-5 start to begin the season, his 2017 club reached .500 at 7-7 at Sioux Falls on June 2nd and stayed at or above for 93 days and 83 in a row. With the win on August 26th at Gary, Calfapietra won his 900th career game. He hit the 50-win mark August 23rd at home against Cleburne for the seventh straight season. Calfapietra spent 14 seasons as the manager of the New Jersey Jackals of the Can-Am League before taking over the dugout reigns of the T-Bones in 2017. While in New Jersey, only four of those 14 teams did not reach the postseason. The Jackals won the league championship in 2004, at the end of Calfapietra's second season in New Jersey, and then his teams reached the league championship series in five consecutive seasons, 2011-15. In 2016, the Jackals went 62-38, before losing in the first round of the Can-Am playoffs. The T-Bones and Calfapietra's Jackals faced each other seven times in interleague play since 2012, with New Jersey winning four of those games. Calfapietra started his coaching career in 1994 in this organization, when the T-Bones were in Duluth, Minn., and were known as the Dukes. In 2002, Calfapietra was the first-ever manager of the Gary SouthShore RailCats, where he was the league

manager of the year, before starting with New Jersey the following season. Calfapietra lives in Collegeville, Pa., with his wife and their two daughters, ages 17 and 11. Calfapietra is the T-Bones' sixth manager since the team moved from Duluth prior to the 2003 season and when he took over in 2017 he replaced John Massarelli, who went 139-160 in three seasons with Kansas City, including 42-58 in 2016.

Joe Calfapietra's Managerial Career

2000	_	Allentown	42	43	.494	No Postseason
2001	—	Allentown	43	47	.478	Postseason
2002	_	Gary	35	55	.389	No Postseason
2003		New Jersey	52	37	.584	Postseason
2004		New Jersey	54	39	.581	League Champions
2005		New Jersey	48	44	.522	No Postseason
2006	_	New Jersey	43	48	.473	No Postseason
2007		New Jersey	49	44	.527	Postseason
2008	_	New Jersey	43	51	.457	No Postseason
2009		New Jersey	55	39	.585	No Postseason
2010		New Jersey	42	50	.457	Postseason
2011		New Jersey	57	36	.613	Lost League Finals
2012		New Jersey	59	41	.590	Lost League Finals
2013		New Jersey	55	44	.556	Lost League Finals
2014		New Jersey	55	41	.573	Lost League Finals
2015	_	New Jersey	54	43	.557	Lost League Finals
2016		New Jersey	62	38	.620	Postseason
2017		Kansas City	57	43	.570	No Postseason lost tie breaker
Overal	l —	18 seasons	905	783	.536	

Did you know?

-T-Bones Manager Joe Calfapietra was the first manager of the Gary SouthShore RailCats in 2002, going 35-55, a feat that may seem not too monumental at first glance. Yet, when you consider the team played their entire schedule on the road due to construction delays with their home ballpark, the numbers are impressive. For his efforts, he was named Manager of the Year

Next to 1000

-St. Paul Manager George Tsamis reached 1,000 career wins back on June 12th. He joined former Fargo boss Doug Simunic, current Gary Manager Greg Tagert and first year Chicago Dogs Manager Butch Hobson in the 1,000-win club in indy ball. Who is the next up to 1000 wins? Joe Calfapietra, who currently has 957 wins in his career.

T-BONES BEHIND THE NUMBERS

MISCELLANEOUS SEASON HIGHS & LOWS

Number of Days in 1st: 2 Number of Days in 2nd: 81 Number of Days in 3rd: 19 Number of Days in 4th: 11 Number of Days in 5th: 1 Number of Days in 6th: 0

Most Games Above .500: 23 (8/3) (8/9) Most Games Below .500: 2 (5/20)

Number of Days Above .500- 75 Below .500- 6 At .500: 1

Longest Winning Streak: 9 (6/18-6/29) Longest Winning Streak, Home: 8 (6/21-7/02) Longest Winning Streak, Road: 9 (7/9-8/2)

Longest Losing Streak: 3 (STP 7/12-14) (@STP 8/3-5) (8/12-15)

Longest Losing Streak, Home: 3 (7/12-7/14)

Longest Losing Streak, Road: 5 (@STP 8/3-5, @SC8/9-10)

Longest Series Win Streak: 3 (4 x) (6/18-6/21-, 6/22-6/24,626-28, 7/02-

7/11)

Longest Series Win Streak, Home: 3

Longest Series Win Streak, Road: 3 (7/5 – 7/6)

Longest Series Losing Streak 1 Longest Series Losing Streak, Home: 1

Longest Series Losing Streak, Road: 1 (5/18-20 @WIC) (6/29-7/02

@CLE)

Largest Margin of Victory: 11 (6/3 WIC) **Largest Margin of Defeat:** 13 (7/3 SF)

Largest Come-From-Behind Win: 5 (5/29 @SC, 5-run T9)

Largest Come-From-Behind Loss: 6 (6/29 Monger walk off seals CLE

Longest Rain Delay: 1:22 called after 6.1 innings L 4-1 @ STP

Most Errors Game Team: 4 (5/18 @WIC Loss 8-2) (5/28 @SC Loss 7-

Most Errors, One Game: 2 Walters (5/18 @WIC Loss 8-2) Edgerton (5/28@SC)

Most DP Turned, Game: 4 (8/4 @ STP) Most DP Against, Game: 4 (7/10 @ LIN)

MISCELLANEOUS OCCURRENCES

Back-to-Back Homers: Zach Walters & Cal Towey in the 2nd off Mateo

of SC 6/12

Mason Davis & Todd Cunningham in the 5th off Blank at SF 8/1

Back-to-Back Allowed: 0 Complete Game: 0 CG Against: 0

Shutout Wins: 7 (6/7 @TEX 8-0) (6/12 SIO 6-0) (6/26 LIN 7-0) (7/5

@TEX 1-0) (7/21 TEX 1-0) (7/22 TEX 4-0) (7/27 CHI 4-0) Shutout losses: 1 (6/2 WIC 1-0) Complete Game Shutout: 0 Complete Game Shutout against: 0

No-Hitter: 1 (7/5 @TEX)

Multi-Homer Games: Zach Walters (2) 5/25 @CHI, Mason Davis (2)

7/17 @CLE, Noah Perio Jr. 8/16 FM (2)

Multi-Homer Games Against: 2 (5/29 CLE, Monger, Scott)

Grand Slam Allowed: 2 5/29 (Levi Scott)

5+ RBI Games: 1 **Inside-the-park HR:** 0 Sellouts: 5/25 @ CHI

T-BONES RECORDS	
Commit 0 errors	24-10
Commit 1 error	20-8
Commit 2 errors	7-9
Commit 3 errors	1-1
Commit 4+ errors	0-3
Walk 4 or more times	24-11
Allow 4 or more walks	15-13
Score in First Inning	5-9
Opponent Scores in First	9-14
Starting Right-hander	47-27
Starting Left-hander	5-4
Facing Right-handed Starter	45-25
Facing Left-handed Starter	7-6
Leading after 6 innings	32-4
Leading after 7 innings	33-3
Leading after 8 innings	34-0
Trailing after 6 innings	6-22
Trailing after 7 innings	4-20
Trailing after 8 innings	5-21
Tied after 6 innings	3-2
Tied after 7 innings	4-6
Tied after 8 innings	3-7
Starter leaves with lead	38-3
Starter leaves trailing	8-23
Starter leaves tied	5-5
Opp. Starter leaves leading	8-22
Opp. Starter leaves trailing	35-4
Opp. Starter leaves tied	8-5
T-Bones Starter more IP	32-8
Opp. Starter more IP	15-20
Starters Same IP	5-3
Quality Start	26-5
Opponent Quality Starts	12-13
Both Quality Starts	7-4
No HR	20-17
1 HR	20-12
2+ HR	10-2
No HR Allowed	27-10
1 HR Allowed	17-10
2+ HR Allowed	6-10
In May	8-5
In June	17-9
In July	19-9
In August	8-8
In September	0-0
On Sunday	6-6
On Monday	5-2
On Tuesday	8-4
On Wednesday	11-3
On Thursday	8-3
On Friday	7-7
On Saturday	7-6
White Sleeveless Pinstripe	0-1
White Jerseys	3-1
White/gold jerseys	9-2
Travel Greys	2-1
Maroon BP tops	18-11
Black BP tops	17-14
Special Jerseys	0-1
After Off Day	3-4
	

TEAM BATTING

Runs (Game): 13 (6/29 CLE)

Runs (Inning): 9 (5/30 @SC) (6/8 @WIC)

Hits (Game): 19 (6/18 WIN)

Hits (Inning): 6 (5/30 @SC) (6/8 @WIC)

Fewest Hits: 3 (7/5 @TEX G2) Fewest Runs: 0 (6/01 WIC) HR's (Game): 5 (7/17 @CLE)

HR's (Inning): 2 (5/18 @WIC) (7/17 @CLE)

Extra-base Hits: 5 (5/30 @SC) Batters in Inning: 14 (6/8 @WIC)

Walks: 9 (6/29 @CLE)

Strikeouts (Game): 14 (5/18 @WIC) (6/8 @WIC)

Stolen Bases (Game): 4 (5/28 @SC) (7/20) **Errors (Game):** 4 (5/18 @WIC) (5/27 @SC)

RECORDS BY OPPONENT

Opponent	Overall	Home	Away
STP	1-6	1-3	0-3
SC	5-7	2-2	3-5
CHI	5-1	2-1	3-0
GAR	2-1	2-1	
WIC	4-5	1-2	3-3
FM	2-4	1-2	1-2
SF	5-1	2-1	3-0
LIN	8-1	5-1	3-0
TEX	9-3	5-1	4-2
WIN	3-0		3-0
CLE	8-2	4-0	4-2
Totals	52-31	25-14	27-17

TEAM PITCHING

Runs (Game): 14 (6/29 @CLE) **Runs (Inning):** 7 (7/14 STP)

Most Hits (Inning): 6 (6/29 @CLE)

Fewest Hits (besides no hitter): 3 (7/21 TEX), 1 (8/3 @STP)

HR's (Game): 4 (6/29 @CLE) HR's (Inning): 2 (6/29 @CLE) Batters in an Inning: 12 (7/14 STP) Walks: 10 (6/29) @CLE)(7/14 STP)

Strikeouts (9 innings): 10 (6/6 @TEX) (6/30 @ CLE) (7/15 LIN)

Strikeouts (Extra Innings):

SB Against: 2 (5/28 @SC) multiple last (8/10 @SC)

Fewest Runs (Game): 0 (6/6 @ TEX) (6/12 SIO) (6/26 LIN)

(7/21 TEX) (7/22 TEX)

Most Hits (Game): 14 (6/29 @ CLE)

ATTENDANCE / TIMES

Largest Home Crowd: 6,180 (6/24 CLE) Smallest Home Crowd: 2,109 (7/02 SF) Largest Road Crowd: 8,106 (8/5 @ STP) Smallest Road Crowd: 592 (5/29 @SC)

Avg. Time of Game: 2:58

Longest Home Game (Innings): 12 (7/26 LIN) Longest 9-inning Home Game (Time): 4:16 Long Extra Inning Game (Time): 4:21

Shortest Home Game: 2:24 Shortest Home Game (Weather):

Longest 9-inning Road Game: 3:17 (7/7 @TEX))
Longest Extra Inning Home Game (Innings): 12
Longest Extra Inning Road Game (Innings): 14
Longest Extra Inning Home (Time): 3:32 (6/24 CLE)
Longest Extra Inning Road (Time): 4:05 (6/29 @ CLE)

Shortest 9-inning Road Game: 2:30 (8/11 @ SC)

Shortest 7-inning Home Game: 1:45 (2nd game in DH on 8/15 v.

FM)

Shortest 7-inning Road Game: 1:51 **Rainouts:** 6/7 @ TEX, 8/14 v. FM

Delays: 1:03 v. SC, 1:22 on 8/3 at STP, 0:35 on 8/16 v. FM

Longest Delay: 1:22 on 8/3 at STP

Suspended Games:

T-Bones Ejections: Nick Torres 5/24 GAR, Cal Towey 5/28 @SC, 6/9 @WIC, Adrian Nieto 6/16 @F&M, Walters 7/7 @TEX,

Irvine 7/17 @CLE, Calfapietra 7/26 LIN

2018 SCHEDULE RESULTS

Date	Time	Opponent	Score	Winning Pitcher	Losing Pitcher	Save	Att.	Record	Streak	+/500
5/18	3:16	@WIC	8-2	Banwart (1-0)	Paula (0-1)		4,272	0-1	-1	-1
5/19	2:35	@WIC	5-2	Harman (1-0)	Adkins (0-1)		2,144	0-2	-2	-2
5/20	2:41	@WIC	3-1	Gracesqui (1-0)	Tillman (0-1)	Winiarski (1)	1,392	1-2	+1	-1
5/22	4:08	GAR	6-2	Mckenzie (1-0)	Collier (0-1)		5,029	1-3	-1	-2
5/23	3:10	GAR	5-3	Astin (1-0)	Quintana (0-1)	Winiarski (2)	2,860	2-3	+1	-1
5/24	3:48	GAR	5-3	Adkins (1-1)	Gunn (1-1)	Winiarski (3)	4,232	3-3	+2	0
5/25	2:54	@CHI	8-4	Mazzoccolli (1-0)	Downing (0-1)		6,217	4-3	+3	+1
5/26	3:22	@CHI	4-2	Astin (2-0)	Turnbull (1-1)	Diaz (1)	NA	5-3	+4	+2
5/27	3:22	@CHI	8-6	Collier (1-1)	Moeller (0-1)	Gracesqui (1)	2,862	6-3	+5	+3
5/28	3:46	@SC	7-6 (10)	Schuster (1-0)	Diaz (0-1)		2,225	6-4	-1	+2
5/29	2:51	@SC	7-6	Mazzoccolli (2-0)	Fallwell (1-1)	Gracesqui (2)	591	7-4	+1	+3
5/30	3:09	@SC	10-2	Paula (1-1)	Markel (0-1)	1	895	8-4	+2	+4
5/31	2:44	@SC	5-4	Flores (1-0)	Eusebio (0-1)		NA	8-5	-1	+3
6/1	2:51	WIC	1-0	Osburn	Collier (1-2)		3,621	8-6	-2	+2
6/2	3:24	WIC	3-1	Bowen (1-0)	Gracesqui (1-1)	Tillman (5)	5,329	8-7	-3	+1
6/3	2:58	WIC	13-2	Irvine (1-0)	Cooper (2-1)	(0)	3,048	9-7	+1	+2
6/5	2:51	@TEX	_	Weiqiang (1-2)	Adkins (1-2)	Hernandez (1)	1,389	9-8	-1	+1
6/6	2:34	@TEX	8-0	Astin (3-0)	Matzek (0-2)	Buckelew (1)	1,313	10-8	+1	+2
6/7	2.0.	0 12.1	0 0	Rain Out		Duchele II (1)	1,010	100		
6/8	2:59	@WIC	11-3	Diaz (1-1)	Campbell (0-3)		2,963	11-8	+2	+3
6/9	3:15	@WIC	11-2	Carroll (1-0)	Cooper (2-2)		3,474	12-8	+3	+4
6/10	2:50	@WIC	7-6	Tillman (1-2)	Diaz (1-2)		3,268	12-9	-1	+3
6/11	2:54	SC	8-6	Astin (3-1)	Flores (2-0)	Karch (3)	2,046	12-10	-2	+2
6/12	2:38	SC	5-0	Buckelew (1-0)	Mateo (3-2)	Karch (3)	2,812	13-10	+1	+3
6/13	3:41	SC	9-8	Collier (1-3)	Dykstra (5-0)	Karch (4)	5,541	13-10	-1	+2
6/14	3:08	SC	9-5	Carroll (2-0)	Jordon (4-1)	Kaich (4)	4,751	14-11	+1	+3
6/15	2:44	@FAR	6-4	Irvine (2-0)	Waite (1-2)	Diaz (2)	3,069	15-11	+1 +2	+3
6/16	3:13	@FAR	5-4	Ballew (4-1)	Filomeno (1-1)	McCurry (6)	2,686	15-11	-1	+3
	3:05	@FAR	8-6	Buckelew (1-1)		· · · · · · · · · · · · · · · · · · ·	NA	15-12	-2	+3
6/17	3:01	@WIN	9-3		Soloman (3-3)	McCurry (7)	5,044	16-13		+3
6/18	2:53	@WIN	7-3	Collier (2-3)	Rosario (2-2)	Street (1)	NA	17-13	+1	+3
6/19	2:35	@WIN	6-3	Carroll (3-0)	Carl (4-2)				+2	+4
6/20	2:46	CLE	7-3	Irvine (3-0)	McGovern (2-3)	Diaz (3)	3,387 4,803	18-13 19-13	+3	+5
6/22	2:58	CLE	5-4	Astin (4-1) Buckelew (2-1)	Mincey (0-3) Young (1-4)	Diag (4)	6,180	20-13		+0 +7
6/23	3:32	CLE				Diaz (4)			+5	
6/24			6-5	Filomeno (2-1)	Blackwell (2-4)		3,851	21-13	+6	+8
6/26	2:51	LIN	7-0	Carroll (3-0)	Tamburino (4-1)		2,244	22-13	+7	+9
6/27	2:26	LIN	7-1	Irvine (4-0)	Herron (4-4)	D: (5)	3,005	23-13	+8	+10
6/28	2:49	LIN	6-2	Astin (5-1)	Kinman (2-1)	Diaz (5)	4,022	24-13	+9	+11
6/29	4:05	@CLE	14-13	Blackwell (4-4)	Street (0-1)		1,703	24-14	-1	+10
6/30	3:18	@CLE	7-4	Collier (3-3)	Gunn (1-1)			25-14	+1	+11
7/1	2:37	@CLE	5-2	Mortenson	Gracesqui	D: (c)	0.100	25-15	-1	+10
7/2	2:46	SF	3-2	Winiarski (1-0)	Nordgren (0-2)	Diaz (6)	2,109	26-15	+1	+11
7/3	2:46	SF	14-1	Esch (4-2)	Astin (5-2)	P: (=)	5,381	26-16	-1	+10
7/4	2:53	SF	3-2	Filomeno (3-1)	Wolfe (0-1)	Diaz (7)	6,157	27-16	+1	+11
7/5	2:15	@TEX	4-3	Crescentini (1-0)	Yanyong (0-2)	Diaz (8)	NA 1.070	28-16	+2	+12
7/5	1:51	@TEX	1-0	Gracesqui (2-2)	Jianzeng (0-3)	Winiarski (4)	1,078	29-16	+3	+13
7/6	3:10	@TEX	6-2	Adkins (2-2)	Jinghao (0-3)		4,157	30-16	+4	+14
7/7	3:17	@TEX	6-5	Yusong (2-0)	Irvine (4-1)	Contreras	2,623	30-17	-1	+13
7/9	3:11	@LIN	12-9	Astin (6-2)	Kourtis	Winiarski (5)	NA 2.500	31-17	+1	+14
7/10	2:38	@LIN	2-1	Collier (4-3)	Wooten	Filomeno (3-1)	2,588	32-17	+2	+15
7/11	3:06	@LIN	8-5	Adkins (3-2)	Robichaux (2-4)	Winiarski (6)	3,305	33-17	+3	+16
7/12	2:40	STP	9-2	Irvine (4-2)	Nunn (2-1)		4,029	33-18	-1	+15
7/13	3:35	STP	4-1	Matthys (4-3)	Mazzoccoli (2-1)	Jones (3)	3,787	33-19	-2	+14
7/14	3:18	STP	10-8	Schlosser (2-0)	Astin (6-3)	Devine	4,930	33-20	-3	+13
7/15	2:13	STP	5-1	Collier (5-3)	Foss (1-1)	Hill (1)	3,241	34-20	+1	+14
7/16	3:11	@CLE	10-4	Adkins (4-2)	Mouzakes (1-5)		1,104	35-20	+2	+15
7/17	3:44	@CLE	11-7	Crescentini (2-0)	Sanchez (1-2)		1,143	36-20	+3	+16
7/18	3:16	@CLE	8-3	Lee (1-0)	Mortenson (3-3)	1	999	37-20	+4	+17

7/20	3:31	TEX	11-9	Wright (2-1)	Winiarski (1-1)	Contreras (8)	6,006	37-21	-1	+16
7/21	2:43	TEX	1-0	Crescentini (3-0)		Control (6)	4,507	38-21	+1	+17
					Yanyong (0-4)					
7/22	2:24	TEX	4-0	Adkins (5-2)	Quan (0-5)	117 1. (7)	2,827	39-21	+2	+18
7/24	2:34	LIN	6-3	Bleday (1-0)	Bircher (3-5)	Winiarski (7)	2,832	40-21	+3	+19
7/25	2:54	LIN	7-4	Astin (7-3)	Tamburino (4-5)	Winiarski (8)	3,511	41-21	+4	+20
7/26	3:21	LIN	8-5	Mazzoccoli (2-2)	Bunda (3-0)	Hohensee (1)	4,378	41-22	-1	+19
7/27	2:52	CHI	4-0	Collier (6-3)	Simms		4,232	42-22	+1	+20
7/28	3:11	CHI	4-3	Filomeno (4-1)	Thorpe (2-4)		5,408	43-22	+2	+21
7/29	2:28	CHI	3-2	Goosen-Brown(5-5)	Hill (1-1)	Grover (5)	3,168	43-23	-1	+20
7/31	3:05	@SF	8-4	Irvine (5-2)	Nordgren (0-4)		2,010	44-23	+1	+21
8/1	3:24	@SF	12-5	Collier (7-3)	Thompson (4-7)		1,987	45-23	+2	+22
8/2	2:53	@SF	9-6	Astin (8-3)	Straka (1-4)		2,037	46-23	+3	+23
8/3	1:48	@STP	4-1	Solter (3-4)	Adkins (5-3)	Frosch (1)		46-24	-1	+22
8/4	3:15	@STP	10-2	Medina (6-4)	Aquino (0-1)		7,854	46-25	-2	+21
8/5	2:55	@STP	9-3	Nunn (4-2)	Irvinw (5-3)		8,106	46-26	-3	+20
8/6	2:34	TEX	4-2	Collier (8-3)	Tao (0-1)	Winiarski	2,399	47-26	+1	+21
8/7	2:41	TEX	6-4	Lowery (1-0)	White (0-1)	Winiarski	2,464	48-26	+2	+22
8/8	2:47	TEX	4-2	Adkins (6-3)	Haonan (0-1)		2,648	49-26	+3	+23
8/9	3:13	@SC	7-5	Dykstra (8-2)	Bleday (1-1)	Karch (19)	914	49-27	-1	+22
8/10	3:13	@SC	3-2	Markel (1-1)	Lee (1-1)		1,313	49-28	-2	+21
8/11	2:30	@SC	2-1	Collier (9-3)	Karch (2-2)	Winiarski (9)	1,905	50-28	+1	+22
8/12	3:19	@SC	11-3	Mateo (10-4)	Irvine (5-4)		1,060	50-29	-1	+21
8/15	3:21	FM	5-4	Waite (4-3)	Lee (1-2)		2,393	50-30	-2	+20
8/15	1:45	FM	3-0	Solomon (9-6)	Adkins (6-4)		2,393	50-31	-3	+19
8/16	4:09	FM	9-8	Winiarski (2-1)	Gregory (3-3)		3,416	51-31	+1	+20
8/17	3:46	CLE	6-5	Mazzoccoli (3-2)	Gomez (0-7)		4,012	52-31	+2	+21

2018 SEASON TRANSACTIONS LIST

5/19/18: RHP Cody Martin contract purchased by the New York Mets.

5/22/18: OF Adam Brett Walker contract purchased by the Washington Nationals. Signed RHP Barrett Astin. Activated RHP Jackson Lowery from the disabled list

5/23/18: Signed OF Johnny Davis and placed LHP Cody Dickson on the disabled list.

6/1/18: Placed RHP Cody Winiarski on the Disabled List retroactive to May 25; signed LHP James Buckelew and OF Todd Cunningham.

6/2/18: Signed RHP Scott Carroll and placed RHP Luis Paula on the inactive list; signed LHP Joe Filomeno and released IF Jordan Edgerton.

6/4/18: OF Johnny Davis signed by Tecolotes Dos Laredos in the Mexican League.

6/22/18: Signed IF Mason Davis; placed RHP Cody Winiarski on the inactive list and Cal Towey on the disabled list.

6/27/18: SP Scott Carroll signs to play in Mexican baseball league with the Tijuana Toros

7/2/18: RHP Cody Winiarski activated off of the inactive list

7/4/18: RHP Sam Street placed on the disabled list.

7/5/18: Signed LHP Nick Lee and RHP Kevin Hill.

7/7/18: LHP Carlos Diaz contract purchased by Cincinnati Reds.

7/13/18: Signed IF Colin Walsh and RHP Ian Hardman.

7/17/18: IF/OF Nick Torres Contract sold to the Texas Rangers.

7/18/18: Place RHP Lucas Irvine to disabled list, move RHP Sam Street to Inactive List and place LHP Cody Dickson on irrevocable waivers.

7/19/18: Signed LHP Jayson Aquino.

7/20/18: Signed LHP Adam Bleday, RHP Ian Hardman released on irrevocable waivers

7/24/18: IF Taylor Featherston contract purchased by the Cincinnati Reds; Signed IF Alay Rafael Lago

7/26/18: RHP Lucas Irvine activated off disabled list, RHP Barrett Astin moved to disabled list

7/27/18: OF Dexter Kjerstad traded to Winnipeg Goldeyes for a player to be named later; signed OF Logan Moon

8/4/18: IF Dylan Tice contract purchased by New York Mets

8/6/18: Signed IF Ryan Brett

8/8/18: LHP Nick Lee activated off DL, LHP Jayson Aquino released

8/9/18: Place RHP Barrett Astin on the disabled list, Sign RHP Wirkin Estevez.

8/12/18: RHP Wirkin Estevez signs with Pericos de Puebla in AAA Mexican League.

8/13/18: Traded **LHP Francisco Gracesqui** to Fargo-Moohead for a player to be named later.

8/14/18: Signed RHP Robert Calvano.

8/15/18: Activated **RHP Barrett Astin** off the disabled list, traded **RHP Lucas Irvine** to Sugarland for a player to be named later and acquired **RHP Jared Mortensen** from Cleburne to complete earlier deals.